

# GENDER & TRANSPORT

The figures are based on a vehicle traffic data carried out at the main entrance of the University of Bath.

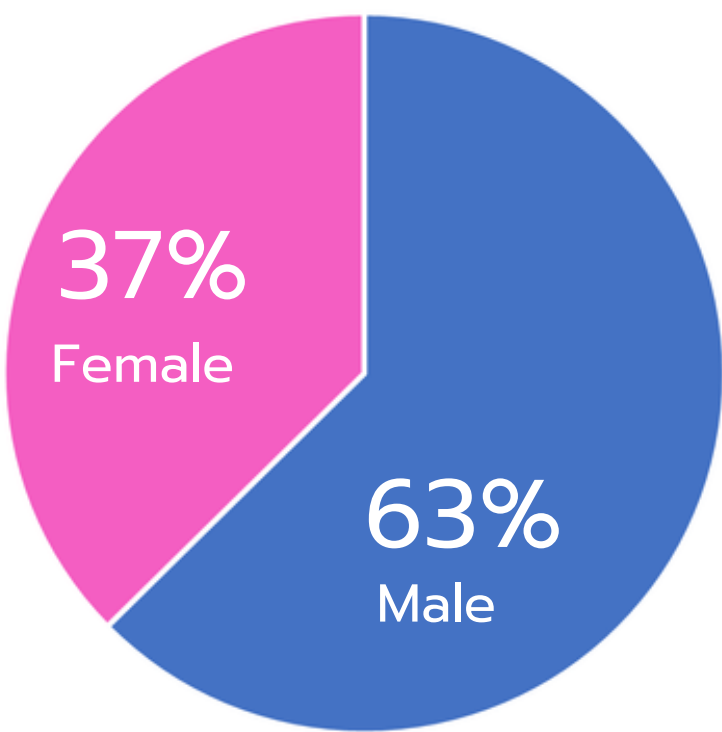


71%

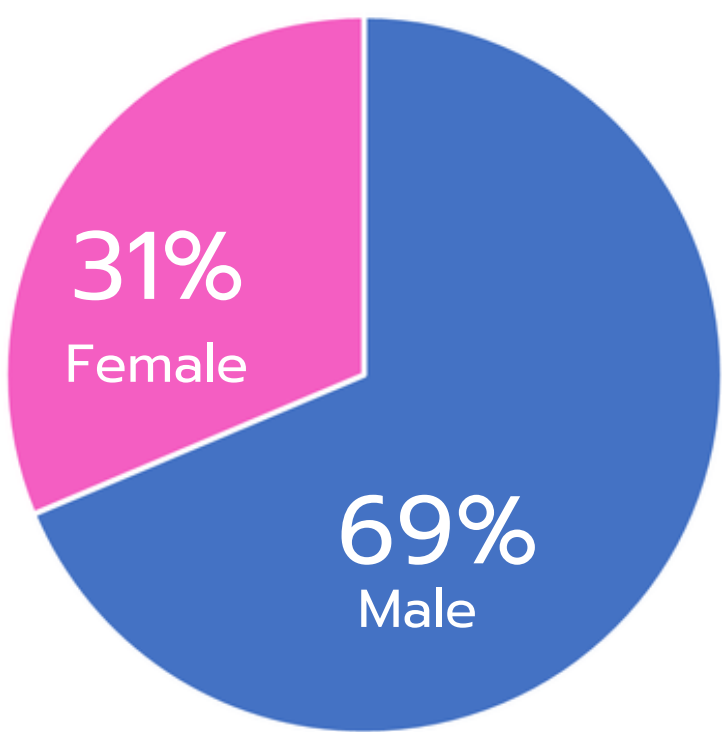
## Commute Trend in University of Bath

Private vehicles account for the majority of transport mode for commuting in the University.

2020



2022





**Men** account for the majority of drivers in both 2020 and 2022

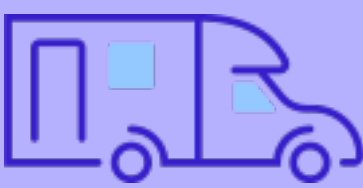
### Private



4 out of 10 drivers are FEMALE

28%   42%

### Freight





1 out of 10 drivers are FEMALE

1%   11%

### Public




1 out of 10 drivers are FEMALE

2%   16%

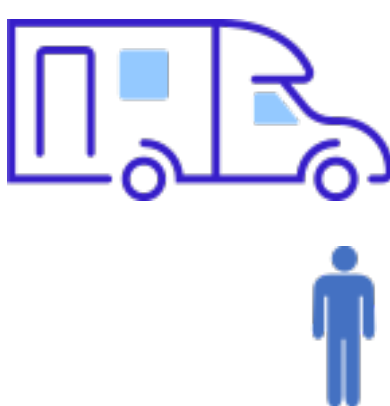
## Gender Distribution Trend in the Transport industry

The transport industry is a male dominated industry where very few women in proportion to men are public and freight transport drivers.



93%

of UK Bus Drivers out of a total 129,000 drivers are men



99%

of UK drivers registered in the Freight Transport Association are men