

Avion

First Service Provider


USA

First Country

\$2.55M

Sum of All Time Earnings

Earnings vs Max



4/6/2001



12/22/2023



Country	Sum of All Time Earnings	Sum of Hourly Rate	Sum of Transactions per Employer	Sum of Transactions	Year
USA	\$10,954,000	\$598	55	16380	2023
USA	\$10,014,000	\$387	88	4179	2023
Israel	\$3,300,000	\$44	31	4506	2023
USA	\$3,250,000	\$244	49	634	2023
USA	\$3,063,000	\$420	22	33	2023
USA	\$3,039,000	\$369	13	43	2023
USA	\$2,960,000	\$158	12	33	2023
USA	\$2,547,000	\$314	12	3424	2023
USA	\$2,533,000	\$210	10	22	2023
USA	\$2,523,000	\$290	11	36	2023
USA	\$2,464,000	\$338	12	165	2023
India	\$2,359,000	\$82	34	2669	2023
USA	\$2,280,000	\$527	19	46	2023
USA	\$2,280,000	\$468	22	131	2023
USA	\$2,276,000	\$297	25	84	2023
USA	\$2,097,000	\$394	11	18	2023
USA	\$2,071,000	\$277	12	21	2023
USA	\$2,060,000	\$383	13	37	2023
USA	\$2,018,000	\$407	13	17	2023
USA	\$1,951,000	\$583	38	77	2023
USA	\$1,899,000	\$130	20	506	2023

3424

Sum of Transactions

\$52

Average of Hourly Rate

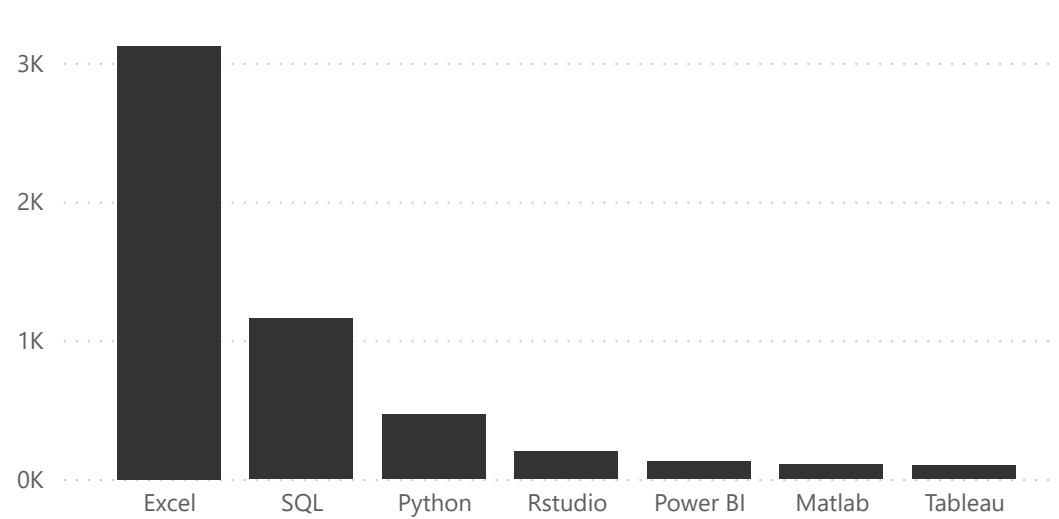
12

Sum of Transactions per Employer

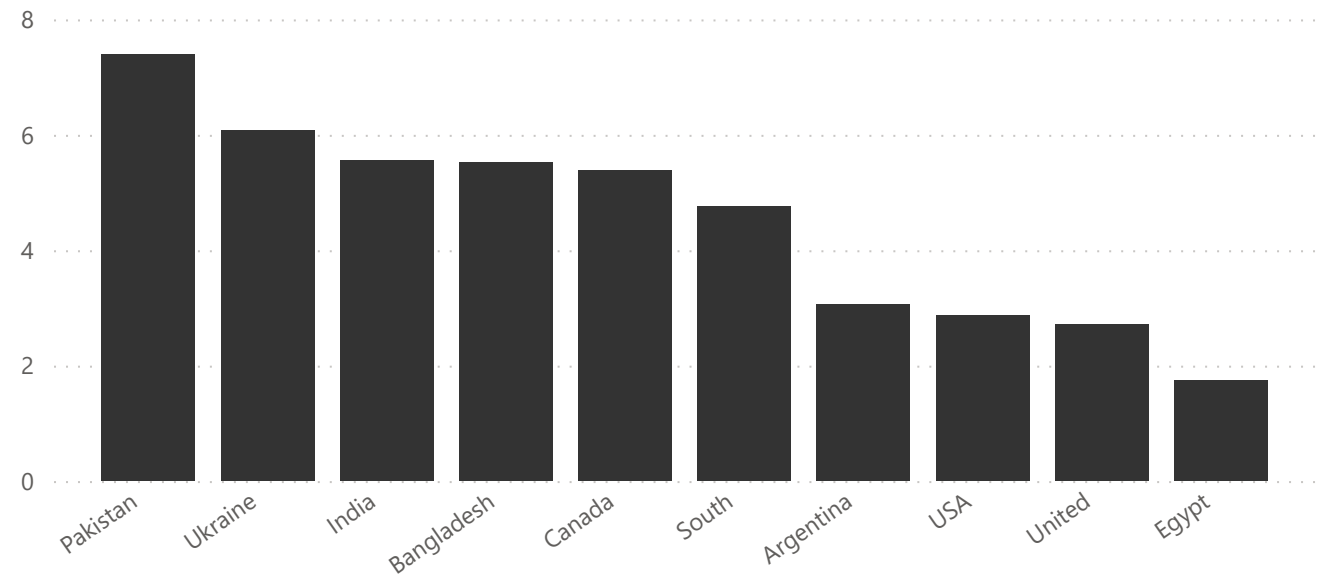




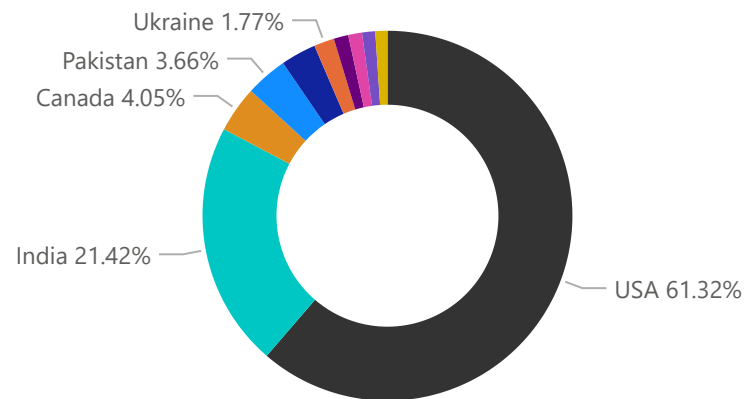
Skills by Frequency



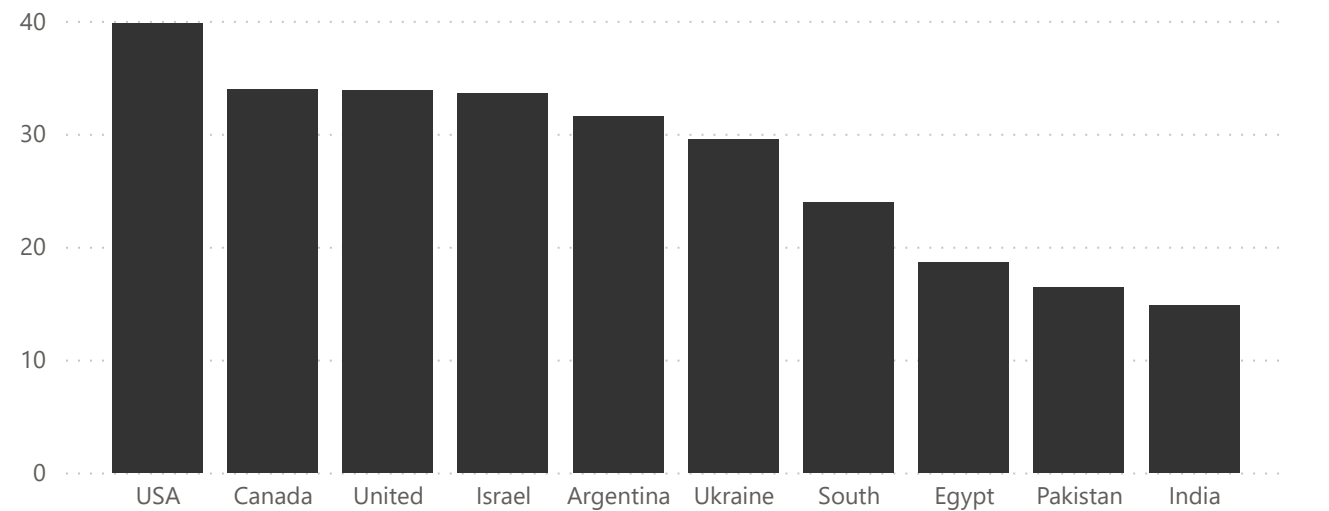
Average Transactions per Employer



Earnings by Country



Average hourly rate by Country



Select all

Argentina

Egypt

India

Pakistan

Romania

Serbia

South

Ukraine

United

