

PA 307.4.1 - Practice Assignment - Design Online Resume using HTML and CSS


Assignment Objective


In this assignment, you will build your online resume with HTML and CSS.

Requirements

The idea is to develop a responsive web resume that you can show to any employer that you want to work for. The screenshot below will give you an idea of how an online resume should look.

Desktop Version:





SARAH JEFFERSON

Designer

Name: Jefferson Sarah

Date of birth: June 6, 1970

Address: San Francisco, CA 94102, US

Phone: +1-541-754-3010

Email: wpspacetemplates@gmail.com

Website: <http://theforest.net/user/themex>

Lorem ipsum dolor sit amet, consectetur adipisicing elit, sed do eiusmod tempor incididunt ut labore et dolore magna aliqua. Ut enim ad minim veniam, quis nostrud exercitation ullamco laboris nisi ut aliquip ex ea commodo consequat. Duis aute irure dolor in reprehenderit in voluptate velit esse cillum dolore eu fugiat nulla pariatur.

EMPLOYMENT

▶ **There are many variations of passages**
2003 - 2007

Director Of Department

Excepteur sint occaecat cupidatat non proident, sunt in culpa qui officia deserunt mollit anim id est laborum. Lorem ipsum dolor sit amet, consectetur adipisicing elit, sed do eiusmod tempor incididunt ut labore et dolore magna aliqua.

▶ **Cooper Union** 2001 - present

Programmer

Excepteur sint occaecat cupidatat non proident, sunt in culpa qui officia deserunt mollit anim id est laborum. Lorem ipsum dolor sit amet, consectetur adipisicing elit, sed do eiusmod tempor incididunt ut labore et dolore magna aliqua.

EDUCATION

▶ **Lorem Contrary to popular belief**
1999 - 2001

Web Design

Lorem ipsum dolor sit amet, consectetur adipisicing elit, sed do eiusmod tempor incididunt ut labore et dolore magna aliqua. Ut enim ad minim veniam, quis nostrud exercitation ullamco laboris nisi ut aliquip ex ea commodo consequat.

▶ **Lorem Ipsum is simply dummy text**
1996 - 2000

Graphic Design

Ut enim ad minim veniam, quis nostrud exercitation ullamco laboris nisi ut aliquip ex ea commodo consequat. Duis aute irure dolor in reprehenderit in voluptate velit esse cillum dolore eu fugiat nulla pariatur.

PROGRAMMING SKILLS

Wordpress 90%

PHP 80%

HTML 93%

CSS 80%

MySQL 70%

GRAPHIC SKILLS

- Adobe Photoshop
- Adobe Illustrator
- Adobe Indesign
- Corel Draw
- 3D Max


LANGUAGE SKILLS

English ●●●●○

French ●●●○●

Spain ●●●●○

Mobile Version:



SARAH JEFFERSON
 Designer

Name: sarah-jefferson

Date of Birth: June 6, 1970

Address: San Francisco, CA 94102, US

Phone: +1 541 754 3030

Email: sarahjefferson@gmail.com

Website: http://sarahjefferson.com

Lorem ipsum dolor sit amet, consectetur adipiscing elit, sed do eiusmod tempor incididunt ut labore et dolore magna aliqua. Ut enim ad minim veniam, quis nostrud exercitation ullamco laboris nisi ut aliquip ex ea commodo consequat. Duis aute irure dolor in reprehenderit in voluptate velit esse cillum dolore eu fugiat nulla pariatur.

PROGRAMMING SKILLS

Wordpress 90%

PHP 80%

HTML 70%

CS 60%

MySQL 50%

GRAPHIC SKILLS

Adobe Photoshop
 Adobe Illustrator
 Adobe InDesign
 Corel Draw
 3D Max

LANGUAGE SKILLS

English
 French
 Spain

EMPLOYMENT

There are many variations of passages 2003 - 2007
 Director Of Department
 Excepteur sint occaecat cupidatat non proident, sunt in culpa qui officia deserunt mollit anim id est laborum. Lorem ipsum dolor sit amet, consectetur adipiscing elit, sed do eiusmod tempor incididunt ut labore et dolore magna aliqua.

Cooper Union 2001 - present
 Programmer
 Excepteur sint occaecat cupidatat non proident, sunt in culpa qui officia deserunt mollit anim id est laborum. Lorem ipsum dolor sit amet, consectetur adipiscing elit, sed do eiusmod tempor incididunt ut labore et dolore magna aliqua.

EDUCATION

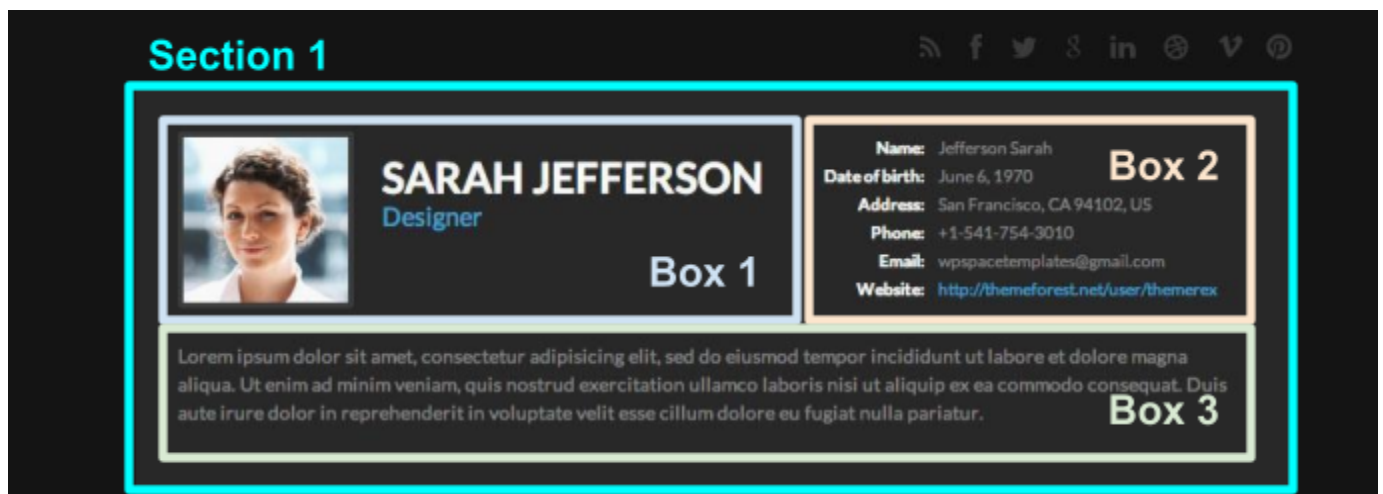
Lorem Contrary to popular belief 1999 - 2001
 Web Design
 Lorem ipsum dolor sit amet, consectetur adipiscing elit, sed do eiusmod tempor incididunt ut labore et dolore magna aliqua. Ut enim ad minim veniam, quis nostrud exercitation ullamco laboris nisi ut aliquip ex ea commodo consequat.

Lorem Ipsum is simply dummy text 1996 - 2000
 Graphic Design
 Ut enim ad minim veniam, quis nostrud exercitation ullamco laboris nisi ut aliquip ex ea commodo consequat. Duis aute irure dolor in reprehenderit in voluptate velit esse cillum dolore eu fugiat nulla pariatur.

Suggested Steps:

1. This may seem overwhelming, but do not worry; we will accomplish it in single steps. For this first step, you just need to lay out the structure of the first section of the resume, which includes an image, your full name, your title, some general information, and a biography. You can always go back and restructure the html.


For now, let's think of one possible structure for this section. Of course, you are welcome to follow your own creative structure:



- a. Think of the entire resume inside a big container. Let's name the container "**main_container**."
 - b. Inside **main_container**, we can have a section where we can put all of the information required for this step. Let's name it "**section1**."
 - c. Now inside **section1**, the simplest way to see it is by visualizing three boxes:
 - Box 1) image, full name, and title;
 - Box 2) general information, and
 - Box 3) biography.
 - d. Go ahead and start implementing these boxes, and include the relevant information within them. After that, play around with the CSS. Although we have not learned about the "display" property of CSS, it is pretty easy to understand, and we encourage you to research it.
2. Now that you see more of CSS such as class, id, selector precedence, display, and position, it is time to move forward. Before we move forward, perform a search on the **<aside>** tag and the **<hr />** tag.

3. Now, almost the same thing applies here from Step 1. Think about the section that has “EMPLOYMENT” and “EDUCATION” in one container, and the section with “PROGRAMMING SKILLS,” “GRAPHIC SKILLS,” and “LANGUAGE SKILLS” in another container. This is about creating the correct structure inside the two containers. *Hint: the container with the percentages and the circles are all boxes that are styled correctly! Go ahead and let your creativity shine.*

Section 1



SARAH JEFFERSON
Designer

Box 1

Name: Jefferson Sarah
Date of birth: June 6, 1970
Address: San Francisco, CA 94102, US
Phone: +1-541-754-3010
Email: wpspace templates@gmail.com
Website: http://theforest.net/user/themerex

Box 2

Lorem ipsum dolor sit amet, consectetur adipisicing elit, sed do eiusmod tempor incididunt ut labore et dolore magna aliqua. Ut enim ad minim veniam, quis nostrud exercitation ullamco laboris nisi ut aliquip ex ea commodo consequat. Duis aute irure dolor in reprehenderit in voluptate velit esse cillum dolore eu fugiat nulla pariatur.

Box 3

Section 2

EMPLOYMENT

There are many variations of passages 2003 - 2007
Director Of Department

Excepteur sint occaecat cupidatat non proident, sunt in culpa qui officia deserunt mollit anim id est laborum. Lorem ipsum dolor sit amet, consectetur adipisicing elit, sed do eiusmod tempor incididunt ut labore et dolore magna aliqua.

Cooper Union 2001 - present
Programmer

Excepteur sint occaecat cupidatat non proident, sunt in culpa qui officia deserunt mollit anim id est laborum. Lorem ipsum dolor sit amet, consectetur adipisicing elit, sed do eiusmod tempor incididunt ut labore et dolore magna aliqua.

EDUCATION

Lorem Contrary to popular belief 1999 - 2001
Web Design

Lorem ipsum dolor sit amet, consectetur adipisicing elit, sed do eiusmod tempor incididunt ut labore et dolore magna aliqua. Ut enim ad minim veniam, quis nostrud exercitation ullamco laboris nisi ut aliquip ex ea commodo consequat.

Lorem Ipsum is simply dummy text 1996 - 2000
Graphic Design

Ut enim ad minim veniam, quis nostrud exercitation ullamco laboris nisi ut aliquip ex ea commodo consequat. Duis aute irure dolor in reprehenderit in voluptate velit esse cillum dolore eu fugiat nulla pariatur.

Section 3

PROGRAMMING SKILLS

Wordpress 90%

PHP 80%

HTML 99%

CSS 80%

MySQL 70%

GRAPHIC SKILLS

- Adobe Photoshop
- Adobe Illustrator
- Adobe Indesign
- Corel Draw
- 3D Max

LANGUAGE SKILLS

English ●●●●○

French ●●●○●

Spain ●●●●○

4. Now that you have the structure ready, begin styling your online resume to look more like the photo above. When styling your resume, use five different ways of selecting an HTML element (including id, and class). If you have been using internal styling, move everything to an external style sheet.
-

Submission Instructions:

Include the following deliverables in your submission -

- Submit your source code or screenshots using the Start Assignment button in the top-right corner of the assignment page in Canvas.