

Formação Power BI Analyst - Projeto Painel Sample Financials

Sales Report

01/09/2013 01/12/2014



Soma de Sales

118,73 Mi

Soma de Units Sold

1,13 Mi

Soma de Discounts

9,21 Mi

Soma de Units Sold

1,13 Mi

Soma de COGS

101,83 Mi

Soma de Vendas por Mês



Barra Sales Segmento

Barra Donut



Soma de Sales por Product



Barra Sales Product

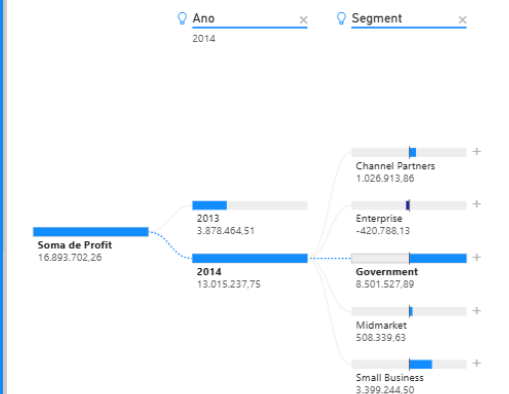
Barra Mapa



Formação Power BI Analyst - Projeto Painel Sample Financials

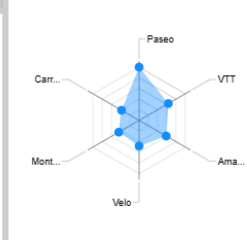
Lucro Detalhado

Ano
Selecionar tudo 2013 2014




Soma de Profit por Product

Axis Soma de Profit



Soma de Profit por Segment



Soma de Profit por Trimestre

