




























































Calendar Time Zone: Europe/Budapest (GMT +2)

Printed Aug 29, 2024 at 12:27 (Filters On)

Date	Time	Currency	Impact		Actual	Forecast	Previous
Wed Nov 1	13:15	USD		ADP Non-Farm Employment Change	113K	149K	89K
	15:00	USD		ISM Manufacturing PMI	46.7	49.0	49.0
		USD		JOLTS Job Openings	9.55M	9.34M	9.50M
		USD		ISM Manufacturing Prices	45.1	46.2	43.8
	19:00	USD		Federal Funds Rate	5.50%	5.50%	5.50%
		USD		FOMC Statement			
	19:30	USD		FOMC Press Conference			
Thu Nov 2	13:30	USD		Unemployment Claims	217K	210K	212K
Fri Nov 3	13:30	USD		Average Hourly Earnings m/m	0.2%	0.3%	0.3%
		USD		Non-Farm Employment Change	150K	178K	297K
		USD		Unemployment Rate	3.9%	3.8%	3.8%
	15:00	USD		ISM Services PMI	51.8	53.0	53.6
Sun Nov 5	8:00	USD		Daylight Saving Time Shift			
Tue Nov 7	16:00	USD		FOMC Member Waller Speaks			
	22:00	USD		Treasury Currency Report			
Wed Nov 8	15:15	USD		Fed Chair Powell Speaks			
Thu Nov 9	14:30	USD		Unemployment Claims	217K	218K	220K
	20:00	USD		Fed Chair Powell Speaks			
Fri Nov 10	16:00	USD		Prelim UoM Consumer Sentiment	60.4	63.7	63.8
		USD		Prelim UoM Inflation Expectations	4.4%		4.2%
Tue Nov 14	14:30	USD		Core CPI m/m	0.2%	0.3%	0.3%
		USD		CPI m/m	0.0%	0.1%	0.4%
		USD		CPI y/y	3.2%	3.3%	3.7%
Wed Nov 15	14:30	USD		Core PPI m/m	0.0%	0.3%	0.2%
		USD		Core Retail Sales m/m	0.1%	-0.1%	0.8%
		USD		Empire State Manufacturing Index	9.1	-3.3	-4.6
		USD		PPI m/m	-0.5%	0.1%	0.4%
		USD		Retail Sales m/m	-0.1%	-0.3%	0.9%
	16:30	USD		Crude Oil Inventories	3.6M	2.5M	13.9M
Thu Nov 16	14:30	USD		Unemployment Claims	231K	221K	218K
		USD		Philly Fed Manufacturing Index	-5.9	-10.4	-9.0
	15:15	USD		Industrial Production m/m	-0.6%	-0.4%	0.1%
Fri Nov 17	14:30	USD		Building Permits	1.49M	1.45M	1.47M
Tue Nov 21	16:00	USD		Existing Home Sales	3.79M	3.90M	3.95M
	20:00	USD		FOMC Meeting Minutes			
Wed Nov 22	14:30	USD		Unemployment Claims	209K	226K	233K
		USD		Core Durable Goods Orders m/m	0.0%	0.2%	0.4%
		USD		Durable Goods Orders m/m	-5.4%	-3.2%	4.6%
	16:00	USD		Revised UoM Consumer Sentiment	61.3	61.1	60.4

Date	Time	Currency	Impact		Actual	Forecast	Previous
Thu Nov 23	All Day	USD		Bank Holiday			
Fri Nov 24	15:45	USD		Flash Manufacturing PMI	49.4	49.9	50.0
		USD		Flash Services PMI	50.8	50.4	50.6 
Mon Nov 27	16:00	USD		New Home Sales	679K	724K	719K 
	15:00	USD		S&P/CS Composite-20 HPI y/y	3.9%	4.0%	2.1% 
Tue Nov 28	15:59	USD		Richmond Manufacturing Index	-5	1	3
	16:00	USD		CB Consumer Confidence	102.0	101.0	99.1 
	16:05	USD		FOMC Member Waller Speaks			
Wed Nov 29	14:30	USD		Prelim GDP q/q	5.2%	5.0%	4.9%
		USD		Prelim GDP Price Index q/q	3.6%	3.5%	3.5%
	All Day	All		OPEC-JMMC Meetings			
Thu Nov 30	14:30	USD		Core PCE Price Index m/m	0.2%	0.2%	0.3%
		USD		Unemployment Claims	218K	219K	211K 
	15:45	USD		Chicago PMI	55.8	46.0	44.0
	16:00	USD		Pending Home Sales m/m	-1.5%	-1.9%	1.0% 
	16:00	USD		ISM Manufacturing PMI	46.7	47.9	46.7
Fri Dec 1		USD		ISM Manufacturing Prices	49.9	46.1	45.1
	17:00	USD		Fed Chair Powell Speaks			
	20:00	USD		Fed Chair Powell Speaks			
Tue Dec 5	16:00	USD		ISM Services PMI	52.7	52.2	51.8
		USD		JOLTS Job Openings	8.73M	9.31M	9.35M 
Wed Dec 6	14:15	USD		ADP Non-Farm Employment Change	103K	131K	106K 
Thu Dec 7	14:30	USD		Unemployment Claims	220K	221K	219K 
	14:30	USD		Average Hourly Earnings m/m	0.4%	0.3%	0.2%
		USD		Non-Farm Employment Change	199K	184K	150K
Fri Dec 8		USD		Unemployment Rate	3.7%	3.9%	3.9%
	16:00	USD		Prelim UoM Consumer Sentiment	69.4	62.0	61.3 
		USD		Prelim UoM Inflation Expectations	3.1%		4.5% 
Mon Dec 11	19:01	USD		10-y Bond Auction	4.30 2.5		4.52 2.5
	14:30	USD		Core CPI m/m	0.3%	0.3%	0.2%
Tue Dec 12		USD		CPI m/m	0.1%	0.0%	0.0%
		USD		CPI y/y	3.1%	3.1%	3.2%
	19:01	USD		30-y Bond Auction	4.34 2.4		4.77 2.2
	14:30	USD		Core PPI m/m	0.0%	0.2%	0.0%
		USD		PPI m/m	0.0%	0.0%	-0.4% 
Wed Dec 13	20:00	USD		Federal Funds Rate	5.50%	5.50%	5.50%
		USD		FOMC Economic Projections			
		USD		FOMC Statement			
	20:30	USD		FOMC Press Conference			
Thu Dec 14	14:30	USD		Core Retail Sales m/m	0.2%	-0.1%	0.0% 
		USD		Retail Sales m/m	0.3%	-0.1%	-0.2% 
		USD		Unemployment Claims	202K	219K	221K 

Date	Time	Currency	Impact		Actual	Forecast	Previous
Fri Dec 15	14:30	USD	🔴	Empire State Manufacturing Index	-14.5	2.0	9.1
	15:15	USD	🟡	Industrial Production m/m	0.2%	0.3%	-0.9% ↘
	15:45	USD	🔴	Flash Manufacturing PMI	48.2	49.5	49.4
		USD	🔴	Flash Services PMI	51.3	50.7	50.8
Tue Dec 19	14:30	USD	🟡	Building Permits	1.46M	1.47M	1.50M ↘
	15:30	USD	🟡	FOMC Member Barkin Speaks			
Wed Dec 20	16:00	USD	🔴	CB Consumer Confidence	110.7	104.6	101.0 ↘
		USD	🟡	Existing Home Sales	3.82M	3.77M	3.79M
Thu Dec 21	14:30	USD	🔴	Final GDP q/q	4.9%	5.2%	5.2%
		USD	🔴	Unemployment Claims	205K	214K	203K ↘
		USD	🟡	Final GDP Price Index q/q	3.3%	3.6%	3.6%
		USD	🟡	Philly Fed Manufacturing Index	-10.5	-3.3	-5.9
Fri Dec 22	14:30	USD	🔴	Core PCE Price Index m/m	0.1%	0.2%	0.1% ↘
		USD	🟡	Core Durable Goods Orders m/m	0.5%	0.1%	-0.3% ↘
		USD	🟡	Durable Goods Orders m/m	5.4%	2.4%	-5.1% ↘
	16:00	USD	🔴	Revised UoM Consumer Sentiment	69.7	69.4	69.4
		USD	🟡	New Home Sales	590K	689K	672K ↘
Mon Dec 25	All Day	USD	🏠	Bank Holiday			
Wed Dec 27	15:59	USD	🟡	Richmond Manufacturing Index	-11	-4	-5
Thu Dec 28	14:30	USD	🟡	Unemployment Claims	218K	211K	206K ↘
	16:00	USD	🟡	Pending Home Sales m/m	0.0%	0.8%	-1.2% ↘
Fri Dec 29	15:45	USD	🟡	Chicago PMI	46.9	50.1	55.8

© Fair Economy 2024. All rights reserved. The Forex Factory calendar **changes frequently** to reflect the latest information. For the most up to date calendar, please visit <https://www.forexfactory.com/calendar>. Forex Factory takes no responsibility for decisions based on this information, please see our terms of service at <https://www.forexfactory.com/notices>.