



Overview



Locations



About



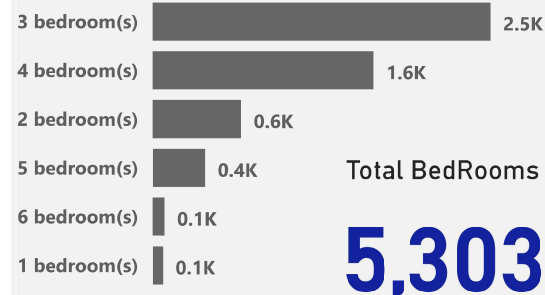
Waterfront Status
Has Waterfront

48 1%

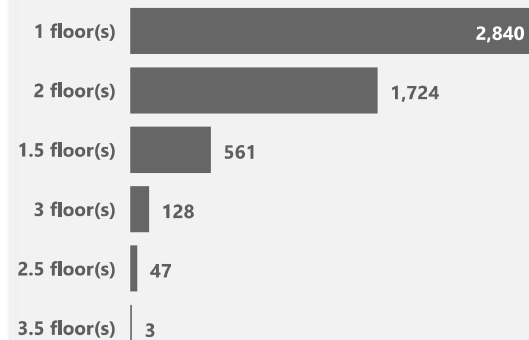
Waterfront Status
Has No Waterfront

5255 99%

Total Properties by BedRooms



Properties floors



Properties Current Conditions



Very Good

4025



Good

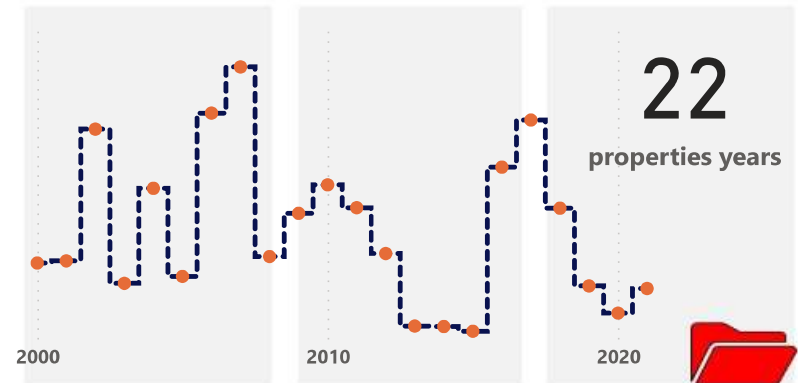
403



Bad

875

Years which properties are built & number of properties





Over view



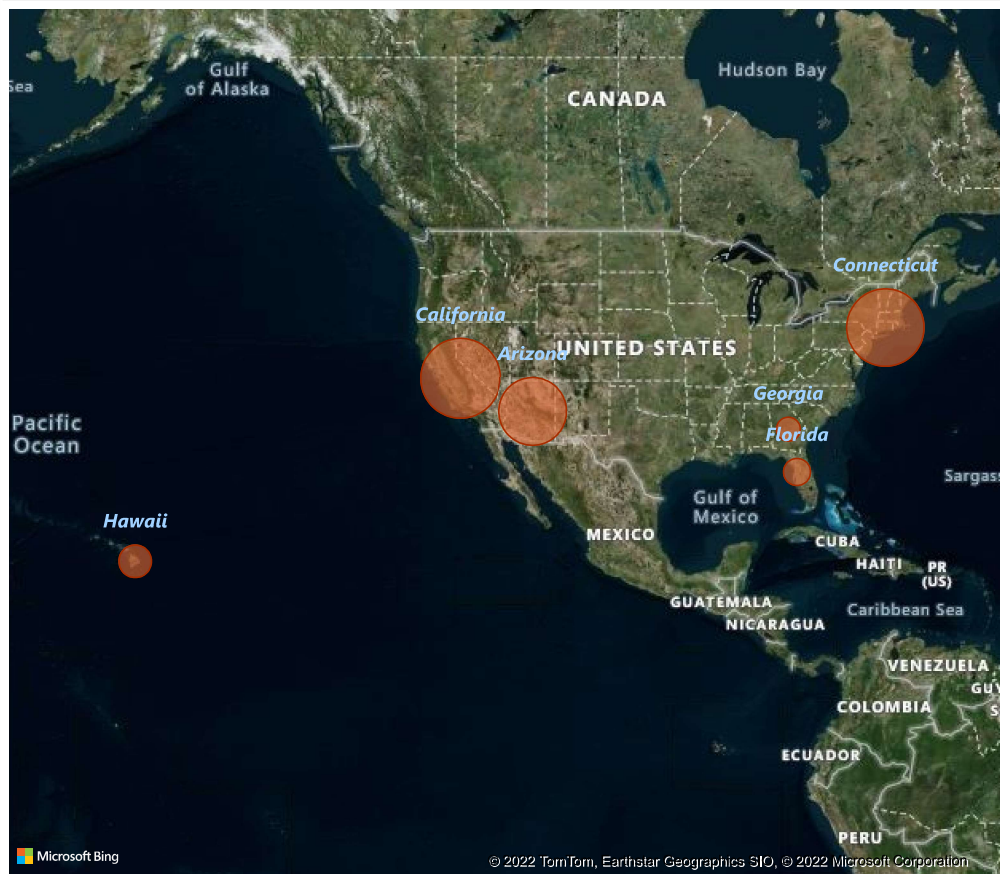
Locations



About



Properties By Locations



Total Properties & its conditions across states

Property location	Very Good	Good	Bad
Arizona	4025	403	875
California	4662	919	980
Connecticut	3950	1267	1085
Florida	697	291	70
Georgia	555	97	93
Hawaii	1182	80	382
Total	15071	3057	3485

Total Properties & its conditions across floors

floor	Very Good	Good	Bad
1 floor(s)	7488	1466	1726
1.5 floor(s)	1355	298	257
2 floor(s)	5657	1213	1371
2.5 floor(s)	110	23	28
3 floor(s)	457	55	101
3.5 floor(s)	4	2	2
Total	15071	3057	3485



Overview



Locations



About



This Project is all about the visualization of various measures regarding Real Estate and Property Management.

I try to visually show all the measures with impact in decision making.

I have using PowerPoint (For Canvas Background), Power Query Editor (For Data Cleaning) and Power BI (For Visualization).

~Yamini Sukhavasi