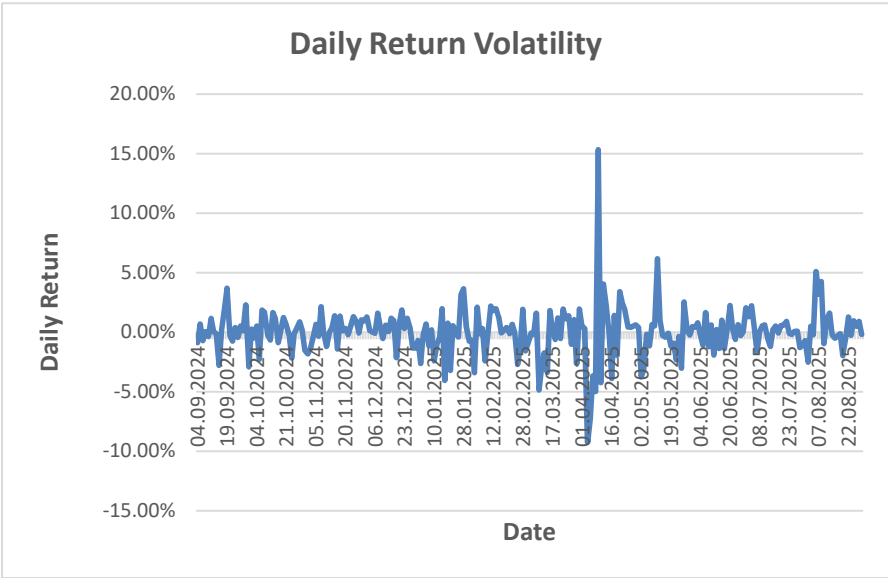
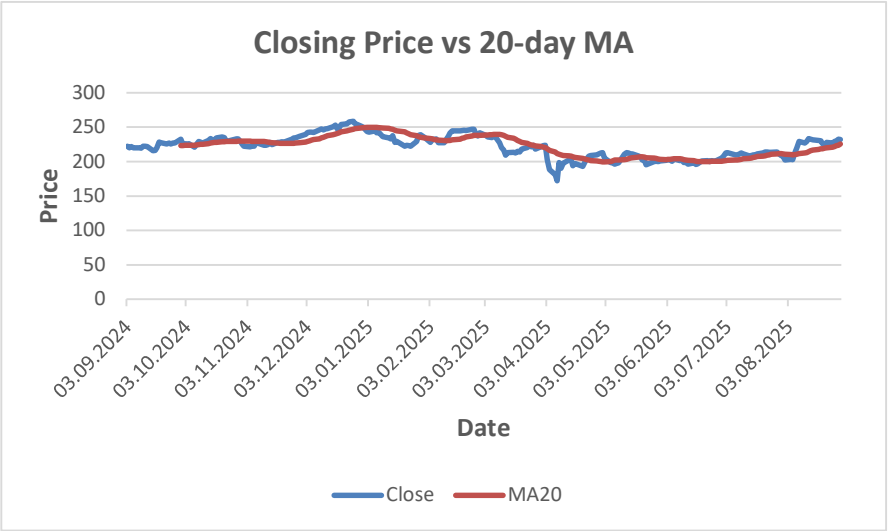
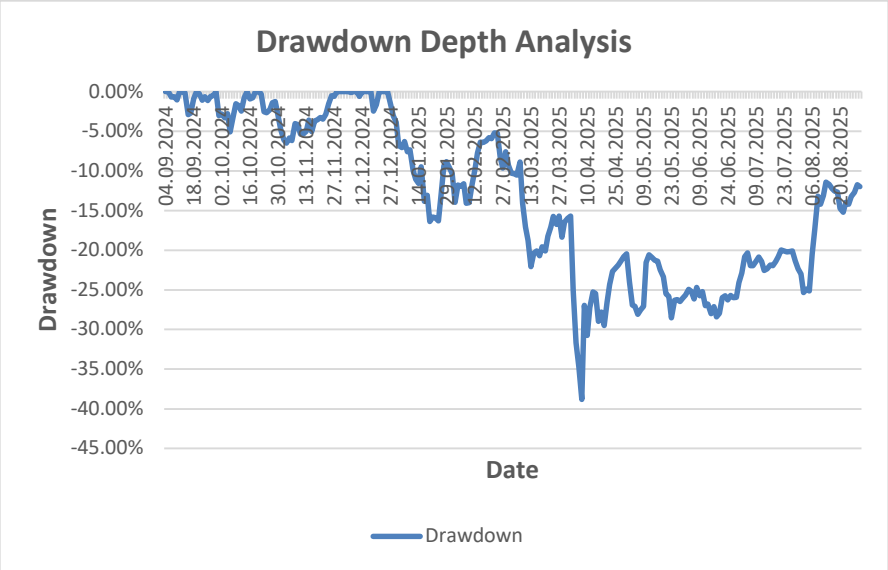
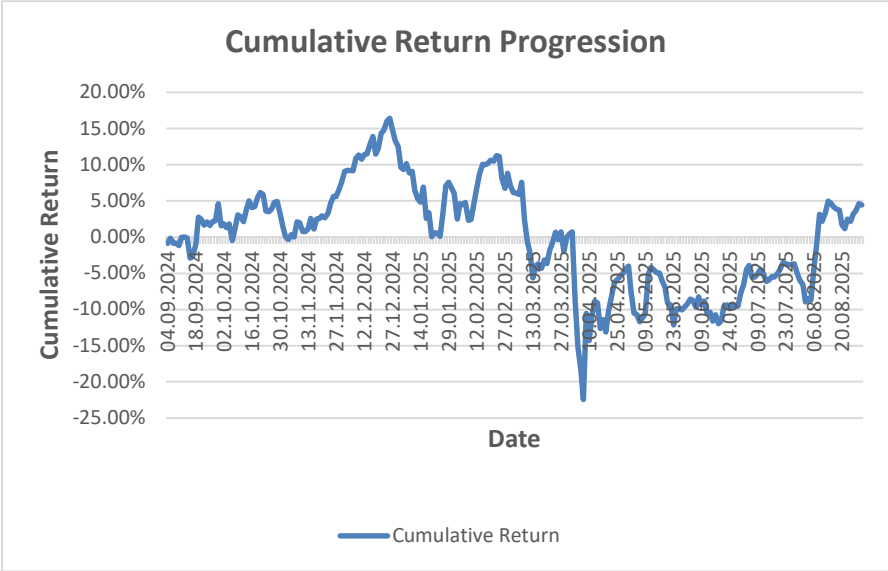


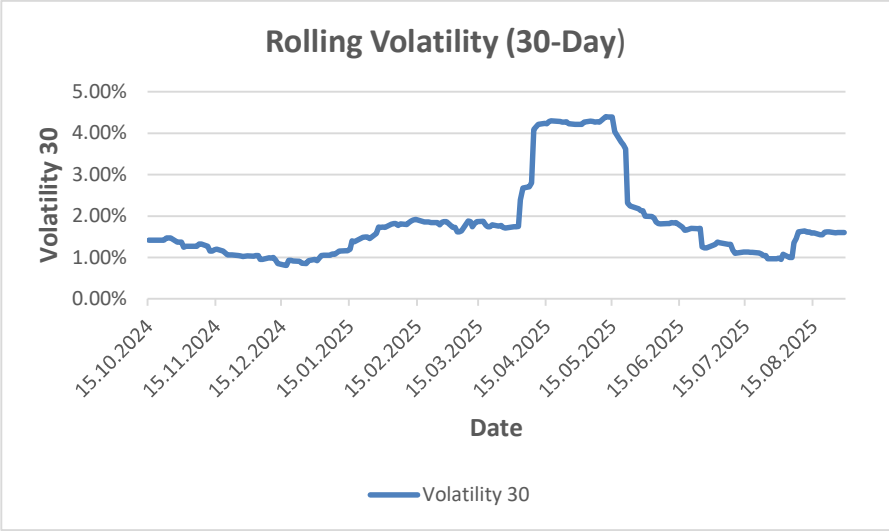
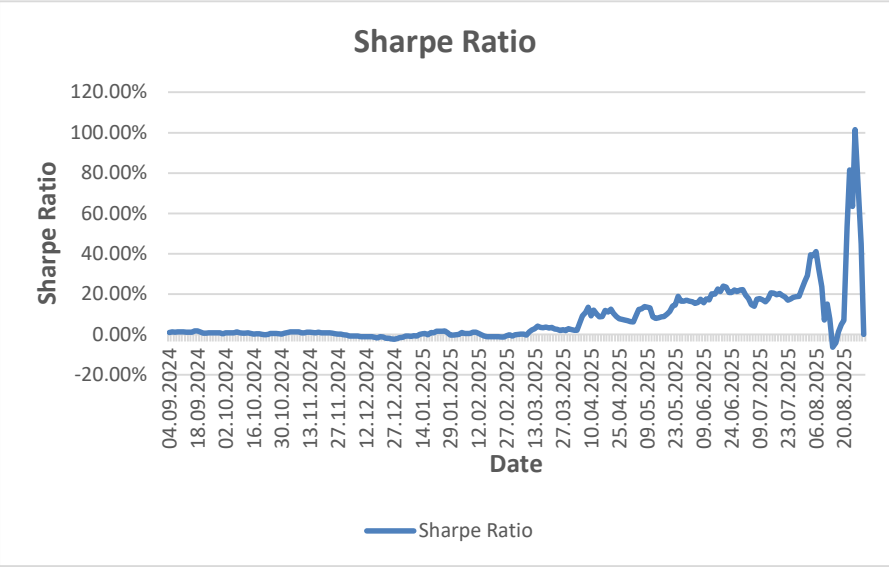
Date	Close	Daily Return	MA20	Volatility 30	Cumulative Return	Drawdown	Sharpe Ratio
03.09.2024	222.281						
04.09.2024	220.365	-0.86%			-0.86%	0.00%	1.07%
05.09.2024	221.892	0.69%			-0.18%	0.00%	1.25%
06.09.2024	220.335	-0.70%			-0.88%	-0.70%	1.11%
09.09.2024	220.425	0.04%			-0.83%	-0.66%	1.26%
10.09.2024	219.627	-0.36%			-1.19%	-1.02%	1.26%
11.09.2024	222.171	1.16%			-0.05%	0.00%	1.34%
12.09.2024	222.281	0.05%			0.00%	0.00%	1.11%
13.09.2024	222.011	-0.12%			-0.12%	-0.12%	1.11%
16.09.2024	215.845	-2.78%			-2.90%	-2.90%	1.14%
17.09.2024	216.314	0.22%			-2.68%	-2.68%	1.71%
18.09.2024	220.205	1.80%			-0.93%	-0.93%	1.68%
19.09.2024	228.367	3.71%			2.74%	0.00%	1.32%
20.09.2024	227.699	-0.29%			2.44%	-0.30%	0.56%
23.09.2024	225.973	-0.76%			1.66%	-1.08%	0.63%
24.09.2024	226.871	0.40%			2.06%	-0.67%	0.79%
25.09.2024	225.873	-0.44%			1.62%	-1.12%	0.71%
26.09.2024	227.02	0.51%			2.13%	-0.61%	0.81%
27.09.2024	227.29	0.12%			2.25%	-0.48%	0.71%
30.09.2024	232.488	2.29%	223.267		4.59%	0.00%	0.69%
01.10.2024	225.713	-2.91%	223.438		1.54%	-3.05%	0.21%
02.10.2024	226.282	0.25%	223.734		1.80%	-2.79%	0.84%
03.10.2024	225.174	-0.49%	223.898		1.30%	-3.29%	0.79%
04.10.2024	226.302	0.50%	224.197		1.81%	-2.78%	0.90%
07.10.2024	221.203	-2.25%	224.235		-0.48%	-5.08%	0.80%
08.10.2024	225.274	1.84%	224.518		1.35%	-3.25%	1.29%
09.10.2024	229.036	1.67%	224.861		3.04%	-1.55%	0.90%
10.10.2024	228.537	-0.22%	225.174		2.81%	-1.78%	0.54%
11.10.2024	227.05	-0.65%	225.426		2.15%	-2.45%	0.60%
14.10.2024	230.792	1.65%	226.173		3.83%	-0.76%	0.74%
15.10.2024	233.336	1.10%	227.024	1.42%	4.97%	0.00%	0.39%
16.10.2024	231.271	-0.88%	227.578	1.42%	4.04%	-0.93%	0.15%
17.10.2024	231.64	0.16%	227.741	1.41%	4.21%	-0.76%	0.35%
18.10.2024	234.484	1.23%	228.080	1.42%	5.49%	0.00%	0.32%
21.10.2024	235.961	0.63%	228.580	1.42%	6.15%	0.00%	0.05%
22.10.2024	235.342	-0.26%	229.003	1.42%	5.88%	-0.28%	-0.08%
23.10.2024	230.253	-2.16%	229.222	1.47%	3.59%	-2.57%	-0.02%
24.10.2024	230.064	-0.08%	229.375	1.47%	3.50%	-2.65%	0.47%



25.10.2024	230.902	0.36%	229.555	1.47%	3.88%	-2.28%	0.49%
28.10.2024	232.887	0.86%	229.575	1.37%	4.77%	-1.38%	0.41%
29.10.2024	233.157	0.12%	229.947	1.37%	4.89%	-1.26%	0.22%
30.10.2024	229.595	-1.53%	230.113	1.38%	3.29%	-2.86%	0.20%
31.10.2024	225.414	-1.82%	230.125	1.25%	1.41%	-4.74%	0.55%
01.11.2024	222.42	-1.33%	229.931	1.27%	0.06%	-6.09%	0.97%
04.11.2024	221.522	-0.40%	229.947	1.26%	-0.34%	-6.50%	1.28%
05.11.2024	222.959	0.65%	229.831	1.27%	0.31%	-5.85%	1.38%
06.11.2024	222.231	-0.33%	229.491	1.27%	-0.02%	-6.18%	1.24%
07.11.2024	226.98	2.14%	229.413	1.33%	2.11%	-4.04%	1.32%
08.11.2024	226.711	-0.12%	229.396	1.33%	1.99%	-4.16%	0.84%
11.11.2024	223.984	-1.20%	229.056	1.27%	0.77%	-5.39%	0.87%
12.11.2024	223.984	0.00%	228.588	1.15%	0.77%	-5.39%	1.15%
13.11.2024	224.873	0.40%	228.268	1.16%	1.17%	-4.99%	1.16%
14.11.2024	227.969	1.38%	228.085	1.18%	2.56%	-3.60%	1.08%
15.11.2024	224.753	-1.41%	227.598	1.21%	1.11%	-5.04%	0.76%
18.11.2024	227.77	1.34%	227.189	1.15%	2.47%	-3.68%	1.10%
19.11.2024	228.029	0.11%	226.823	1.11%	2.59%	-3.57%	0.79%
20.11.2024	228.748	0.32%	226.748	1.06%	2.91%	-3.24%	0.77%
21.11.2024	228.269	-0.21%	226.658	1.06%	2.69%	-3.46%	0.70%
22.11.2024	229.618	0.59%	226.594	1.06%	3.30%	-2.85%	0.76%
25.11.2024	232.614	1.30%	226.580	1.05%	4.65%	-1.51%	0.62%
26.11.2024	234.802	0.94%	226.662	1.04%	5.63%	-0.52%	0.32%
27.11.2024	234.672	-0.06%	226.916	1.03%	5.57%	-0.58%	0.09%
29.11.2024	237.069	1.02%	227.499	1.04%	6.65%	0.00%	0.11%
02.12.2024	239.327	0.95%	228.344	1.03%	7.67%	0.00%	-0.13%
03.12.2024	242.384	1.28%	229.387	1.05%	9.04%	0.00%	-0.36%
04.12.2024	242.743	0.15%	230.377	1.05%	9.21%	0.00%	-0.66%
05.12.2024	242.773	0.01%	231.404	0.96%	9.22%	0.00%	-0.70%
06.12.2024	242.573	-0.08%	232.183	0.96%	9.13%	-0.09%	-0.70%
09.12.2024	246.479	1.61%	233.172	0.99%	10.89%	0.00%	-0.68%
10.12.2024	247.498	0.41%	234.347	0.99%	11.34%	0.00%	-1.07%
11.12.2024	246.219	-0.52%	235.459	0.99%	10.77%	-0.58%	-1.17%
12.12.2024	247.688	0.60%	236.600	0.94%	11.43%	0.00%	-1.04%
13.12.2024	247.857	0.07%	237.594	0.86%	11.51%	0.00%	-1.19%
16.12.2024	250.764	1.17%	238.895	0.81%	12.81%	0.00%	-1.21%
17.12.2024	253.202	0.97%	240.166	0.80%	13.91%	0.00%	-1.50%
18.12.2024	247.778	-2.14%	241.154	0.93%	11.47%	-2.44%	-1.75%
19.12.2024	249.516	0.70%	242.192	0.92%	12.25%	-1.66%	-1.21%
20.12.2024	254.211	1.88%	243.489	0.91%	14.36%	0.00%	-1.39%



23.12.2024	254.99	0.31%	244.758	0.90%	14.72%	0.00%	-1.87%
24.12.2024	257.916	1.15%	246.023	0.86%	16.03%	0.00%	-1.95%
26.12.2024	258.736	0.32%	247.220	0.86%	16.40%	0.00%	-2.24%
27.12.2024	255.309	-1.32%	248.252	0.92%	14.86%	-1.54%	-2.33%
30.12.2024	251.923	-1.33%	248.994	0.95%	13.34%	-3.07%	-1.99%
31.12.2024	250.145	-0.71%	249.535	0.92%	12.54%	-3.86%	-1.65%
02.01.2025	243.582	-2.62%	249.595	1.05%	9.58%	-6.82%	-1.47%
03.01.2025	243.093	-0.20%	249.613	1.05%	9.36%	-7.04%	-0.79%
06.01.2025	244.731	0.67%	249.711	1.05%	10.10%	-6.30%	-0.74%
07.01.2025	241.944	-1.14%	249.679	1.08%	8.85%	-7.55%	-0.92%
08.01.2025	242.433	0.20%	249.477	1.08%	9.07%	-7.33%	-0.61%
10.01.2025	236.59	-2.41%	248.931	1.16%	6.44%	-9.96%	-0.67%
13.01.2025	234.143	-1.03%	248.328	1.16%	5.34%	-11.06%	-0.02%
14.01.2025	233.024	-0.48%	247.594	1.16%	4.83%	-11.57%	0.26%
15.01.2025	237.609	1.97%	247.082	1.21%	6.90%	-9.50%	0.39%
16.01.2025	228.009	-4.04%	245.944	1.40%	2.58%	-13.82%	-0.13%
17.01.2025	229.727	0.75%	244.770	1.38%	3.35%	-13.05%	0.97%
21.01.2025	222.395	-3.19%	243.501	1.49%	0.05%	-16.35%	0.77%
22.01.2025	223.584	0.53%	242.205	1.50%	0.59%	-15.81%	1.67%
23.01.2025	223.414	-0.08%	240.665	1.50%	0.51%	-15.89%	1.53%
24.01.2025	222.535	-0.39%	239.042	1.45%	0.11%	-16.29%	1.56%
27.01.2025	229.608	3.18%	237.627	1.58%	3.30%	-13.10%	1.68%
28.01.2025	237.998	3.65%	236.590	1.73%	7.07%	-9.33%	0.80%
29.01.2025	239.097	0.46%	235.779	1.73%	7.57%	-8.84%	-0.23%
30.01.2025	237.329	-0.74%	235.050	1.74%	6.77%	-9.63%	-0.35%
31.01.2025	235.741	-0.67%	234.329	1.72%	6.06%	-10.35%	-0.14%
03.02.2025	227.76	-3.39%	233.538	1.80%	2.46%	-13.94%	0.06%
04.02.2025	232.544	2.10%	233.011	1.82%	4.62%	-11.78%	1.05%
05.02.2025	232.215	-0.14%	232.385	1.81%	4.47%	-11.93%	0.45%
06.02.2025	232.964	0.32%	231.936	1.77%	4.81%	-11.59%	0.49%
07.02.2025	227.38	-2.40%	231.183	1.81%	2.29%	-14.11%	0.40%
10.02.2025	227.65	0.12%	230.736	1.79%	2.42%	-13.99%	1.12%
11.02.2025	232.62	2.18%	230.660	1.85%	4.65%	-11.75%	1.10%
12.02.2025	236.87	1.83%	230.852	1.88%	6.56%	-9.84%	0.45%
13.02.2025	241.53	1.97%	231.049	1.91%	8.66%	-7.74%	-0.09%
14.02.2025	244.6	1.27%	231.878	1.92%	10.04%	-6.36%	-0.68%
18.02.2025	244.47	-0.05%	232.615	1.86%	9.98%	-6.42%	-1.07%
19.02.2025	244.87	0.16%	233.739	1.86%	10.16%	-6.24%	-1.05%
20.02.2025	245.83	0.39%	234.851	1.86%	10.59%	-5.81%	-1.10%
21.02.2025	245.55	-0.11%	235.958	1.84%	10.47%	-5.93%	-1.22%



24.02.2025	247.172	0.66%	237.190	1.85%	11.20%	-5.20%	-1.18%
25.02.2025	247.04	-0.05%	238.062	1.79%	11.14%	-5.26%	-1.39%
26.02.2025	240.36	-2.70%	238.180	1.85%	8.13%	-8.27%	-1.37%
27.02.2025	237.3	-1.27%	238.090	1.86%	6.76%	-9.64%	-0.53%
28.02.2025	241.84	1.91%	238.315	1.86%	8.80%	-7.60%	-0.12%
03.03.2025	238.03	-1.58%	238.430	1.72%	7.09%	-9.32%	-0.73%
04.03.2025	235.93	-0.88%	238.838	1.73%	6.14%	-10.26%	-0.22%
05.03.2025	235.74	-0.08%	238.998	1.62%	6.05%	-10.35%	0.06%
06.03.2025	235.33	-0.17%	239.154	1.62%	5.87%	-10.53%	0.10%
07.03.2025	239.07	1.59%	239.459	1.63%	7.55%	-8.85%	0.16%
10.03.2025	227.48	-4.85%	239.464	1.88%	2.34%	-14.06%	-0.35%
11.03.2025	220.84	-2.92%	239.124	1.86%	-0.65%	-17.05%	1.26%
12.03.2025	216.98	-1.75%	238.342	1.74%	-2.38%	-18.79%	2.25%
13.03.2025	209.68	-3.36%	236.982	1.82%	-5.67%	-22.07%	2.87%
14.03.2025	213.49	1.82%	235.580	1.87%	-3.95%	-20.36%	4.06%
17.03.2025	214	0.24%	234.050	1.87%	-3.73%	-20.13%	3.46%
18.03.2025	212.69	-0.61%	232.461	1.78%	-4.31%	-20.72%	3.40%
19.03.2025	215.24	1.20%	230.980	1.75%	-3.17%	-19.57%	3.64%
20.03.2025	214.1	-0.53%	229.393	1.75%	-3.68%	-20.08%	3.24%
21.03.2025	218.27	1.95%	228.029	1.79%	-1.80%	-18.20%	3.45%
24.03.2025	220.73	1.13%	226.707	1.76%	-0.70%	-17.10%	2.79%
25.03.2025	223.75	1.37%	225.543	1.78%	0.66%	-15.74%	2.41%
26.03.2025	221.53	-0.99%	224.601	1.73%	-0.34%	-16.74%	1.94%
27.03.2025	223.85	1.05%	223.929	1.71%	0.71%	-15.69%	2.31%
28.03.2025	217.9	-2.66%	222.732	1.72%	-1.97%	-18.37%	1.95%
31.03.2025	222.13	1.94%	221.937	1.74%	-0.07%	-16.47%	2.95%
01.04.2025	223.19	0.48%	221.300	1.75%	0.41%	-15.99%	2.26%
02.04.2025	223.89	0.31%	220.707	1.75%	0.72%	-15.68%	2.10%
03.04.2025	203.19	-9.25%	219.100	2.39%	-8.59%	-24.99%	2.00%
04.04.2025	188.38	-7.29%	216.566	2.68%	-15.25%	-31.65%	5.84%
07.04.2025	181.46	-3.67%	214.265	2.71%	-18.36%	-34.77%	9.23%
08.04.2025	172.42	-4.98%	211.844	2.80%	-22.43%	-38.83%	10.99%
09.04.2025	198.85	15.33%	210.937	4.09%	-10.54%	-26.94%	13.55%
10.04.2025	190.42	-4.24%	209.974	4.15%	-14.33%	-30.73%	9.14%
11.04.2025	198.15	4.06%	209.207	4.21%	-10.86%	-27.26%	12.16%
14.04.2025	202.52	2.21%	208.633	4.24%	-8.89%	-25.29%	9.99%
15.04.2025	202.14	-0.19%	208.106	4.24%	-9.06%	-25.46%	8.70%
16.04.2025	194.27	-3.89%	207.057	4.28%	-12.60%	-29.00%	8.88%
17.04.2025	196.98	1.39%	206.201	4.30%	-11.38%	-27.78%	11.91%
21.04.2025	193.16	-1.94%	204.946	4.29%	-13.10%	-29.50%	11.07%

22.04.2025	199.74	3.41%	203.896	4.27%	-10.14%	-26.54%	12.60%
23.04.2025	204.6	2.43%	202.939	4.27%	-7.95%	-24.35%	10.54%
24.04.2025	208.37	1.84%	202.281	4.27%	-6.26%	-22.66%	8.96%
25.04.2025	209.28	0.44%	201.552	4.23%	-5.85%	-22.25%	7.72%
28.04.2025	210.14	0.41%	201.164	4.22%	-5.46%	-21.86%	7.45%
29.04.2025	211.21	0.51%	200.618	4.22%	-4.98%	-21.38%	7.20%
30.04.2025	212.5	0.61%	200.084	4.22%	-4.40%	-20.80%	6.87%
01.05.2025	213.32	0.39%	199.555	4.21%	-4.03%	-20.43%	6.46%
02.05.2025	205.35	-3.74%	199.663	4.27%	-7.62%	-24.02%	6.22%
05.05.2025	198.89	-3.15%	200.189	4.29%	-10.52%	-26.92%	9.50%
06.05.2025	198.51	-0.19%	201.041	4.28%	-10.69%	-27.09%	12.47%
07.05.2025	196.25	-1.14%	202.233	4.27%	-11.71%	-28.11%	12.72%
08.05.2025	197.49	0.63%	202.165	4.27%	-11.15%	-27.55%	13.84%
09.05.2025	198.53	0.53%	202.570	4.27%	-10.69%	-27.09%	13.41%
12.05.2025	210.79	6.18%	203.202	4.40%	-5.17%	-21.57%	13.07%
13.05.2025	212.93	1.02%	203.723	4.39%	-4.21%	-20.61%	8.81%
14.05.2025	212.33	-0.28%	204.232	4.39%	-4.48%	-20.88%	7.92%
15.05.2025	211.45	-0.41%	205.091	4.39%	-4.87%	-21.27%	8.27%
16.05.2025	211.26	-0.09%	205.805	4.04%	-4.96%	-21.36%	8.76%
19.05.2025	208.78	-1.17%	206.586	3.79%	-6.07%	-22.47%	8.92%
20.05.2025	206.86	-0.92%	206.942	3.72%	-6.94%	-23.34%	10.24%
21.05.2025	202.09	-2.31%	206.817	3.62%	-9.08%	-25.48%	11.31%
22.05.2025	201.36	-0.36%	206.466	2.31%	-9.41%	-25.81%	14.11%
23.05.2025	195.27	-3.02%	205.766	2.24%	-12.15%	-28.55%	14.63%
27.05.2025	200.21	2.53%	205.269	2.17%	-9.93%	-26.33%	18.78%
28.05.2025	200.42	0.10%	204.730	2.13%	-9.83%	-26.24%	16.46%
29.05.2025	199.95	-0.23%	204.102	2.13%	-10.05%	-26.45%	16.48%
30.05.2025	200.85	0.45%	203.479	2.00%	-9.64%	-26.04%	16.92%
02.06.2025	201.7	0.42%	203.296	1.99%	-9.26%	-25.66%	16.54%
03.06.2025	203.27	0.78%	203.515	1.95%	-8.55%	-24.95%	16.19%
04.06.2025	202.82	-0.22%	203.731	1.86%	-8.76%	-25.16%	15.43%
05.06.2025	200.63	-1.08%	203.950	1.81%	-9.74%	-26.14%	15.86%
06.06.2025	203.92	1.64%	204.271	1.81%	-8.26%	-24.66%	17.46%
09.06.2025	201.45	-1.21%	204.417	1.81%	-9.37%	-25.77%	15.74%
10.06.2025	202.67	0.61%	204.011	1.82%	-8.82%	-25.22%	17.59%
11.06.2025	198.78	-1.92%	203.304	1.84%	-10.57%	-26.97%	17.00%
12.06.2025	199.2	0.21%	202.647	1.84%	-10.38%	-26.78%	20.12%
13.06.2025	196.45	-1.38%	201.897	1.85%	-11.62%	-28.02%	20.04%
16.06.2025	198.42	1.00%	201.255	1.74%	-10.73%	-27.14%	22.43%
17.06.2025	195.64	-1.40%	200.598	1.66%	-11.99%	-28.39%	21.33%

18.06.2025	196.58	0.48%	200.084	1.66%	-11.56%	-27.96%	23.89%
20.06.2025	201	2.25%	200.030	1.70%	-9.57%	-25.97%	23.45%
23.06.2025	201.5	0.25%	200.037	1.70%	-9.35%	-25.75%	20.86%
24.06.2025	200.3	-0.60%	200.288	1.70%	-9.89%	-26.29%	20.72%
25.06.2025	201.56	0.63%	200.356	1.25%	-9.32%	-25.72%	21.96%
26.06.2025	201	-0.28%	200.385	1.23%	-9.57%	-25.97%	21.26%
27.06.2025	201.08	0.04%	200.441	1.23%	-9.54%	-25.94%	21.99%
30.06.2025	205.17	2.03%	200.657	1.30%	-7.70%	-24.10%	22.21%
01.07.2025	207.82	1.29%	200.963	1.32%	-6.51%	-22.91%	19.58%
02.07.2025	212.44	2.22%	201.422	1.36%	-4.43%	-20.83%	17.82%
03.07.2025	213.55	0.52%	201.958	1.35%	-3.93%	-20.33%	14.69%
07.07.2025	209.95	-1.69%	202.424	1.32%	-5.55%	-21.95%	14.01%
08.07.2025	210.01	0.03%	202.729	1.32%	-5.52%	-21.92%	17.55%
09.07.2025	211.14	0.54%	203.213	1.17%	-5.01%	-21.41%	17.76%
10.07.2025	212.41	0.60%	203.700	1.10%	-4.44%	-20.84%	17.04%
11.07.2025	211.16	-0.59%	204.319	1.11%	-5.00%	-21.40%	16.20%
14.07.2025	208.62	-1.20%	204.790	1.13%	-6.15%	-22.55%	17.64%
15.07.2025	209.11	0.23%	205.423	1.13%	-5.93%	-22.33%	20.54%
16.07.2025	210.16	0.50%	206.010	1.13%	-5.45%	-21.85%	20.41%
17.07.2025	210.02	-0.07%	206.729	1.13%	-5.52%	-21.92%	19.74%
18.07.2025	211.18	0.55%	207.459	1.13%	-4.99%	-21.39%	20.24%
21.07.2025	212.48	0.62%	208.033	1.11%	-4.41%	-20.81%	19.45%
22.07.2025	214.4	0.90%	208.678	1.08%	-3.55%	-19.95%	18.52%
23.07.2025	214.15	-0.12%	209.371	1.05%	-3.66%	-20.06%	16.97%
24.07.2025	213.76	-0.18%	209.981	1.05%	-3.83%	-20.23%	17.58%
25.07.2025	213.88	0.06%	210.625	0.97%	-3.78%	-20.18%	18.37%
28.07.2025	214.05	0.08%	211.273	0.97%	-3.70%	-20.10%	18.64%
29.07.2025	211.27	-1.30%	211.578	0.97%	-4.95%	-21.35%	18.87%
30.07.2025	209.05	-1.05%	211.640	0.99%	-5.95%	-22.35%	22.83%
31.07.2025	207.57	-0.71%	211.396	0.95%	-6.62%	-23.02%	26.38%
01.08.2025	202.38	-2.50%	210.838	1.07%	-8.95%	-25.35%	29.16%
04.08.2025	203.35	0.48%	210.508	1.00%	-8.52%	-24.92%	39.53%
05.08.2025	202.92	-0.21%	210.153	1.00%	-8.71%	-25.11%	39.16%
06.08.2025	213.25	5.09%	210.259	1.35%	-4.06%	-20.46%	41.18%
07.08.2025	220.03	3.18%	210.640	1.45%	-1.01%	-17.41%	32.78%
08.08.2025	229.35	4.24%	211.549	1.62%	3.18%	-13.22%	23.64%
11.08.2025	227.18	-0.95%	212.477	1.64%	2.20%	-14.20%	7.21%
12.08.2025	229.65	1.09%	213.504	1.61%	3.32%	-13.09%	15.06%
13.08.2025	233.33	1.60%	214.663	1.62%	4.97%	-11.43%	7.52%
14.08.2025	232.78	-0.24%	215.801	1.59%	4.72%	-11.68%	-6.38%

15.08.2025	231.59	-0.51%	216.821	1.59%	4.19%	-12.21%	-4.12%
18.08.2025	230.89	-0.30%	217.742	1.55%	3.87%	-12.53%	1.25%
19.08.2025	230.56	-0.14%	218.550	1.55%	3.72%	-12.68%	4.90%
20.08.2025	226.01	-1.97%	219.143	1.61%	1.68%	-14.72%	7.06%
21.08.2025	224.9	-0.49%	219.700	1.61%	1.18%	-15.22%	53.19%
22.08.2025	227.76	1.27%	220.394	1.62%	2.46%	-13.94%	81.58%
25.08.2025	227.16	-0.26%	221.049	1.60%	2.19%	-14.21%	63.51%
26.08.2025	229.31	0.95%	221.951	1.60%	3.16%	-13.24%	101.53%
27.08.2025	230.49	0.51%	223.023	1.60%	3.69%	-12.71%	72.18%
28.08.2025	232.56	0.90%	224.273	1.60%	4.62%	-11.78%	44.94%
29.08.2025	232.14	-0.18%	225.761	1.60%	4.44%	-11.97%	0.00%