

11:49



[Go To Profile Page](#)



click on the 'Go To Profile Page' button, user could go to his profile page.

11:49



yaoxiaosui

User: yaoxiaosui

Name: Yuan Yao

Repository: 3

Following: 12

Followers: 3

Date: 2017-02-18



Profile



Repository



Followers



Followings



Data



Message

This is the profile page for my Github repo. There are several informations about the users.

11:49



CS242

anneomcl repo_name: ChessLibrary
Chess game created for CS242

securitylab repo_name: cs242-fall14-...
CS242 lambda evaluator lab

tmpest repo_name: CS242
Various MPS from CS 242

babburra repo_name: CS-242
UIUC CS242 Programming Studio Assign...

seanfreiburg repo_name: cs242

rubik0cube repo_name: CS242_All_A...
All the assignments for CS242 Spring 2013

zeusk repo_name: CS242
Computer Architecture Lab Project: A two...

yxd126 repo_name: CS242Project

mukichou repo_name: cs242-1
Assignment Collection

securitylab repo_name: cs242-fall14-...
GC lab



Profile

Repository

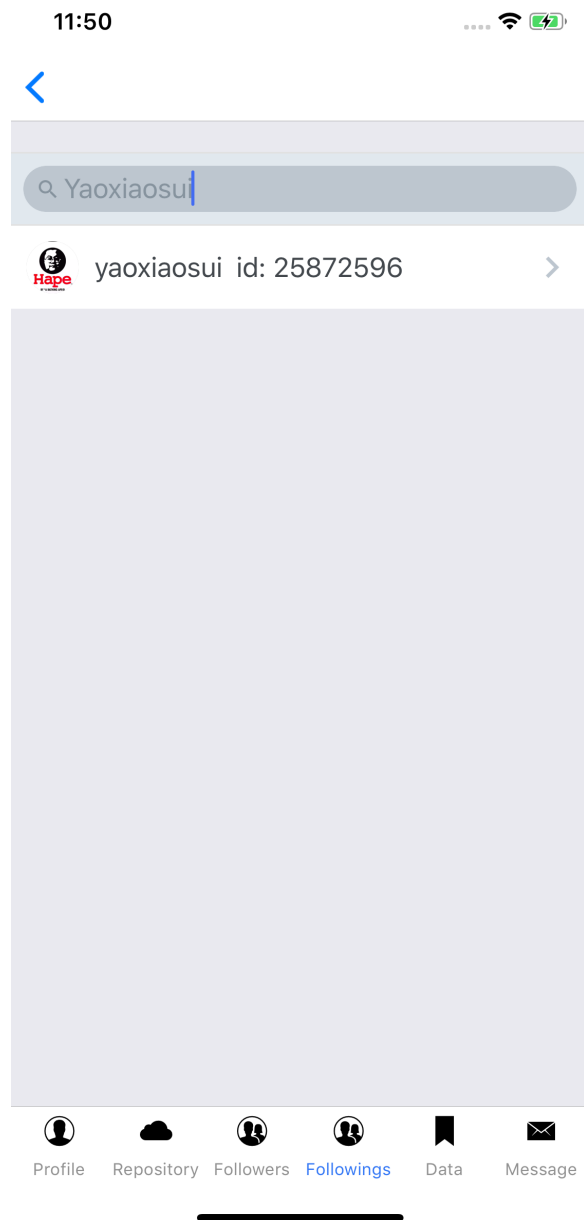
Followers

Followings

Data

Message

Using the tab below, users could navigate to the repository directory and search any repositories on GitHub.



Similarly, users could use the tab below and search any users on Github

11:56



The number of commits



Week:4



Week:5



Week:6



Profile

Repository

Followers

Followings

Data

Message





The number of commits



Week:0



Week:1



Profile



Repository



Followers



Followings



Data



Message

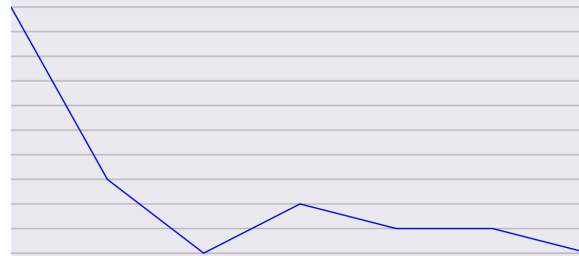
11:57



The number of commits



Week:0



Week:1



Profile



Repository



Followers



Followings

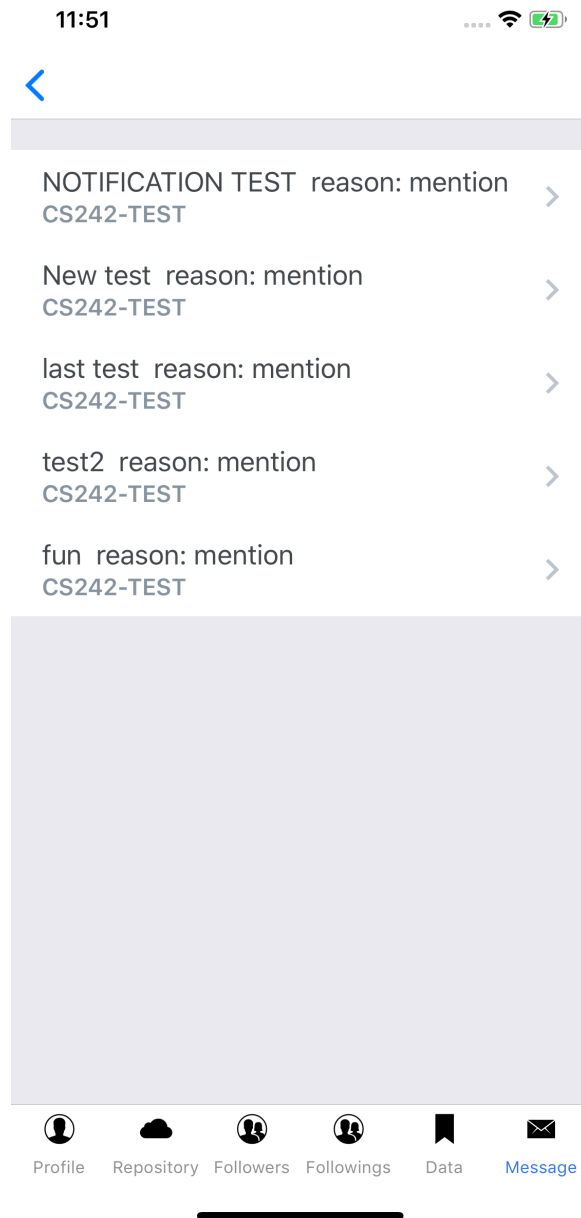


Data



Message

The data tab will show the number of commits each week for the past 12 months, so there will be 52 or 51 weeks of line charts. These are the data I got from 3 popular directories.



Lastly, the message tab will contain the notifications from your GitHub account. For instance, when another user tag you because of an issue from one of the repositories, then the message will pop up in this tab.