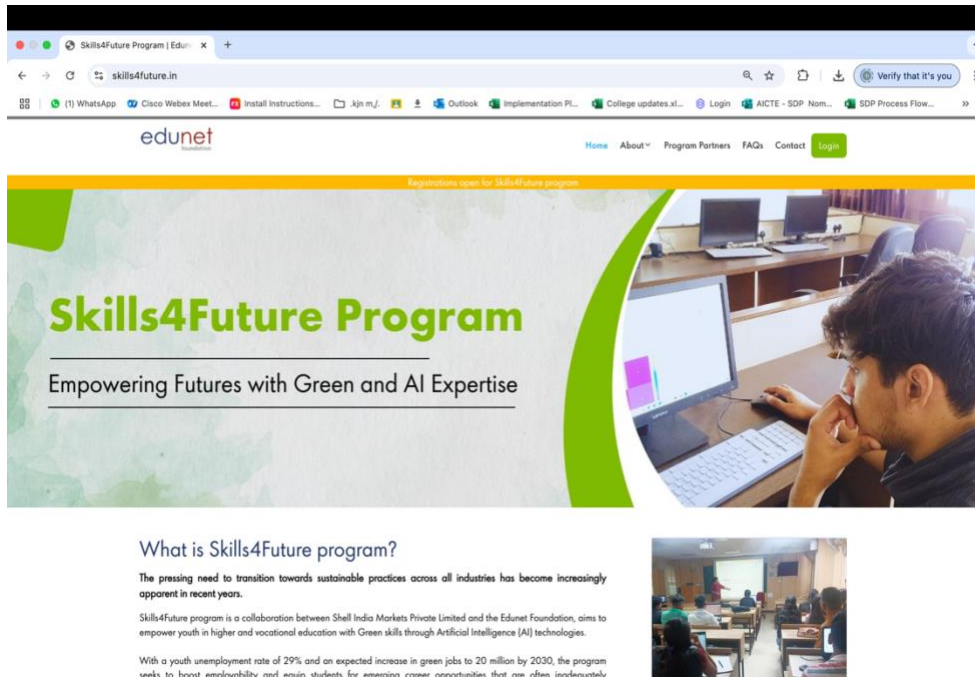
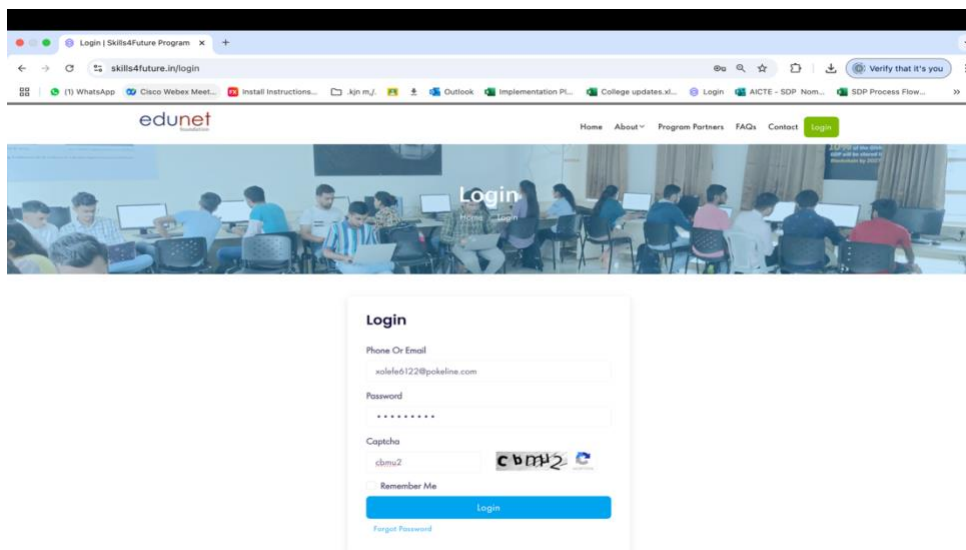


## LMS Process Document

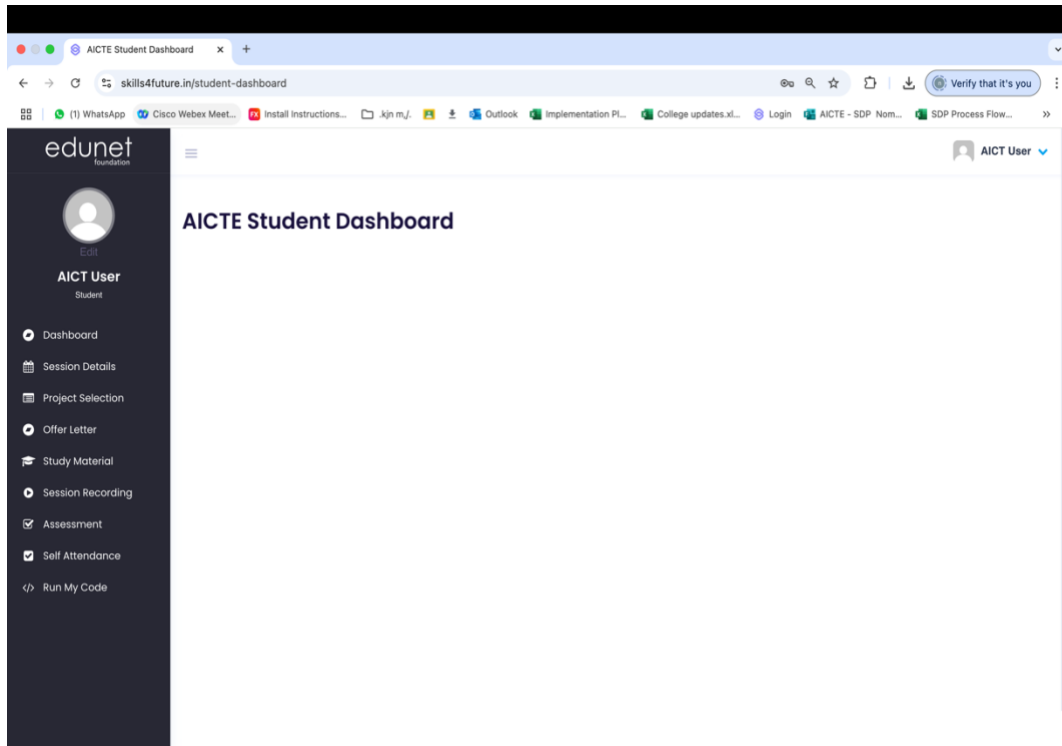
1. Please login on [Skills4future.in/login](https://Skills4future.in/login)



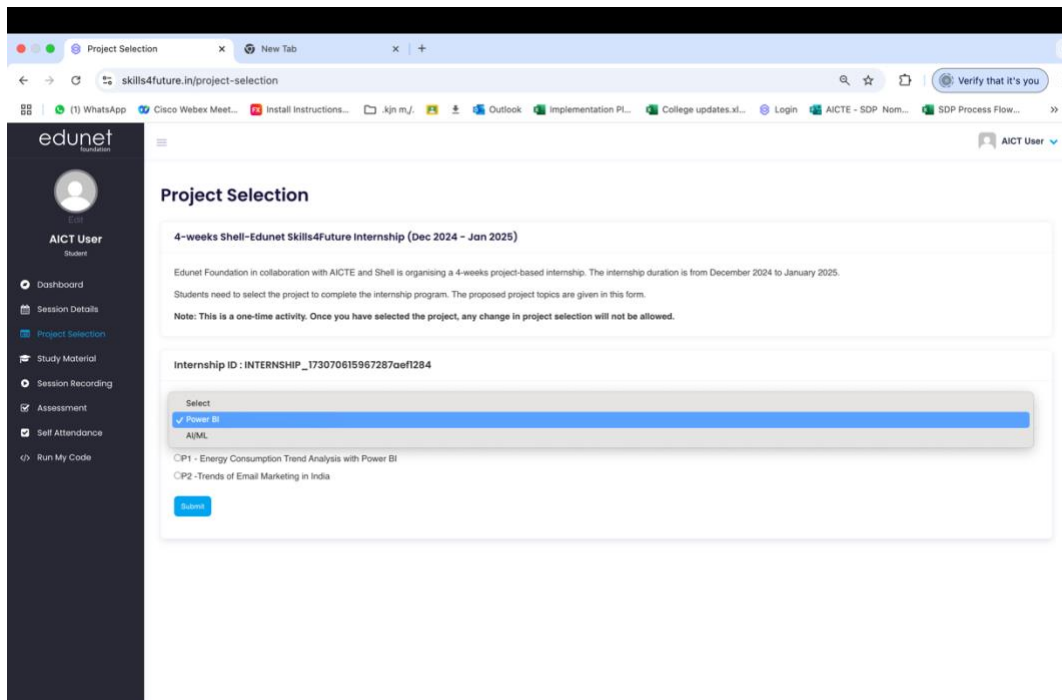
2. Please click on login and enter  
**Username:** Registered AICTE Email ID  
**Password:** Test@1234  
Enter Captcha and Click on “**Login**” Button



3. When you login into the site, you will see the AICTE Dashboard:



4. Please click on “**Project Selection**” tab; you can select either from Power BI and AI/ML:



5. When you select Power BI, then you will see the list the projects:

The screenshot shows a web browser window with the URL `skills4future.in/project-selection`. The page is titled "Project Selection" and is for a "4-weeks Shell-Edunet Skills4Future Internship (Dec 2024 - Jan 2025)". The user is logged in as "AICT User". The left sidebar contains a menu with options: Dashboard, Session Details, Project Selection (highlighted), Study Material, Session Recording, Assessment, Self Attendance, and Run My Code. The main content area displays the following information:

- 4-weeks Shell-Edunet Skills4Future Internship (Dec 2024 - Jan 2025)**
- Edunet Foundation in collaboration with AICTE and Shell is organising a 4-weeks project-based internship. The internship duration is from December 2024 to January 2025.
- Students need to select the project to complete the internship program. The proposed project topics are given in this form.
- Note: This is a one-time activity. Once you have selected the project, any change in project selection will not be allowed.**
- Internship ID : INTERNSHIP\_T73070615967287aef1284**
- Project**  
Power BI
- Please select your Project title for Internship :**
  - ☐ P1 - Energy Consumption Trend Analysis with Power BI
  - ☐ P2 -Trends of Email Marketing in India
- Submit** button

6. When you select AI/ML, then you will see the list the projects:

The screenshot shows the same web browser window as before, but the project selection has changed to "AI/ML". The main content area displays the following information:

- 4-weeks Shell-Edunet Skills4Future Internship (Dec 2024 - Jan 2025)**
- Edunet Foundation in collaboration with AICTE and Shell is organising a 4-weeks project-based internship. The internship duration is from December 2024 to January 2025.
- Students need to select the project to complete the internship program. The proposed project topics are given in this form.
- Note: This is a one-time activity. Once you have selected the project, any change in project selection will not be allowed.**
- Internship ID : INTERNSHIP\_T73070615967287aef1284**
- Select**  
Power BI  
**✓ AI/ML**
- Please select your Project title for Internship :**
  - ☐ P3 -Implementation of Chatbot using NLP
  - ☐ P4 -Plant Disease Detection System for Sustainable Agriculture
  - ☐ P5 -Prediction of Disease Outbreaks
- Submit** button

7. Please select one project either from Power BI or AI/ML ;

Project Selection

4-weeks Shell-Edunet Skills4Future Internship (Dec 2024 - Jan 2025)

Edunet Foundation in collaboration with AICTE and Shell is organising a 4-weeks project-based internship. The internship duration is from December 2024 to January 2025.

Students need to select the project to complete the internship program. The proposed project topics are given in this form.

Note: This is a one-time activity. Once you have selected the project, any change in project selection will not be allowed.

Internship ID : INTERNSHIP\_173070615967287oef1284

Project

AI/ML

Please select your Project title for Internship :

☐ P3 -Implementation of Chatbot using NLP

☐ P4 -Plant Disease Detection System for Sustainable Agriculture

☒ P5 -Prediction of Disease Outbreaks

Submit

8. Please click on “Submit” button;

Project Selection

Project selected successfully!

4-weeks Shell-Edunet Skills4Future Internship (Dec 2024 - Jan 2025)

Edunet Foundation in collaboration with AICTE and Shell is organising a 4-weeks project-based internship. The internship duration is from December 2024 to January 2025.

Students need to select the project to complete the internship program. The proposed project topics are given in this form.

Note: This is a one-time activity. Once you have selected the project, any change in project selection will not be allowed.

Internship ID : INTERNSHIP\_173070615967287oef1284

Project

AI/ML

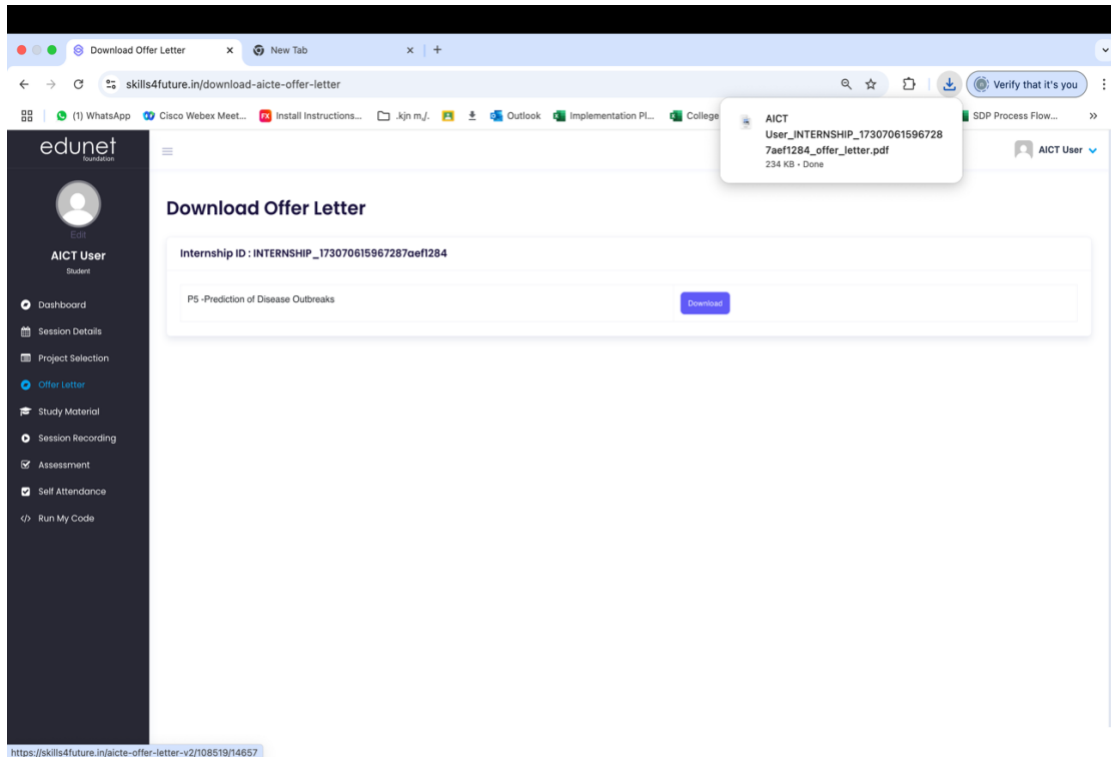
Please select your Project title for Internship :

☐ P3 -Implementation of Chatbot using NLP

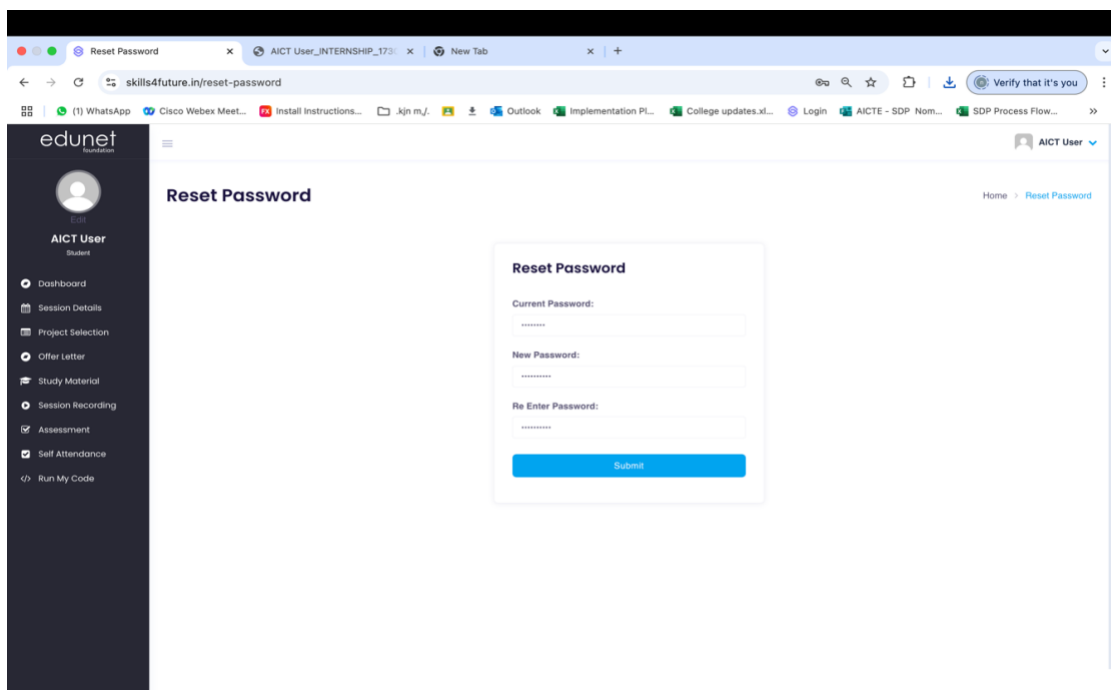
☐ P4 -Plant Disease Detection System for Sustainable Agriculture

☐ P5 -Prediction of Disease Outbreaks

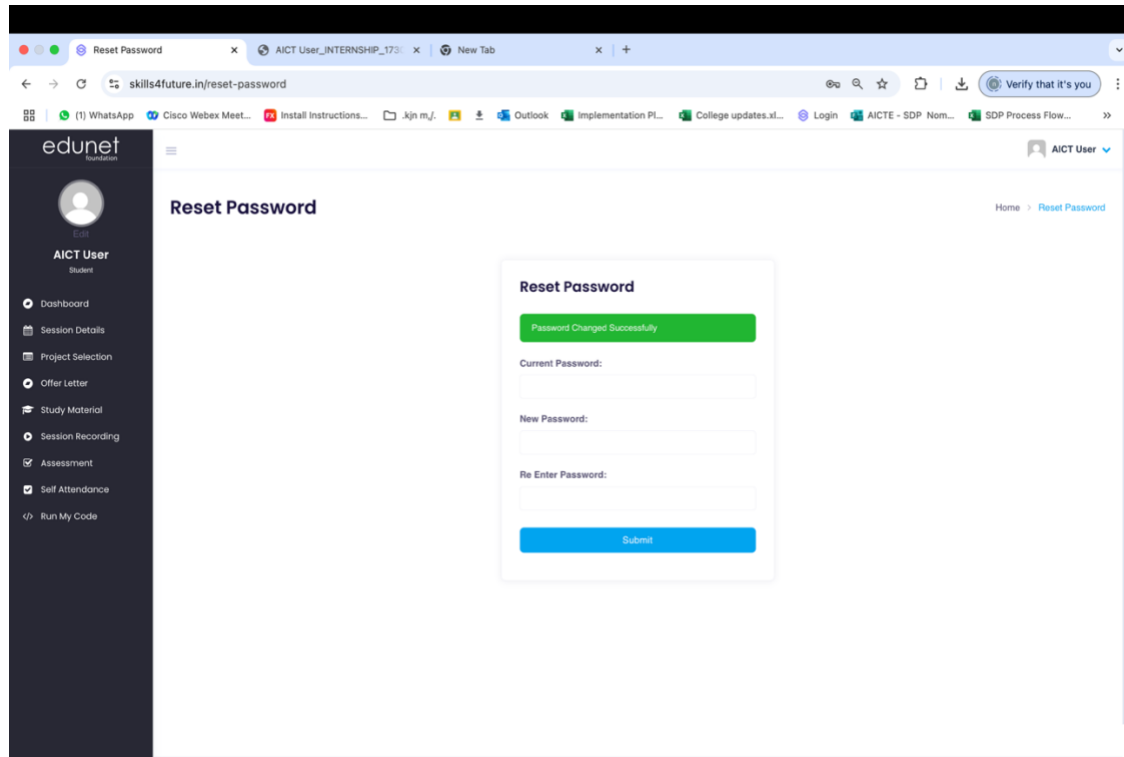
9. Please click on **“Offer Letter”** Tab, then click on **“Download”** and you will get your offer letter downloaded;



10. When you click on **“Self Attendance”** tab, you will get the **“Reset Password”** window;



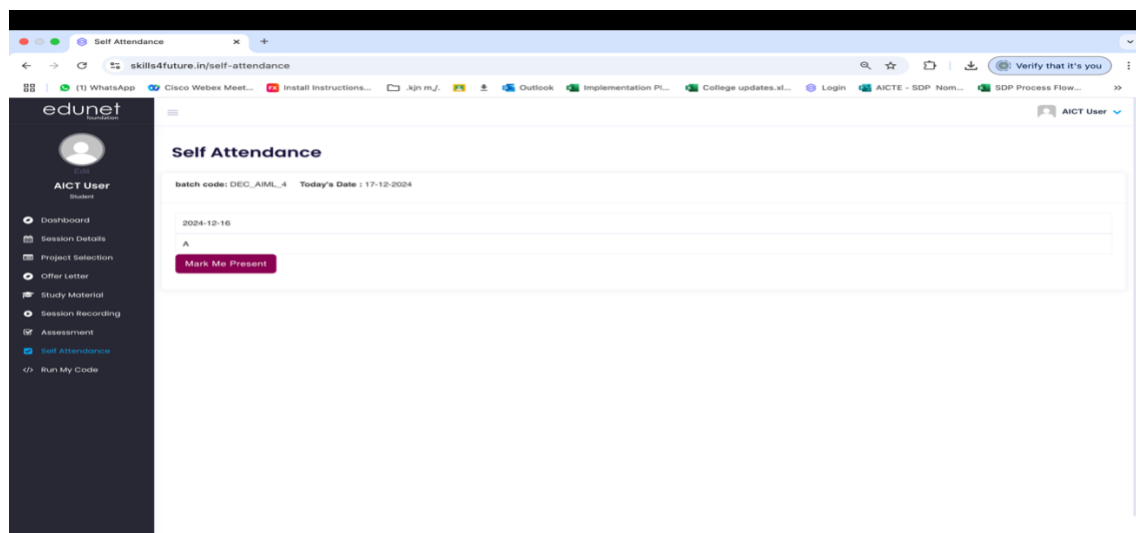
11. After setting up the new password, then you will get the notification that **“Password Changed Successfully”**;



The screenshot shows a web browser window with the URL `skills4future.in/reset-password`. The page is titled "Reset Password" and features a sidebar on the left with the "edunet" logo and a user profile for "AICT User" (Student). The sidebar menu includes options like Dashboard, Session Details, Project Selection, Offer Letter, Study Material, Session Recording, Assessment, Self Attendance, and Run My Code. The main content area displays a "Reset Password" form with a green notification bar at the top stating "Password Changed Successfully". Below this, there are three input fields labeled "Current Password:", "New Password:", and "Re Enter Password:", followed by a blue "Submit" button. The top right of the page shows the user's name "AICT User" and a dropdown arrow.

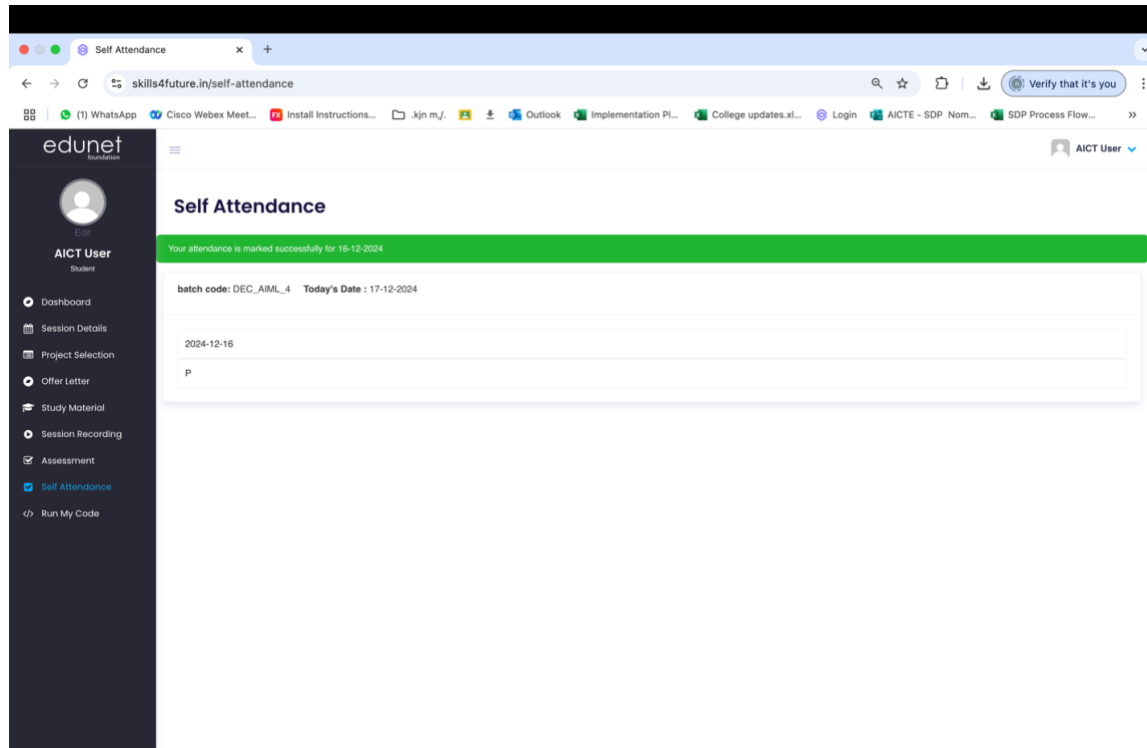
12. Please click “Self Attendance” tab, then you will see the tab as **“Mark Me Present”**;

**Note:** Attendance window will open for 24 hours. (For ex. Session timing: 18<sup>th</sup> Dec 2024, 5.30 PM, then you can mark your attendance by 19<sup>th</sup> Dec 2024, 5.30 PM)

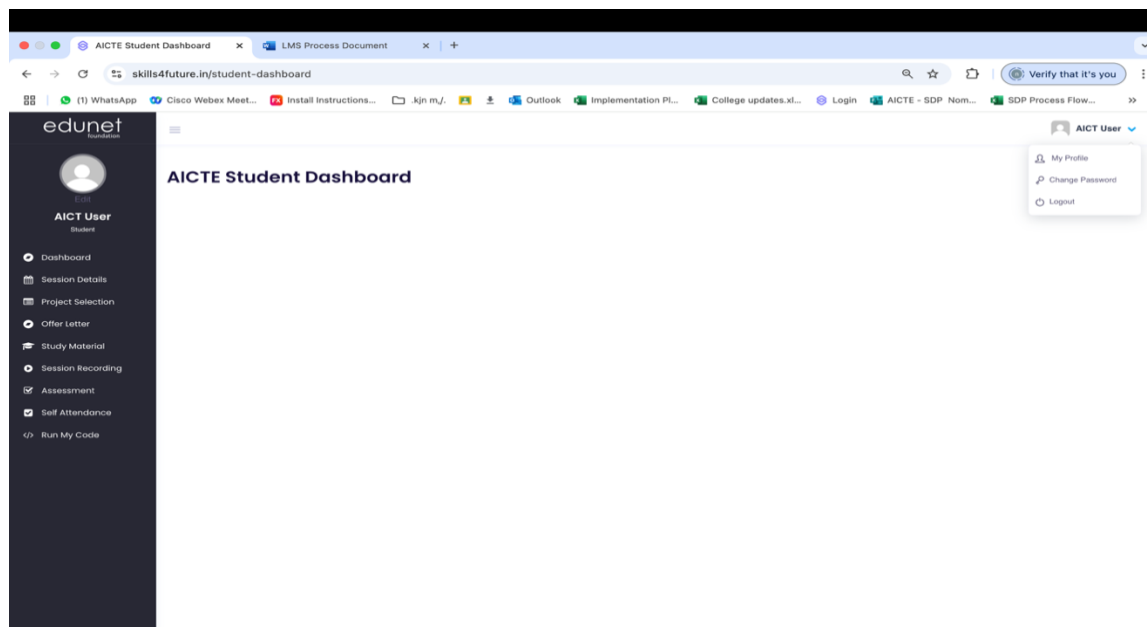


The screenshot shows a web browser window with the URL `skills4future.in/self-attendance`. The page is titled "Self Attendance" and features the same sidebar as the previous screenshot. The main content area displays the "Self Attendance" form. At the top, it shows "batch code: DEC\_AIRL\_4" and "Today's Date : 17-12-2024". Below this, there is a date input field showing "2024-12-16" and a time input field showing "A". A prominent red button labeled "Mark Me Present" is visible. The top right of the page shows the user's name "AICT User" and a dropdown arrow.

13. Once you click on “ **Mark Me Present**” tab, then “**your attendance is successfully marked**” notification will come;



14. Please click on the icon at the right side, you will get “**My Profile**” tab;



15. Once you click on “My Profile” tab, you can update your profile and click on “**Submit**”.

The screenshot shows a web browser window with the URL `skills4future.in/aicte-profile`. The page is titled "Student Profile" and is part of the "edunet" portal. On the left, there is a sidebar with a user profile icon and the text "AICT User Student". Below this, a list of navigation items is shown: Dashboard, Session Details, Project Selection, Offer Letter, Study Material, Session Recording, Assessment, Self Attendance, and Run My Code. The main content area is titled "Student Profile" and contains two sections: "Basic Details" and "Education Qualifications".

**Basic Details**

Full Name *	AICTE Internship Student Registration ID *
AICT User	AICTID2343486
AICTE Internship ID *	Email Address *
INTERNSHIP_173070615967287ae1284	fsod485257@pokeline.com
Mobile Number *	Date of Birth *
7888987801	dd/mm/yyyy
Gender *	
Select	

**Education Qualifications**

College Name *	College State *
TEST College	TEST State
College District *	Degree *
TEST Dist	Engineering
Course Name *	Specialization/Stream *
ITI	Engineering
Graduation Year *	Annual Family Income
Select	Less than 2 lakhs per annum

At the bottom left of the form, there is a red "Submit" button. At the bottom right, there is a blue chat icon with the letter "T".

**Thank you for registering on LMS for AICTE Internship!!!**