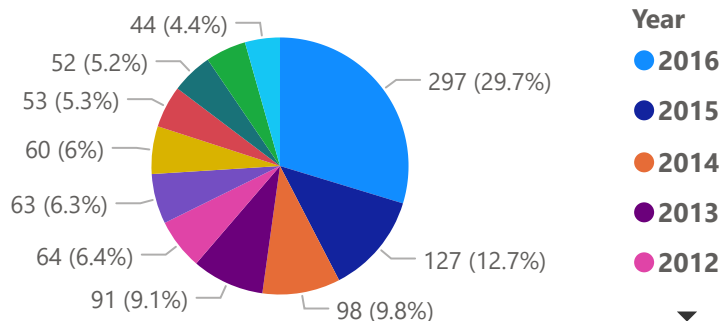
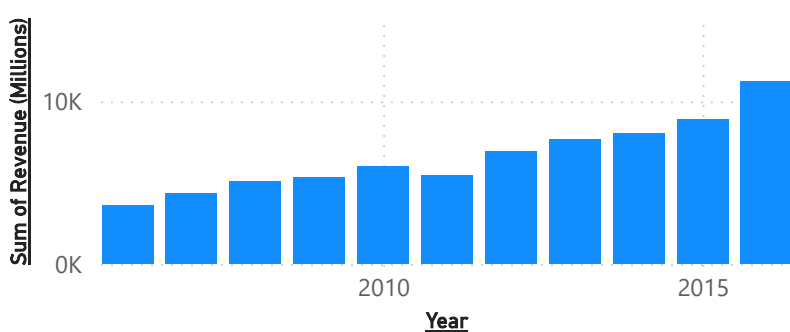


# 1. Movie Overview & Time Trends

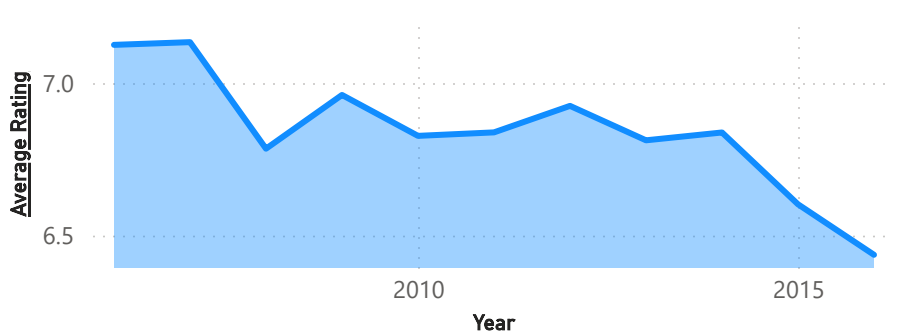
Count of Title by Year



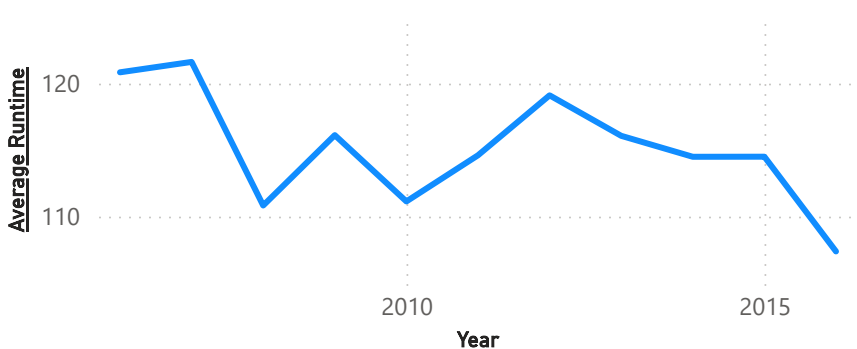
Sum of Revenue (Millions) by Year



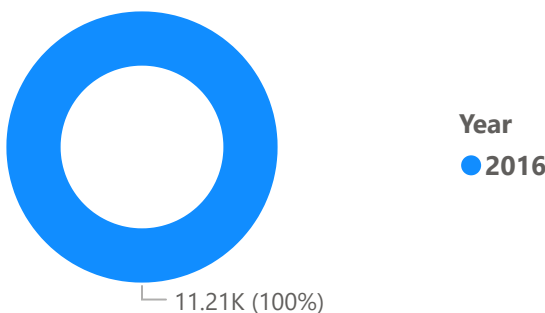
Average Rating by Year



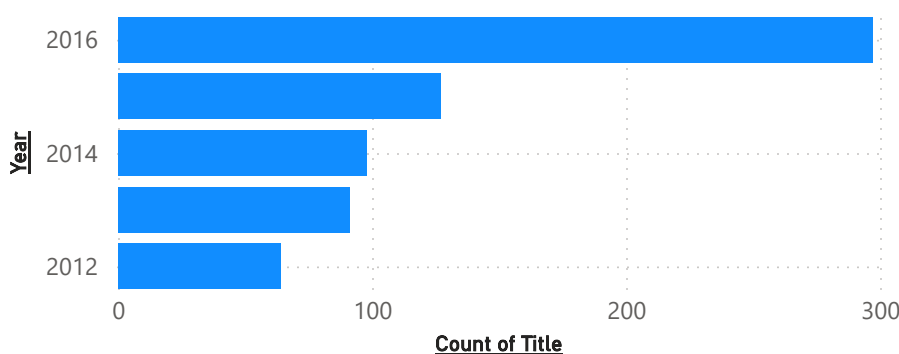
Average Runtime by Year



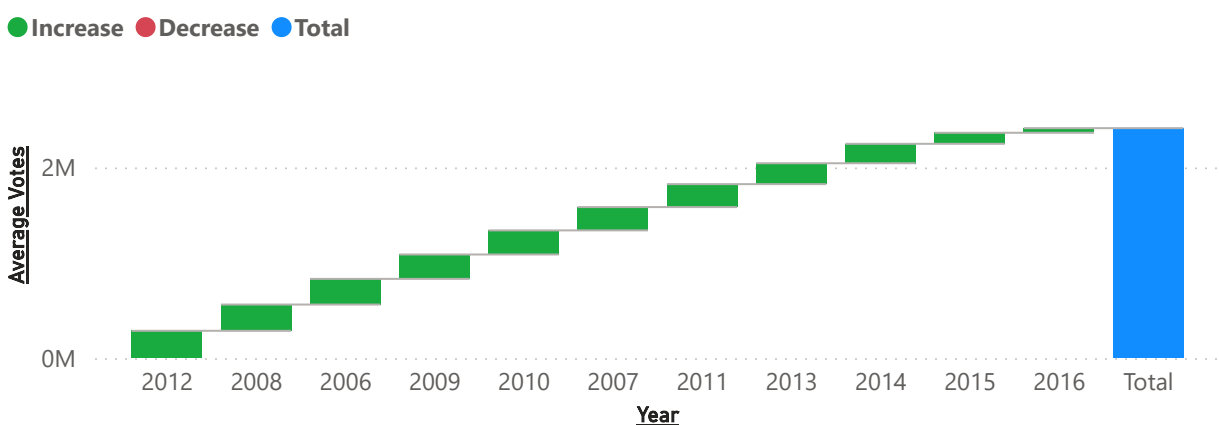
Total Revenue by Year



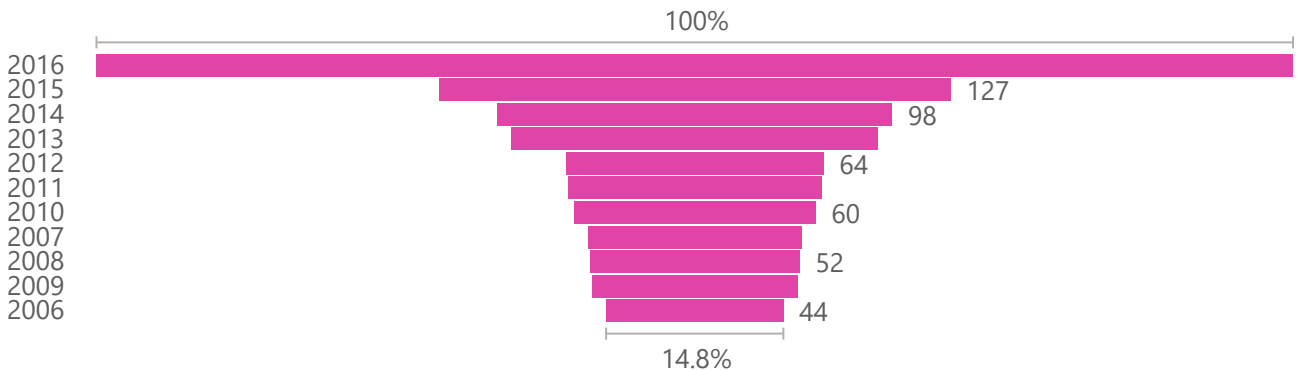
Count of Title by Year



Average Votes by Year

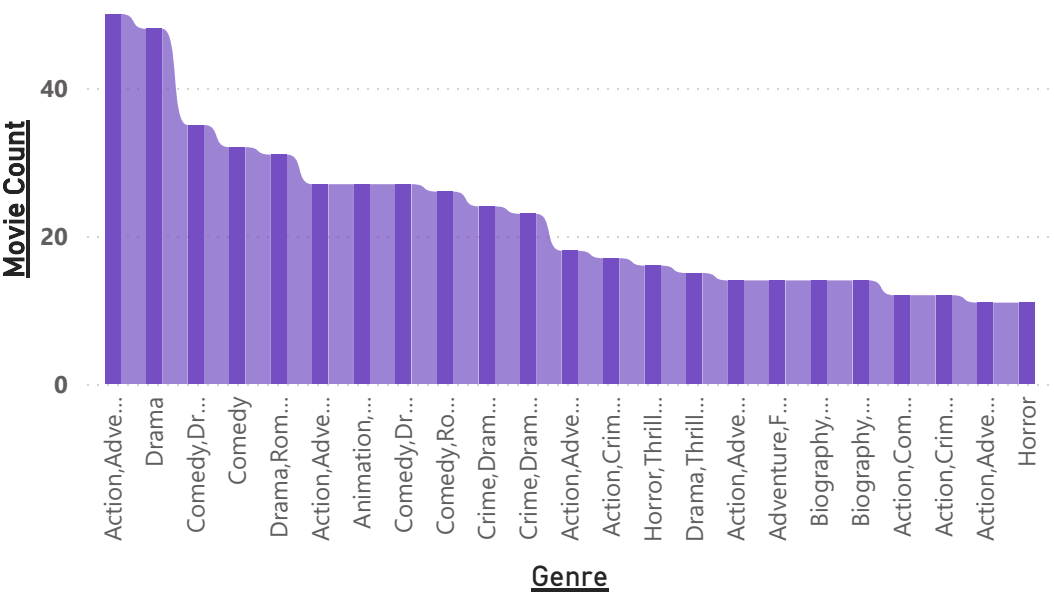


Total Movies, Total Revenue, Average Runtime and Average Rating by Year

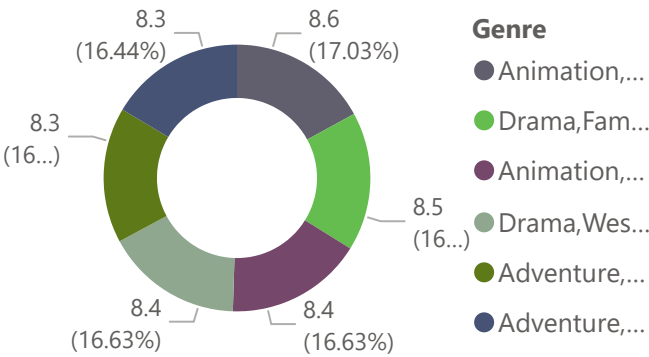


## 2. Genre & Rating Analysis

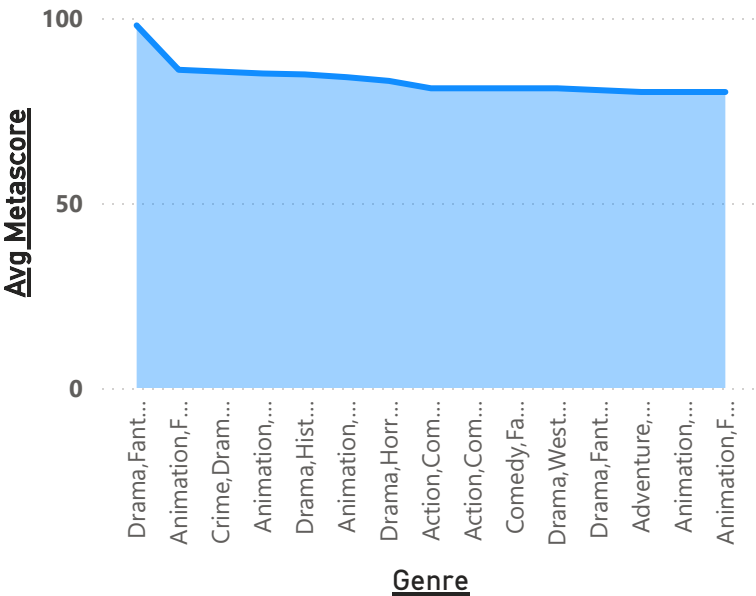
Movie Count by Genre



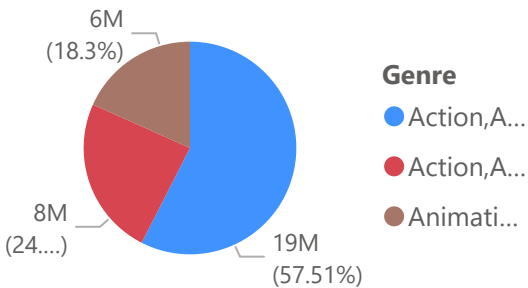
Top 5 Genres by Avg. Rating



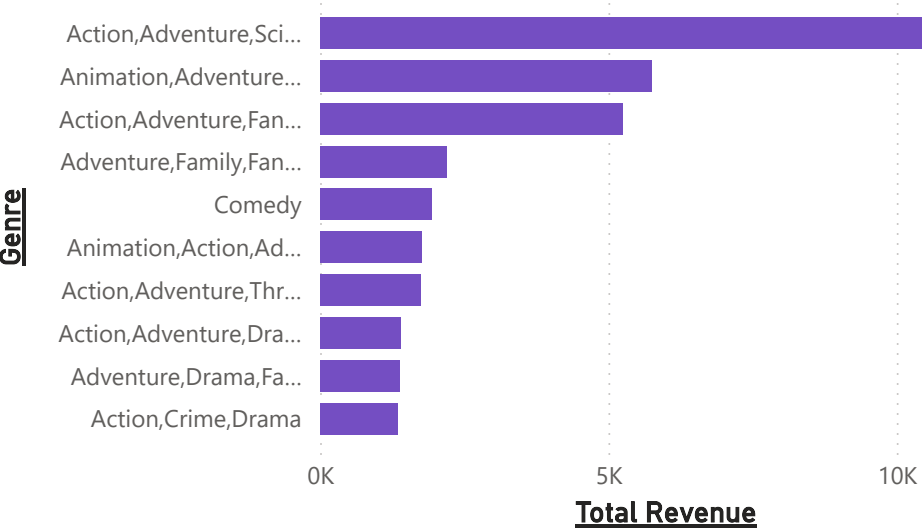
Avg Metascore by Genre



Top 3 Genres by Votes



Total Revenue by Genre

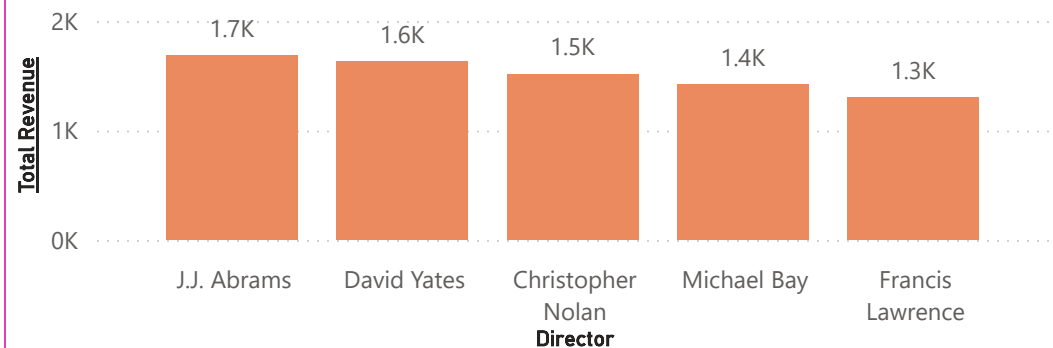


Lists genres with their average Metascore and number of movies.

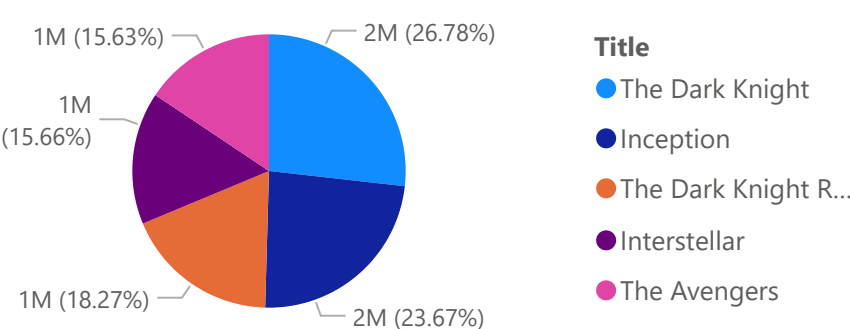
Genre	Average of Metascore	Count of Genre
Drama,Fantasy,War	98.00	1
Animation,Fantasy	86.00	1
Crime,Drama,History	85.50	2
Animation,Comedy,Drama	85.00	1
Drama,History,Thriller	84.75	4
Animation,Adventure,Family	84.00	2
Drama,Horror,Musical	83.00	1
Action,Comedy,Mystery	81.00	1
Action,Comedy,Sci-Fi	81.00	1
Comedy,Fantasy,Romance	81.00	1
Total	58.99	1000

# 3. Top Performers & Box Office Insights

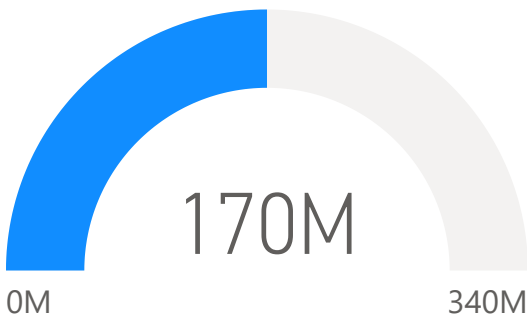
Top 5 Directors by Revenue



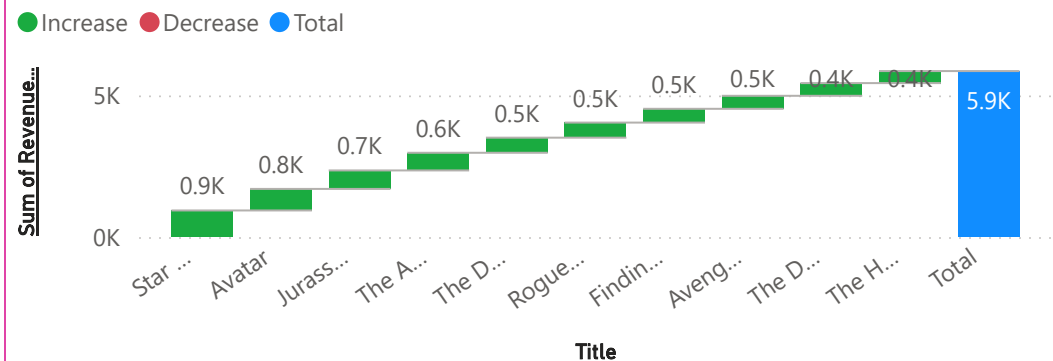
Top 5 Movies by Votes



Total Votes Casted



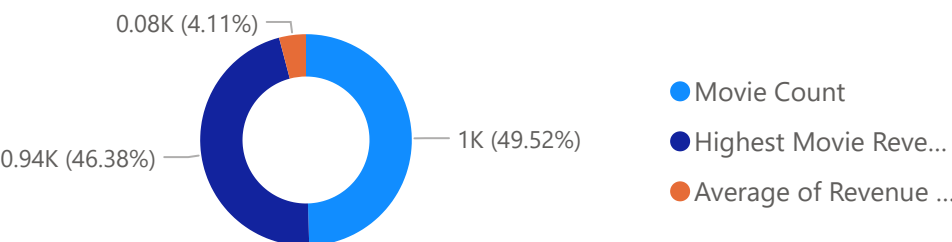
Sum of Revenue (Millions) by Title



Show Top 10 items by Revenue (Millions).

Title	Sum of Rating	Sum of Revenue (Millions)
Avatar	7.80	760.51
Avengers: Age of Ultron	7.40	458.99
Finding Dory	7.40	486.29
Jurassic World	7.00	652.18
Rogue One	7.90	532.17
Star Wars: Episode VII - The Force Awakens	8.10	936.63
Total	78.80	5,856.15

Movie Count, Highest Movie Revenue, Average of Revenue (Millions) and Count of Actors



Genre

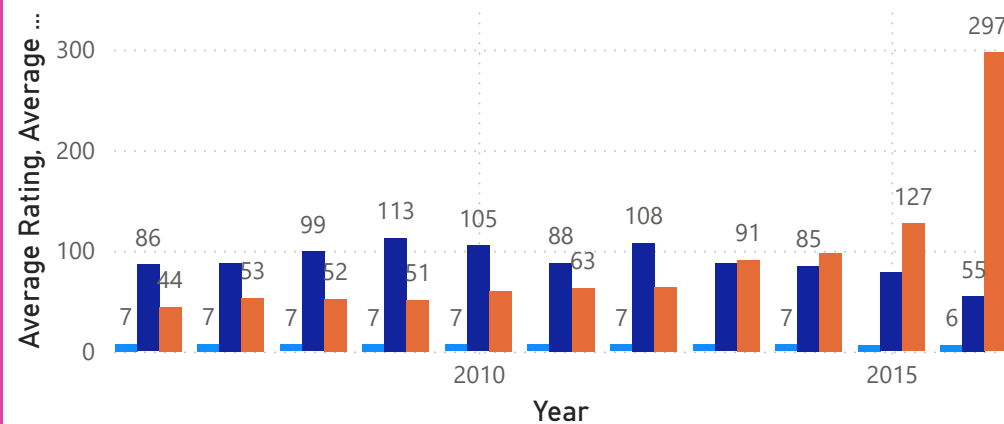
Action	Action,Adventure,...	Action,Adventure,...	Action,Adventure,...	Action,Comedy
Action,Adventure	Action,Adventure,...	Action,Adventure,...	Action,Adventure,...	Action,Comedy,Cri...
Action,Adventure,...	Action,Adventure,...	Action,Adventure,...	Action,Biography,...	Action,Comedy,Dr...
Action,Adventure,...	Action,Adventure,...	Action,Adventure,...	Action,Biography,...	Action,Comedy,Fa...

# 4. Correlation & Advanced Metrics

Year	Total Revenue	Average Rating	Total Votes	Average Runtime
2007	4,306.23	7.13	12949545	121.62
2006	3,624.46	7.13	11848758	120.84
2012	6,910.29	6.93	18254470	119.11
2009	5,292.26	6.96	13044813	116.12
2013	7,666.72	6.81	19933518	116.07
2011	5,431.96	6.84	15169789	114.60
2015	8,854.12	6.60	14697230	114.50
2014	7,997.40	6.84	19985162	114.49
2010	5,989.65	6.83	15166939	111.13
2008	5,053.22	6.78	14326280	110.83
2016	11,211.65	6.44	14431751	107.37
Total	72,337.96	6.72	169808255	113.17

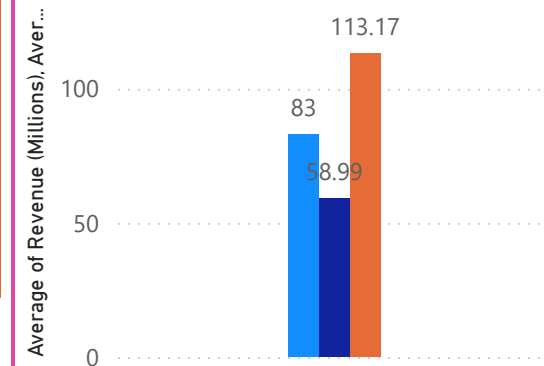
## Average Rating, Average of Revenue (Millions) and Movie Count by Year

● Average Rating ● Average of Revenue (Millions) ● Movie Count



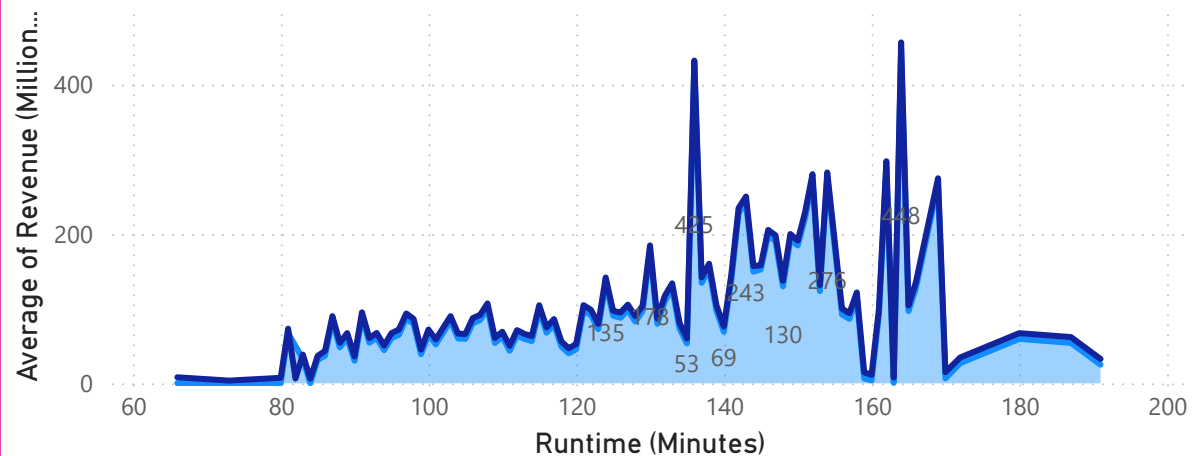
## Average of Revenue (Millions), Average of Metascore and Average...

● Average of ... ● Average ... ● Average ...



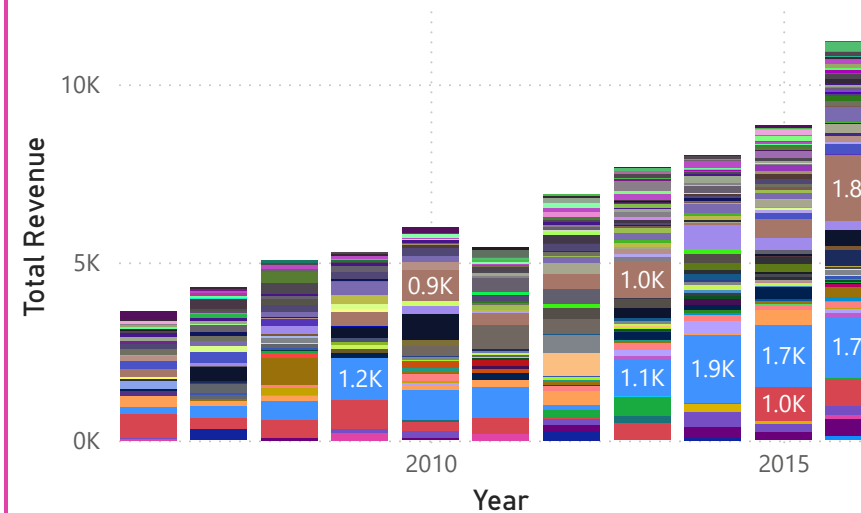
## Average of Revenue (Millions) and Average of Rating by Runtime (Minutes)

● Average of Revenue (Millions) ● Average of Rating



## Total Revenue by Year and Genre

Genre ● Action ● Action,... ● Action,... ● Action,... ● Action,...



## Year

2006	2012
2007	2013
2008	2014
2009	2015
2010	2016
2011	