



Specialty G...

- ☐ Blood
- ☐ Bones
- ☐ Brain
- ☐ Cancer
- ☐ Child Care
- ☐ Cosmetic
- ☐ Dental

Average

Median

Total

Adult

Child

Dashboard of Patient's Waiting List

Dashboard

Details

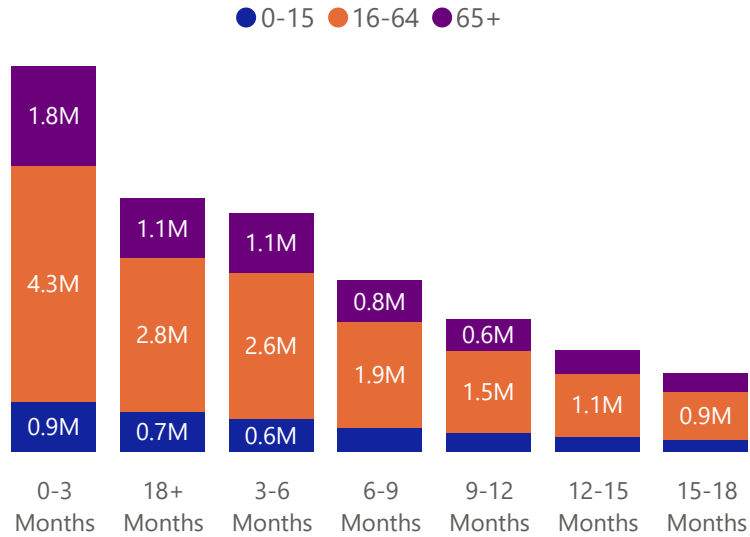
709K

Latest Month Wait List

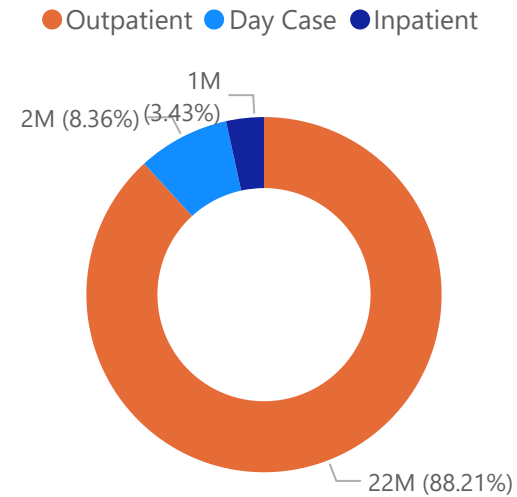
640K

PY Latest Month Waiting List

Time Band & Age Profile Analysis



Case Split



Top 5 Speciality

[Dermatology](#)

1752316

Total/Average/Median Wait List

[General Surgery](#)

1795083

Total/Average/Median Wait List

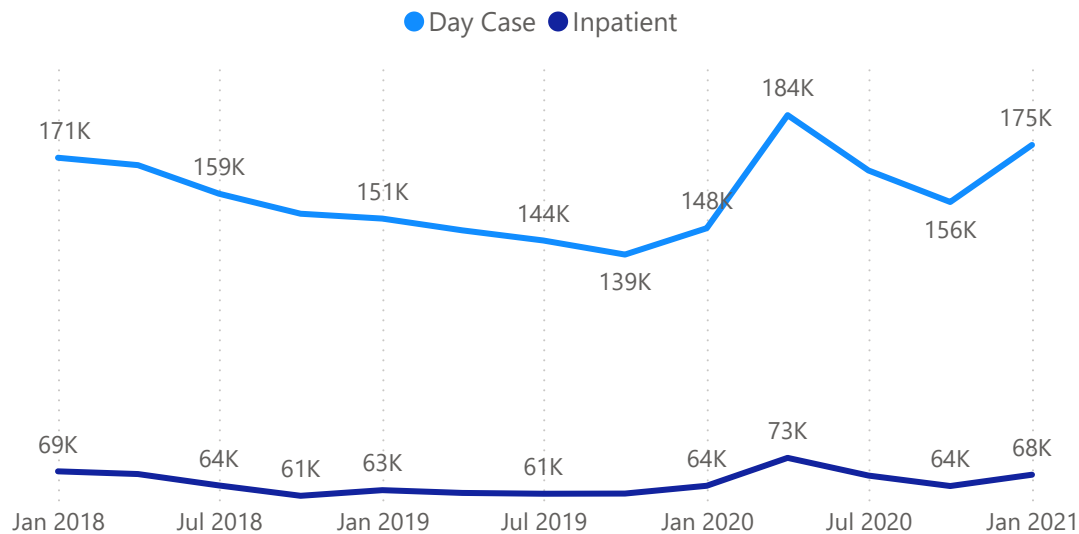
[Ophthalmology](#)

2018380

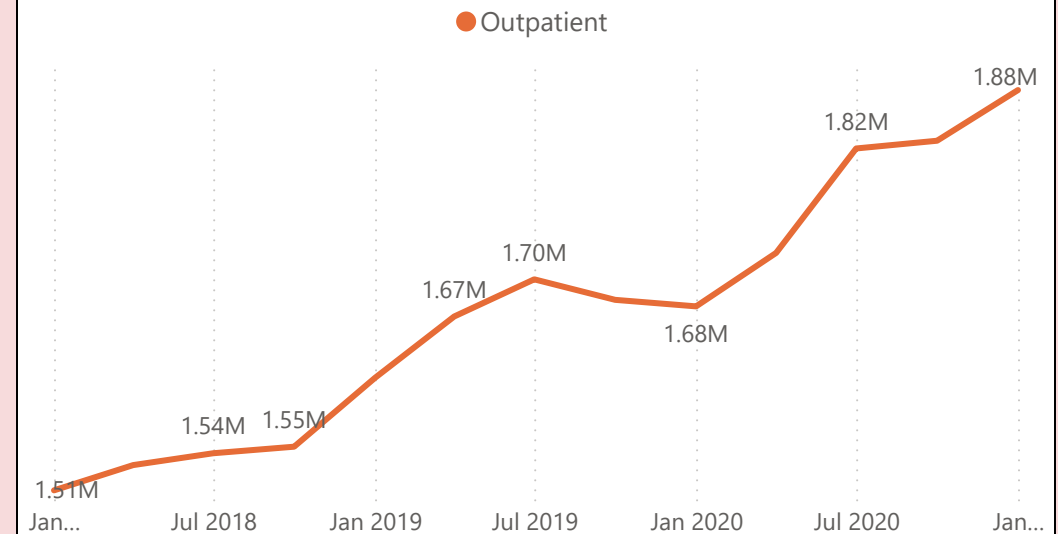
Total/Average/Median Wait List

[Orthopaedics](#)

Daily Trend - Inpatients & Day Cases



Daily Trend - Outpatients





Dashboard of Patient's Waiting List

Dashboard

Details

Date

1/31/2018

3/31/2021

Specialty G...

- ☐ Blood
- ☐ Bones
- ☐ Brain
- ☐ Cancer
- ☐ Child Care
- ☐ Cosmetic
- ☐ Dental

Average

Median

Total

Adult

Child

Year	Blood	Bones	Brain	Cancer	Child Care	Cosmetic	Dental	Digestive	ENT	Eyes	General	Genes	h
2018	73448	1085301	327851	4470	194455	232718	67884	150509	949228	616379	957922	27925	
Qtr 1	17656	270515	82902	1204	48825	59306	17872	37696	242496	154867	237799	6103	
January	6059	90280	27777	397	16306	20104	5858	12478	81556	51369	78991	2027	
February	5768	90034	27372	406	16144	19701	5982	12555	80002	51488	78772	2050	
March	5829	90201	27753	401	16375	19501	6032	12663	80938	52010	80036	2026	
Qtr 2	18095	270736	81950	1040	50002	57859	17361	37793	240494	157834	240490	6611	
April	6000	90042	27557	387	16609	19258	6133	12590	81253	51998	79336	2096	
May	6133	90699	27565	334	16753	19191	5656	12625	79752	53005	80709	2216	
June	5962	89995	26828	319	16640	19410	5572	12578	79489	52831	80445	2299	
Qtr 3	18747	269960	81481	1076	49452	58258	16277	37504	233862	153658	241023	7477	
July	6071	89745	26976	348	16509	19422	5580	12505	78464	51999	80324	2401	
August	6293	90070	27303	365	16446	19365	5316	12460	77780	50629	80877	2598	
September	6383	90145	27202	363	16497	19471	5381	12539	77618	51030	79822	2478	
Qtr 4	18950	274090	81518	1150	46176	57295	16374	37516	232376	150020	238610	7734	
October	6368	91327	27317	396	15941	19359	5441	12646	77582	50392	79901	2512	
November	6206	91444	27074	363	15114	19053	5476	12411	77238	49695	79656	2584	
December	6376	91319	27127	391	15121	18883	5457	12459	77556	49933	79053	2638	
2019	86174	1163752	358699	4715	177423	229632	64620	166905	976103	614622	1012051	29535	
Total	277814	3872550	1159509	16103	556832	769681	226216	551078	3164796	2018385	3461164	109024	