

Credit Card Transaction Report

Q4

Q3

Q2

Q1

Week_Start_Date

All

Total revenuee

55.3M

Total Transaction Amount

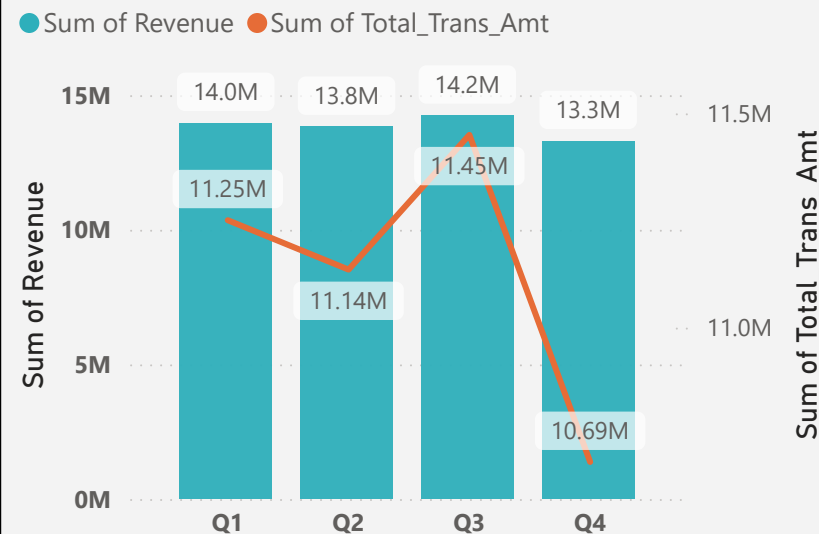
44.5M

Total Interest

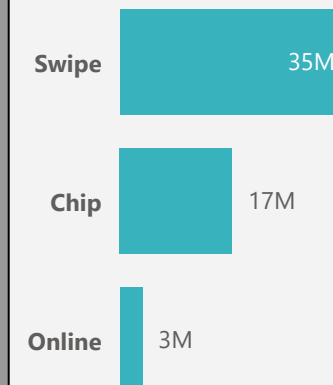
7.8M

Card_Category	Sum of Revenue	Sum of Total_Trans_Amt	Sum of Interest_Earned
Blue	46139398	36957875	6495888
Silver	5586332	4586746	812081
Gold	2454072	2024078	373784
Platinum	1135608	953314	161629
Total	55315410	44522013	7843382

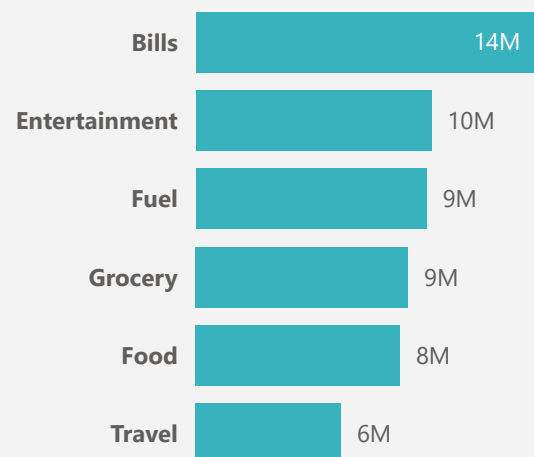
Revenue and Total_Trans_Amt by Qtr



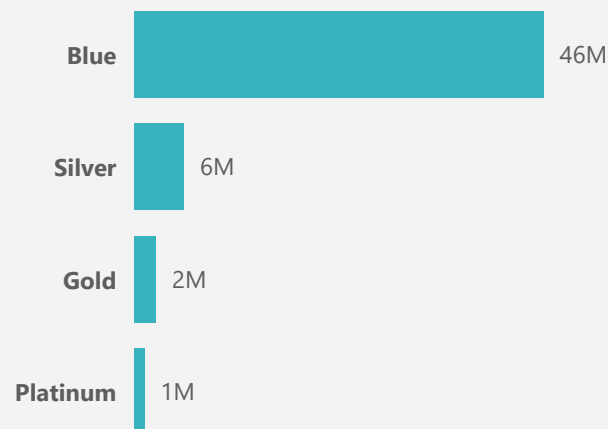
Revenue based on card used



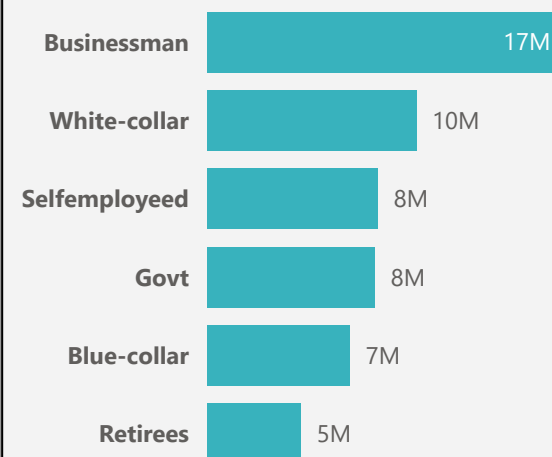
Revenue by Expendiure type



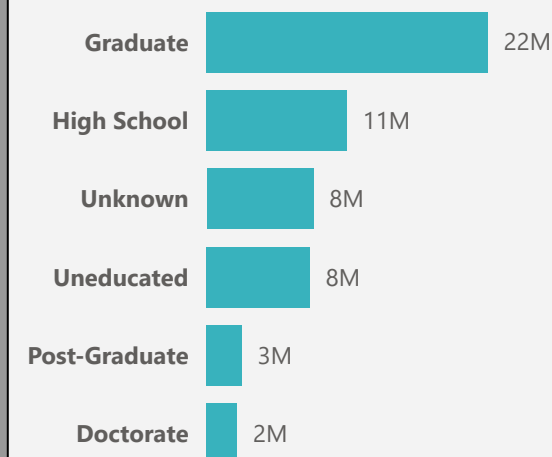
Revenue by card Category



Revenue by Customer_Job



Revenue by Education Level



Credit Card Customer Report

Total revenuee

55M

Avg Income

57K

CSS

3.19

Total Interest

8M

Q4

Q3

Q2

Q1

Week_Start_Date

All

M

30M

F

25M

Silver

Blue

Gold

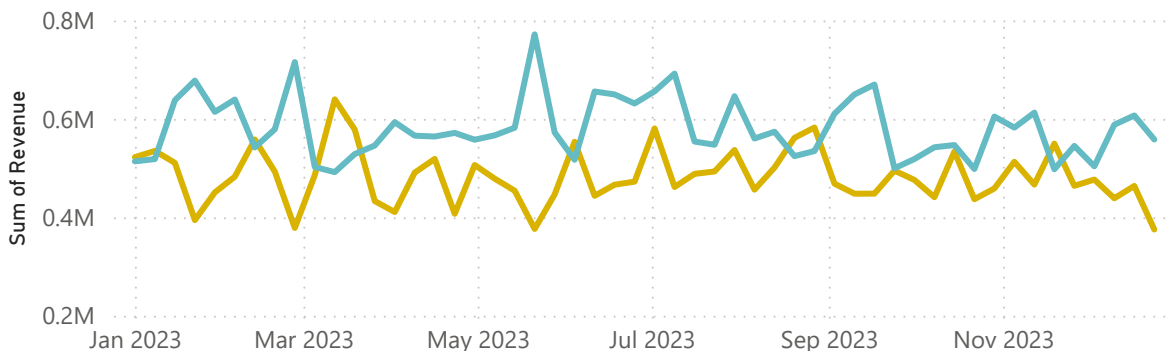
Platinum

Swipe

Online

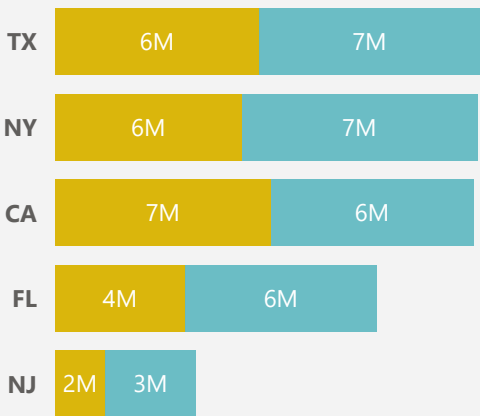
Chip

Revenue By Week

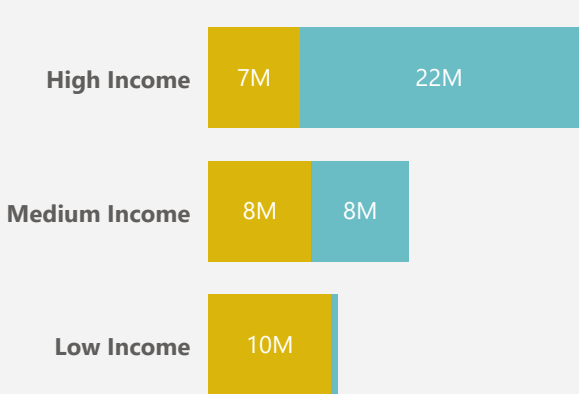


Customer_Job	Sum of Revenue	Sum of Income	Sum of Interest_Earned
Retirees	4535184	4,86,75,030	630359
Blue-collar	6904279	7,22,62,158	952801
Selfemployeed	8261758	7,53,13,288	1119742
Govt	8111701	8,87,73,989	1160016
White-collar	10114656	10,39,30,055	1441074
Total	55315410	57,59,14,439	7843382

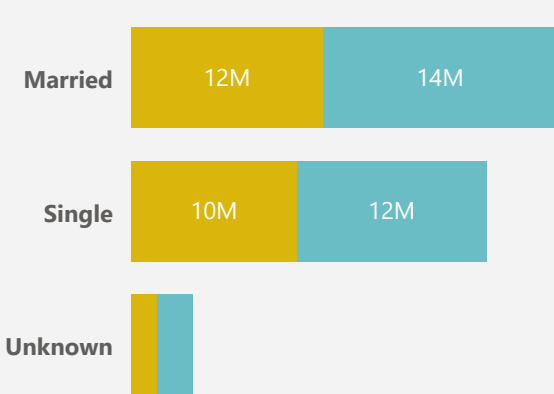
Revenue by State (top 5)



Revenue by Income Group



Revenue by Marital Status



Revenue by Age Group

