

ICIN Bank

Developer Details- Yash Mishra, FSD JG MARCH 2023 COHORT 3

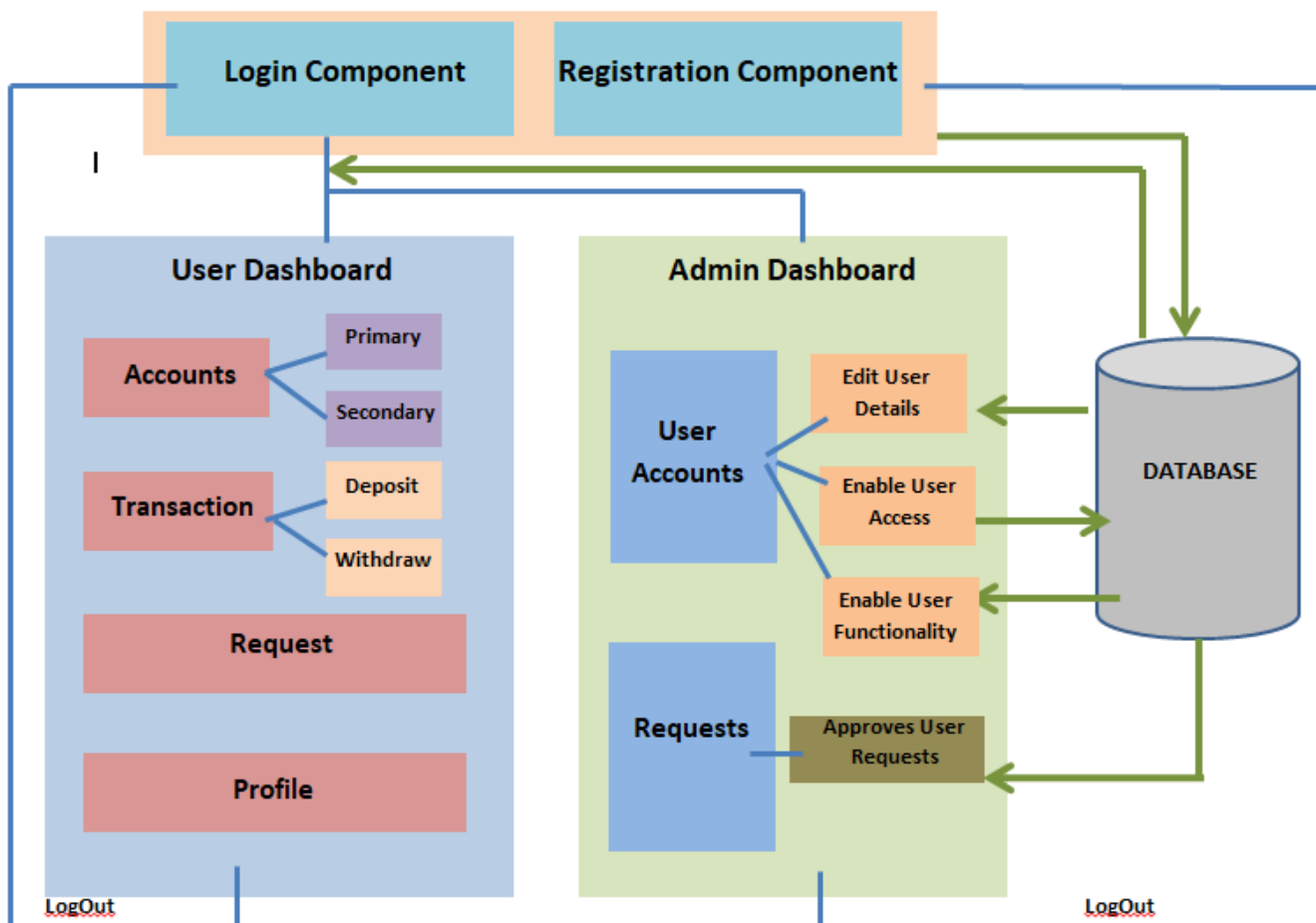
Total no. of Sprints- 3

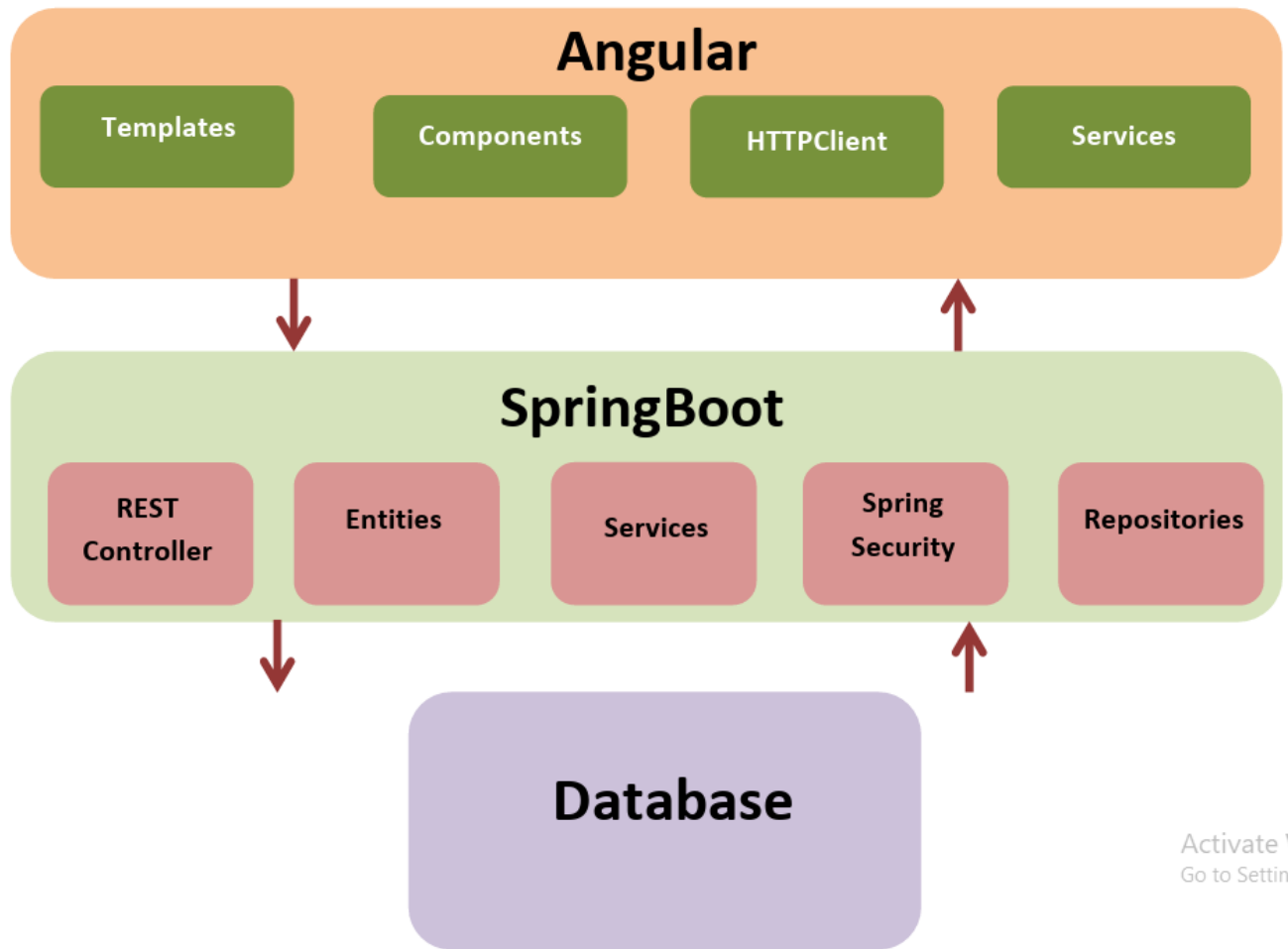
Sprint 1- Preparing work flow chart, Sprint Planning, Project developed using Spring tool Suit 4, adding basic functions such as Mysql Configuration, Entity Classes, Angular Project creation, Component/service/model Creation.

Sprint 2- Add Controller, Service Classes, Repository Classes, Util classes, Login Page Redirecting, Admin side Functions, form validations.

Sprint 3- User Side Implementations, request functionality, transaction history functionality, Exception Handling, Final tunings and checks, documentations.

Flow Chart-





Core concepts used-

SpringBoot , Spring MVC, Angular ,Angular Material, BootStap, HTML, CSS, TypeScript, JPA, SQL, Java And Java2EE Concepts

Features-

- 1- Each User Data is Stored in database,Any user can be made as an Admin just by changing a single value in database.
- 2- Admin can edit users and assign them to access to user functionality. Admin is also able to enable/disable a user, Admin is also able to view list of all the users with their details
- 3- Admin can also approve user request such as checkbook request.
- 4- User can Add and withdraw balance from his primary and secondary account.
- 5- User is also able to transfer funds to other users by entering their account number, and view all transaction history

User Interface

Accounts Page

Primary Balance ₹0.00

view Details

here we can see the transaction history in primary/secondary accounts

Saving Balance ₹0.00

view Details

Deposit

Go to Deposit

Withdrawal

Go to Withdrawal

Here User can add/withdraw amount from his Primary/Secondary Account balance

User Accounts Page

This is Admin Dashboard

UserName	FirstName	LastName	Email	ContactNo	PrimaryAccount	SecondaryAccount	LoginStatus	FunctionStatus	Action
aryan	Aryan	Mishra	aryan@gmail.com	9797979797	2983921085	7005783107	Enable	Enable	Edit
gyan	Gyanendra	Mishra	gy@gmail.com	9494949494	6574608367	666476083	Enable	Enable	Edit
yash	yash	mishra	yash@123	9898989898	4238755647	5361870336	Disable	Disable	Edit
aryan	aryan	msiihra	aryan@123	9898989898	5850609935	4988135132	Disable	Disable	Edit

Admin is able to change the Details, and give access to login and functionalities to user

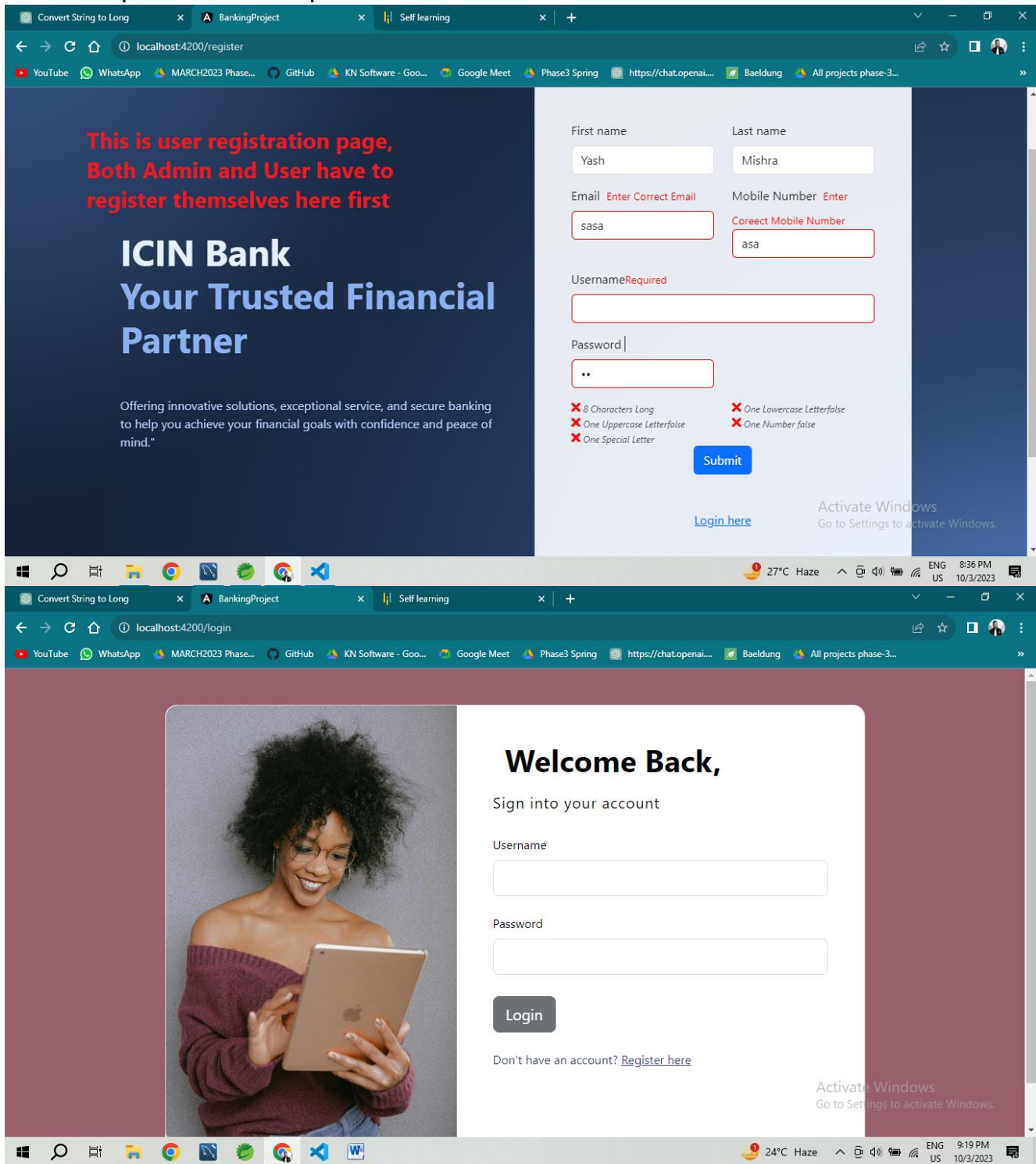
Every User is disabled first, Admin have to allow user to be able to login

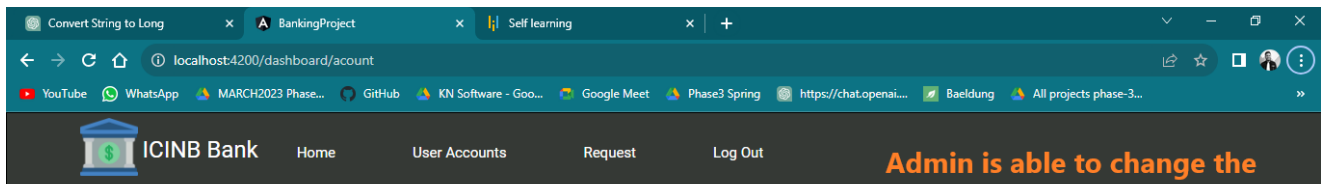
By Default every users functions are disabled, admin have to enable those first

USPs of this Application-

1. Ease of understanding.
2. Versatile Options for admin to explore and navigate through.
3. Will guide user through errors or exceptions by adding comment on console for what to do next.

4. Separate UI for user and admin.
5. Scope for future implementations.





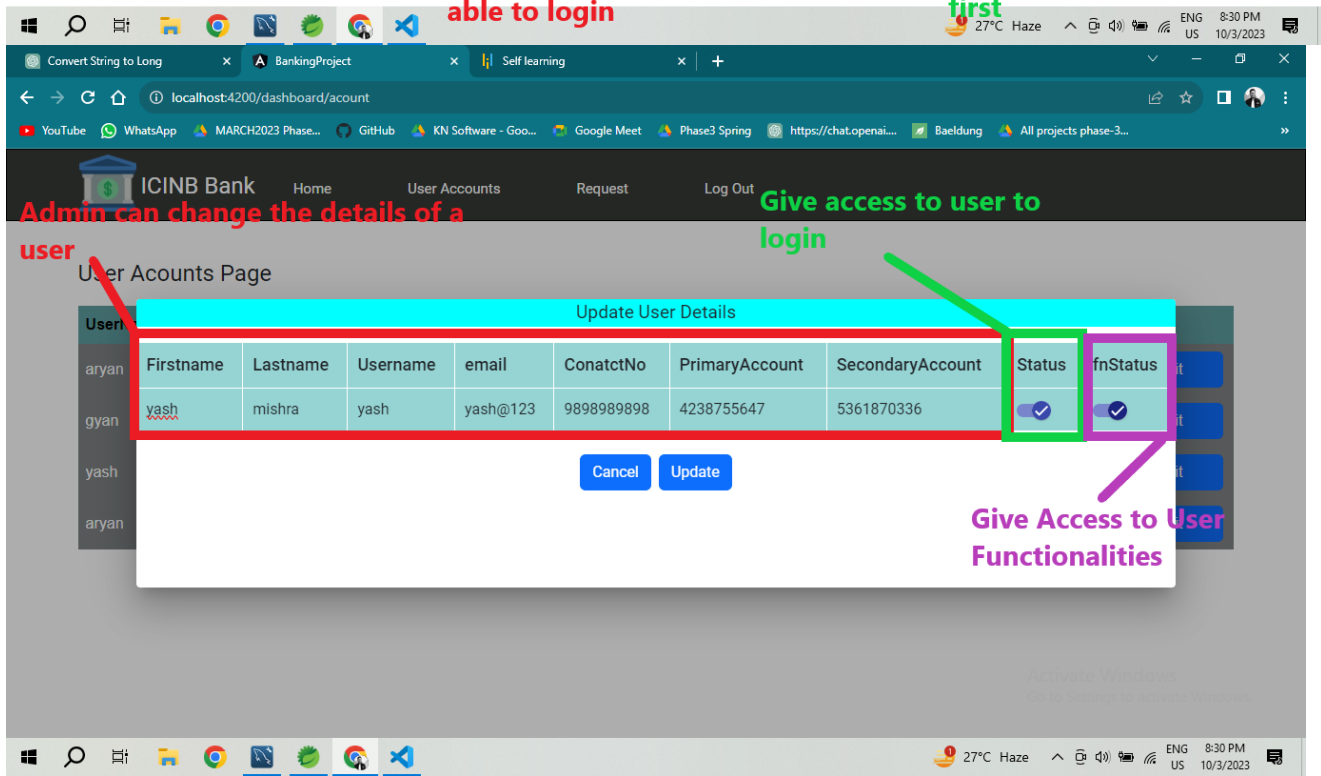
Admin is able to change the Details, and give access to login and functionalities to user

User Accounts Page This is Admin Dashboard

UserName	FirstName	LastName	Email	ContactNo	PrimaryAccount	SecondaryAccount	LoginStatus	FunctionStatus	Action
aryan	Aryan	Mishra	aryan@gmail.com	9797979797	2983921085	7005783107	Enable	Enable	<button>Edit</button>
gyan	Gyanendra	Mishra	gy@gmail.com	9494949494	6574608367	666476083	Enable	Enable	<button>Edit</button>
yash	yash	mishra	yash@123	9898989898	4238755647	5361870336	Disable	Disable	<button>Edit</button>
aryan	aryan	msiihra	aryan@123	9898989898	5850609935	4988135132	<button>Disable</button>	<button>Disable</button>	<button>Edit</button>

Every User is disabled first, Admin have to allow user to be able to login

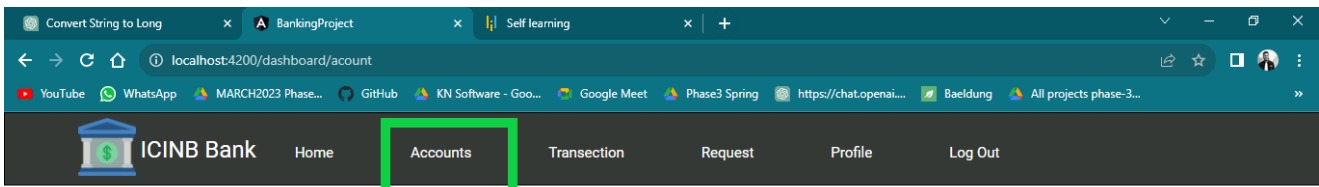
By Default every users functions are disabled, admin have to enable those first



Admin can change the details of a user

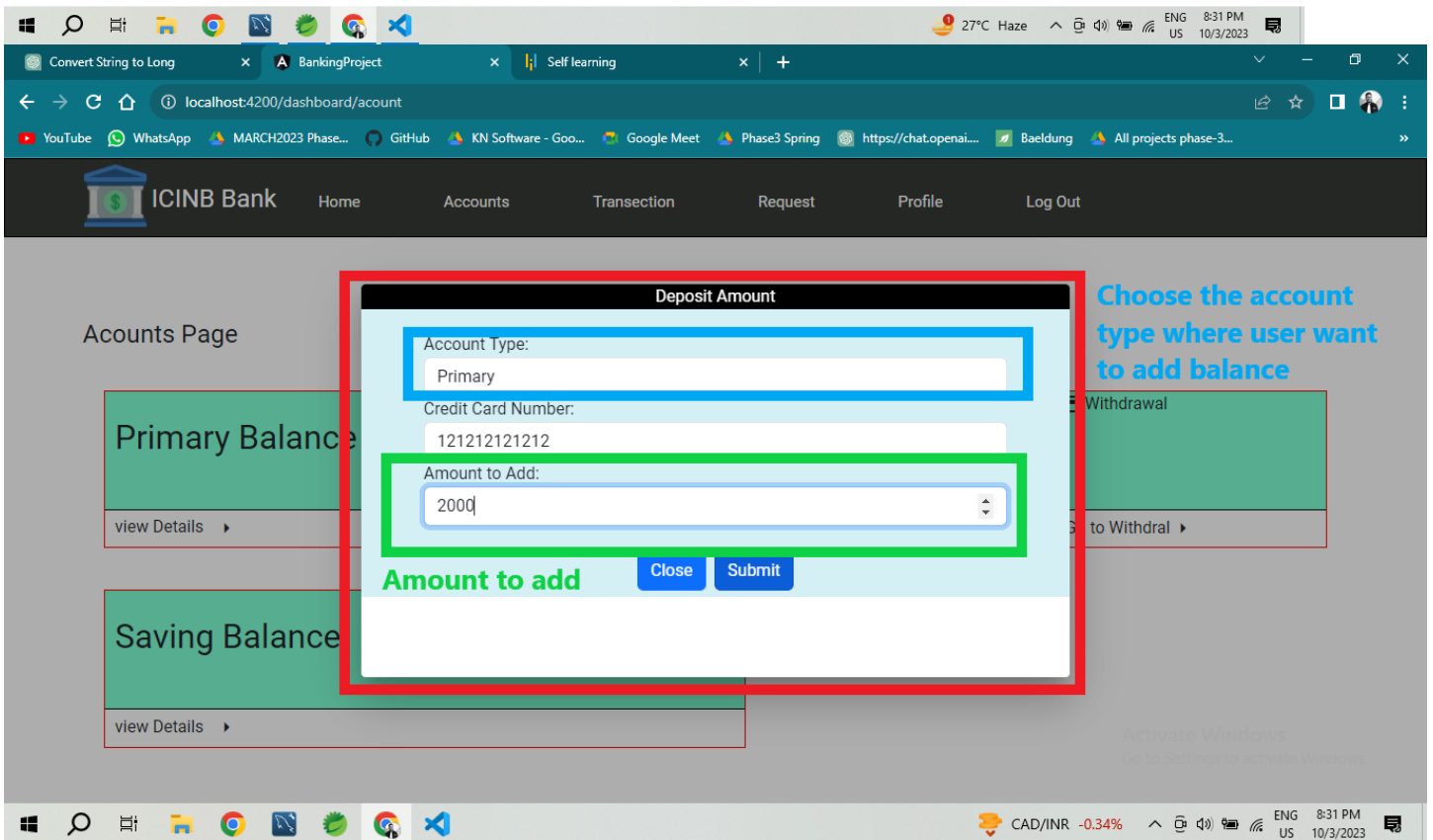
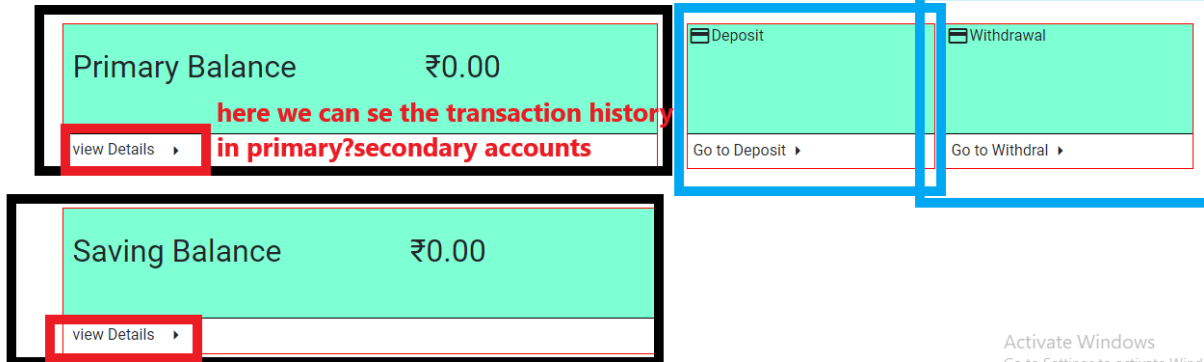
Give access to user to login

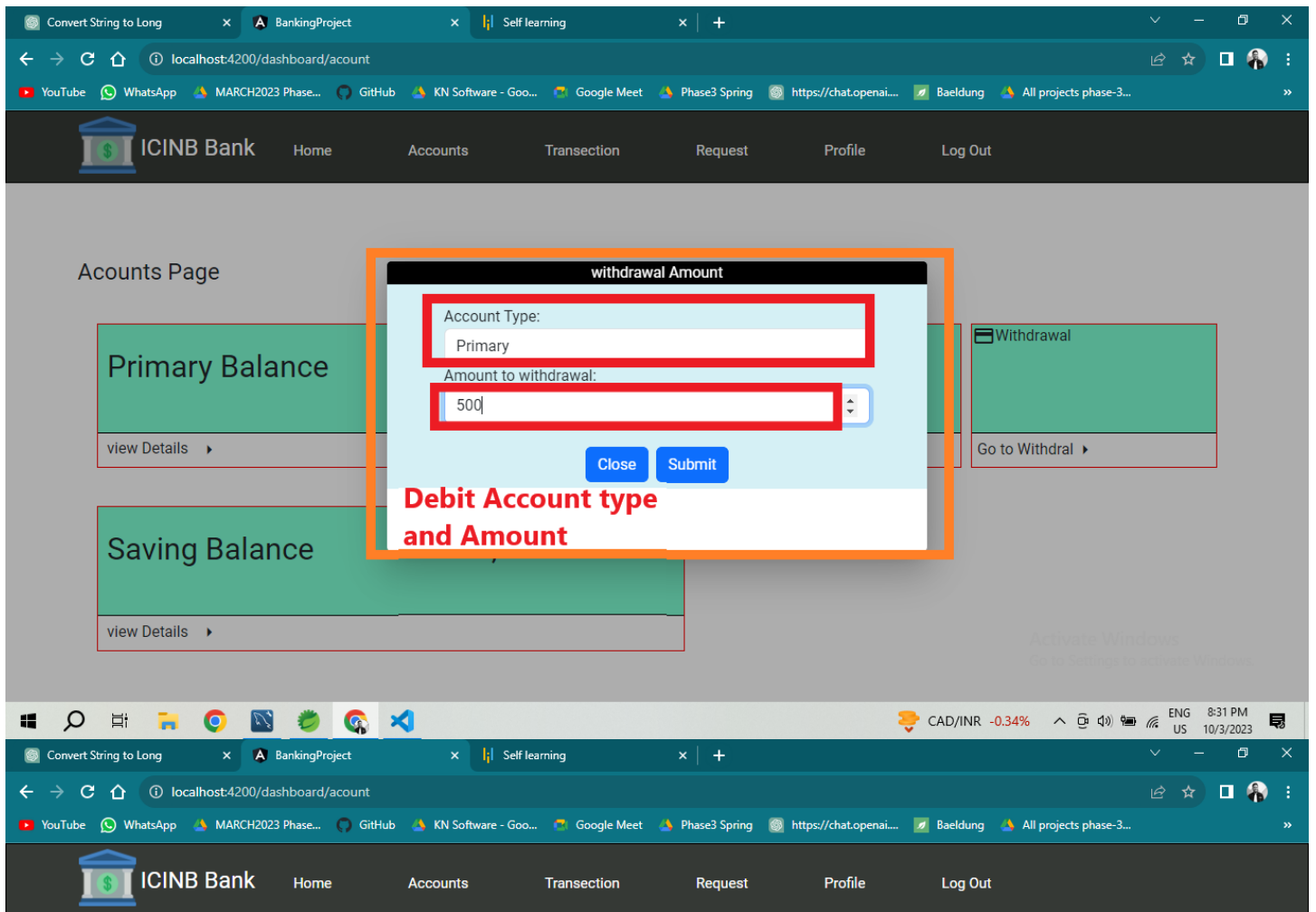
Give Access to User Functionalities



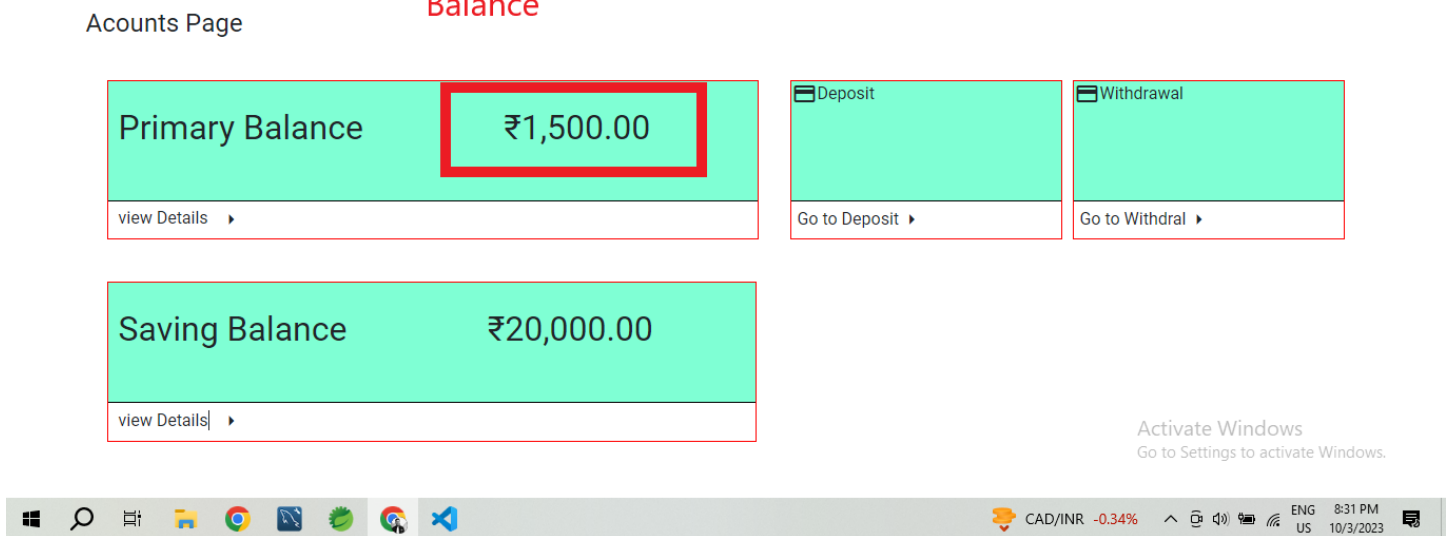
Here User can add/withdraw amount from his Primary/Secondary Account balance

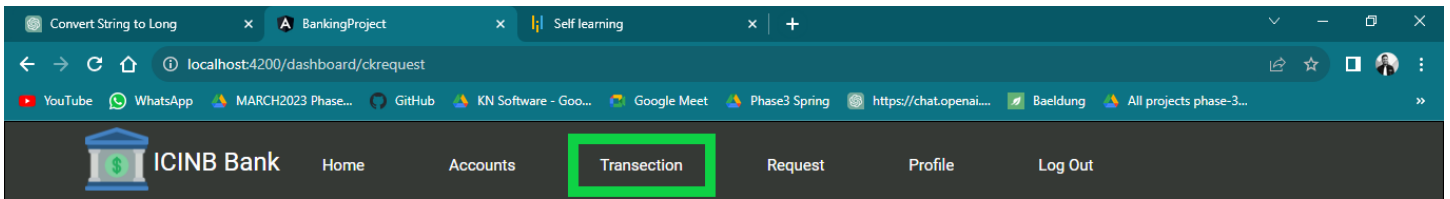
Accounts Page





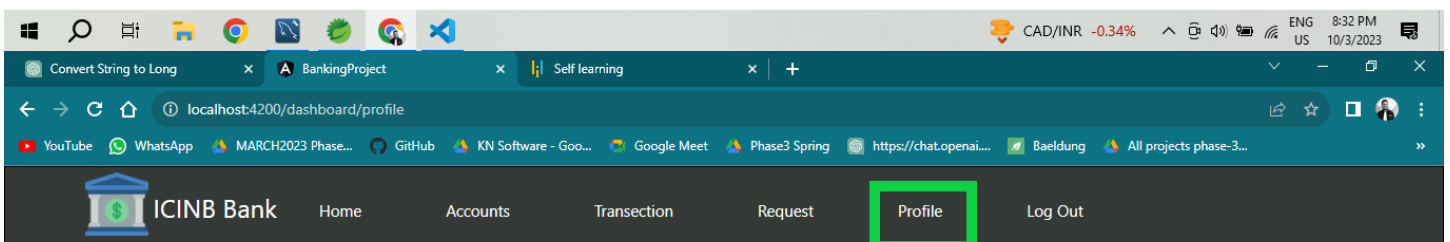
Updated Account Balance



A screenshot of the 'Check Book Request' form. The form is titled 'Check Book Request' and has a red border. It contains a 'Pick an Account' dropdown menu with 'Primary' selected. Below this is a 'Description' text area with the text 'I need check book'. At the bottom of the form is a blue 'Submit' button.

Here user can request checkbook from admin, this request will be sent to admin

Activate Windows
Go to Settings to activate Windows.



My Profile

Firstname	aryan
Last Name	msiihra
Email	aryan@123
Contact No	9898989898
UserName	aryan
Password	Aryan12345@

Your Profile Information

Primary Account Number

5850609935

Saving Account Number

4988135132

Here user is able to view his profile

Activate Windows
Go to Settings to activate Windows.



Convert String to Long x BankingProject x Self learning x +

localhost:4200/dashboard/profile

YouTube WhatsApp MARCH2023 Phase... GitHub KN Software - Goo... Google Meet Phase3 Spring https://chat.openai... Baeldung All projects phase-3...

ICINB Bank Home Accounts **Transaction** Request Profile Log Out

Transaction

Account Type: Primary **Debit From this account**

Account Number: 4238755647 **Credit to this account number**

Confirm Account Number: 4238755647

Amount to Add: 1000 **Amount to transfer**

Close Submit

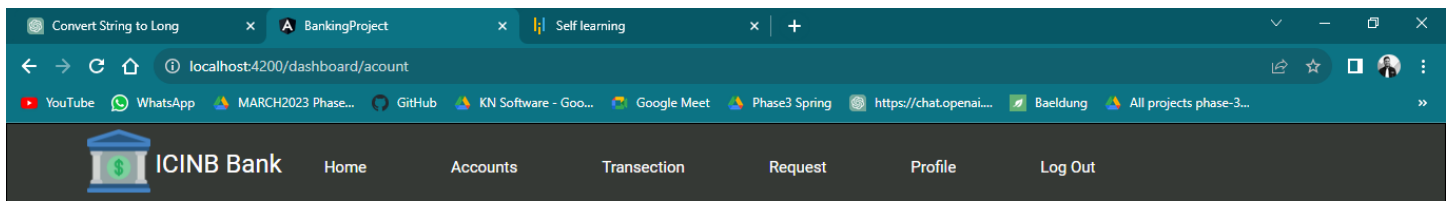
CAD/INR -0.34% ENG 8:33 PM 10/3/2023

Result Grid Filter Rows: Edit: Export/Import: Wrap Cell Content:

	functionAccess	lastName	password	primaryaccountBalance	primaryaccountNumber	role	savingaccountBalance	savingaccountNumber	
1		Mishra	Admin12@	0	2198414248	1	0	3245728584	1
1		Mishra	Aryan12@	119490	2983921085	0	19490	7005783107	1
1		Mishra	Gyan123@	500	6574608367	0	500	666476083	1
0		mishra	Yash12345@	0	4238755647	0	0	5361870336	0
*	NULL	NULL	NULL	NULL	NULL	NULL	NULL	NULL	NULL

its_users 8 x Apply Re

Primary Account Number



Accounts Page

Amount Credited to corresponding
account number

Primary Balance

₹1,000.00

view Details ▶

Deposit

Go to Deposit ▶

Withdrawal

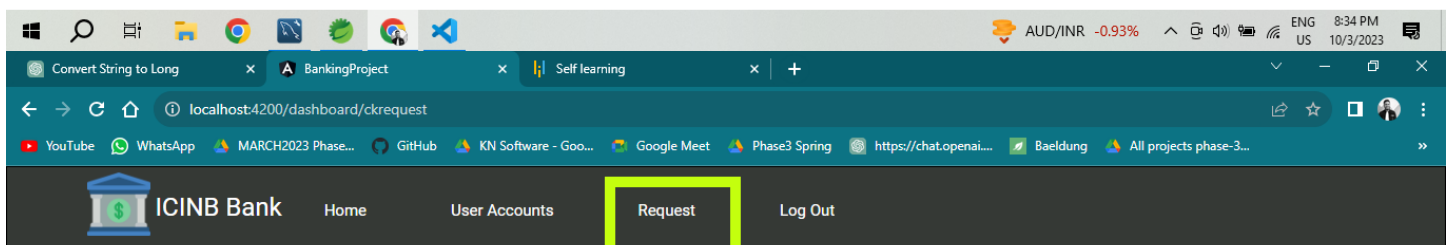
Go to Withdral ▶

Saving Balance

₹0.00

view Details ▶

Activate Windows
Go to Settings to activate Windows.



Check Book Request


Pending Request

Approved Request

UserID	UserName	AccountType	Description	Status	Action
53	aryan	Primary	i need check book	Pending	Approved

here admin is able to view and approve the request sent by users

Activate Windows
Go to Settings to activate Windows.



Convert String to Long x BankingProject x Self learning x +

localhost:4200/dashboard/account

YouTube WhatsApp MARCH2023 Phase... GitHub KN Software - Goo... Google Meet Phase3 Spring https://chat.openai... Baeldung All projects phase-3...

ICINB Bank Home Accounts Transaction Request Profile Log Out

Accounts Page

Primary Account

Transaction date	Amount	TransactionType	Ref Number
2023-10-03T20:31:24.792733	2000	Deposit	1212121212
2023-10-03T20:31:53.574404	500	Withdrwal	self
2023-10-03T20:33:16.617418	1000	Debit	52

view Details Close

Here user is able to view all type of transactions done by primary/secondary account

Saving

view Details ▶

Windows 10
Go to Settings to activate Windows.

27°C Haze 8:49 PM 10/3/2023

Link To GihHub

<https://github.com/yash-m4/ICINbank.git>

Note: For Admin Access, Open DATABASE and change the value in User Table,Column-role value to 1 (default value of role column in user table is 0,Please change it to 1 for admin Access)

Limit to 1000 rows

1

select * from its_users

Result Grid

Filter Rows:

Edit

Export/Import

Wrap Cell Content

	firstName	functionAccess	lastName	password	primaryaccountBalance	primaryaccountNumber	role	savingaccountBalance	savingacc
▶	Yash	1	Mishra	Admin12@	0	2198414248	1	0	32457285
	Aryan	1	Mishra	Aryan12@	119490	2983921085	0	19490	70057831
	Gyanendra	1	Mishra	Gyan123@	500	6574608367	0	500	66647608
	yash	1	mishra	Yash12345@	1000	4238755647	0	0	53618703
	aryan	1	msihra	Aryan12345@	500	5850609935	0	20000	49881351
*	NULL	NULL	NULL	NULL	NULL	NULL	NULL	NULL	NULL

Result Grid

Form Editor