



# HOSPITAL EMERGENCY ROOM DASHBOARD

MONTHLY VIEW

Oct 2024

Year

2024

Month Name

Oct

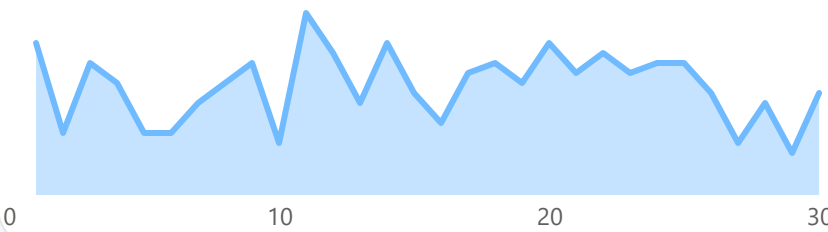
Monthly View

Consolidated View

Patients Details

No. of Patients

471



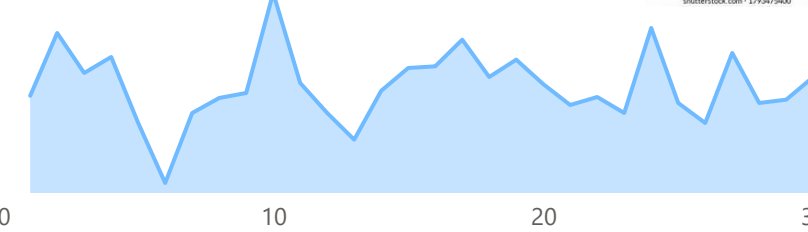
Avg Wait Time

34.1 Min



Patient Satisfaction Score

5.31



No. of Patients Referred

205



Patient Admission Status

Admission Status

Patients

% of Total

Admitted

247

52.44%

Not Admitted

224

47.56%

% of Patients Seen Within 30 Min

209 (44%)

262 (56%)

Target Missed  
Within Target

No of Patients by Age Group

70

53

65

54

59

58

52

60

0-9

10-19

20-29

30-39

40-49

50-59

60-69

70-79

No. Patient by Gender

227 (48%)

244 (52%)

Male  
Female

No of Patients by Department Referral

None

266

General Practice

96

Orthopedics

54

Physiotherapy

17

Neurology

15

Cardiology

13

Gastroenterology

9

Renal

1

No of Patients by Patient Race

White

140

African American

104

Two or More Races

79

Declined to Identify

55

Asian

39

Pacific Islander

31

Native American/Al...

23

No of Patients by Day & Hours

65

79

73

63

75

61

55

Hours

Mon

Tue

Wed

Thu

Fri

Sat

Sun

00-02

7

8

10

2

4

3

4

03-04

4

2

7

2

8

8

4

05-06

3

7

5

7

10

1

3

07-08

7

9

3

7

8

4

4

09-10

8

9

6

4

3

2

3

11-12

4

2

5

8

12

5

4

13-14

5

7

6

5

3

6

3

15-16

3

8

6

5

7

3

8

17-18

8

7

5

2

3

6

5

19-20

5

7

9

6

6

9

6

21-22

11

5

3

4

4

5

5

22-24

8

8

11

7

9

6



# HOSPITAL EMERGENCY ROOM DASHBOARD

## CONSOLIDATED VIEW

01-04-2023

30-10-2024



Monthly View

Consolidated View

Patients Details


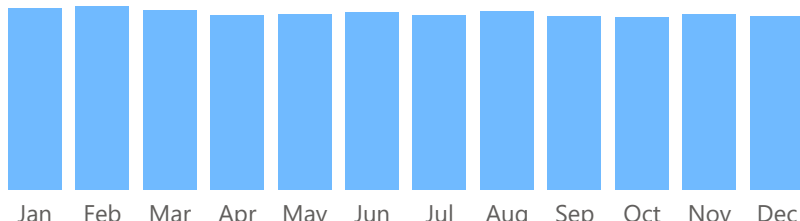
### No. of Patients

9216



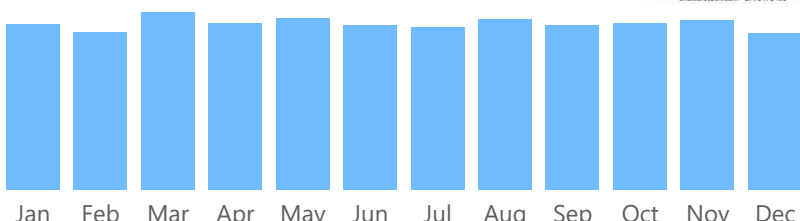
### Avg Wait Time

35.3 Min



### Patient Satisfaction Score

4.99



### No. of Patients Referred

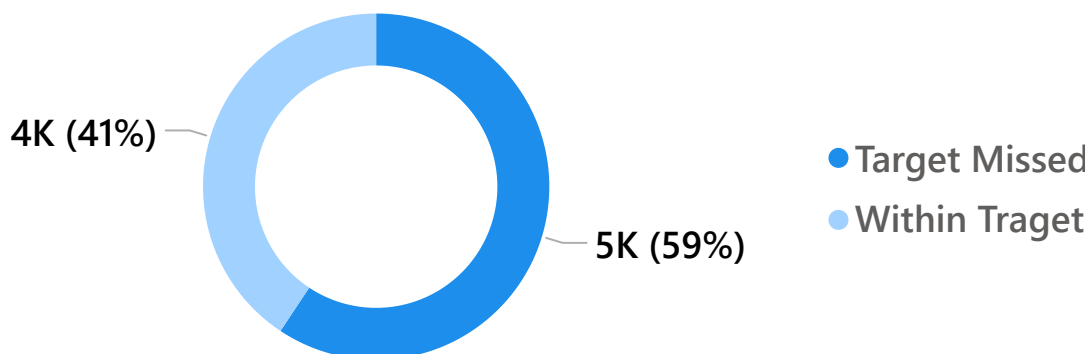
3816



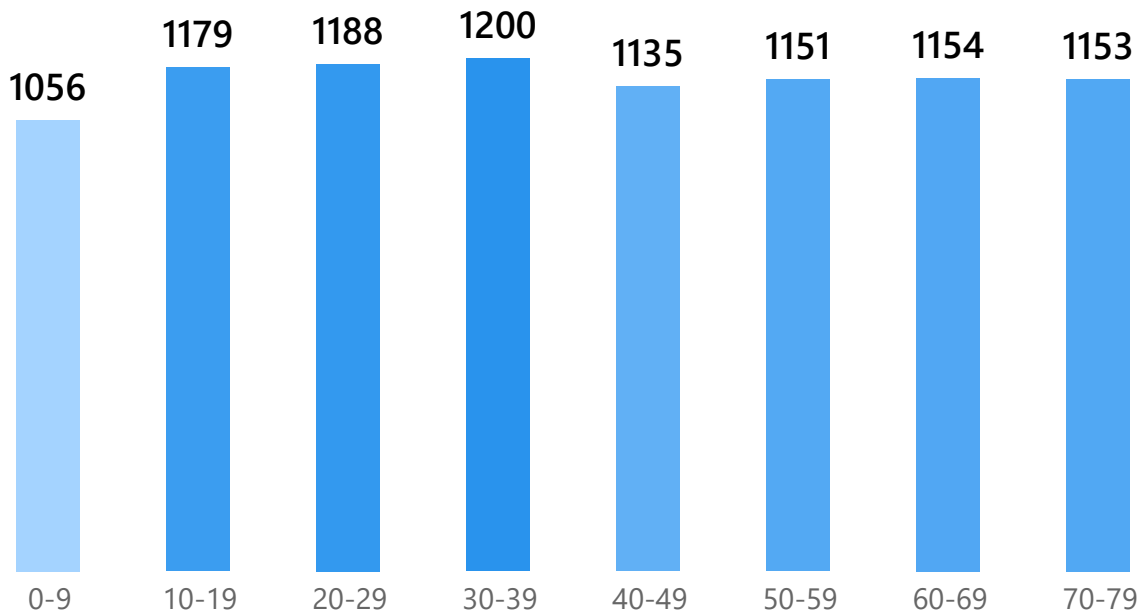
### Patient Admission Status

Admission Status	Patients	% of Total	
Admitted	4612	50.04%	<div></div>
Not Admitted	4604	49.96%	<div></div>

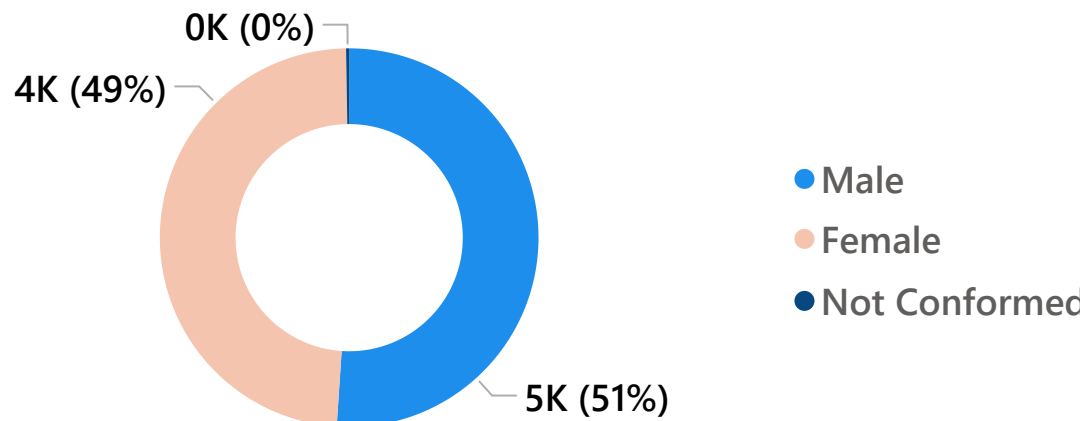
### % of Patients Seen Within 30 Min



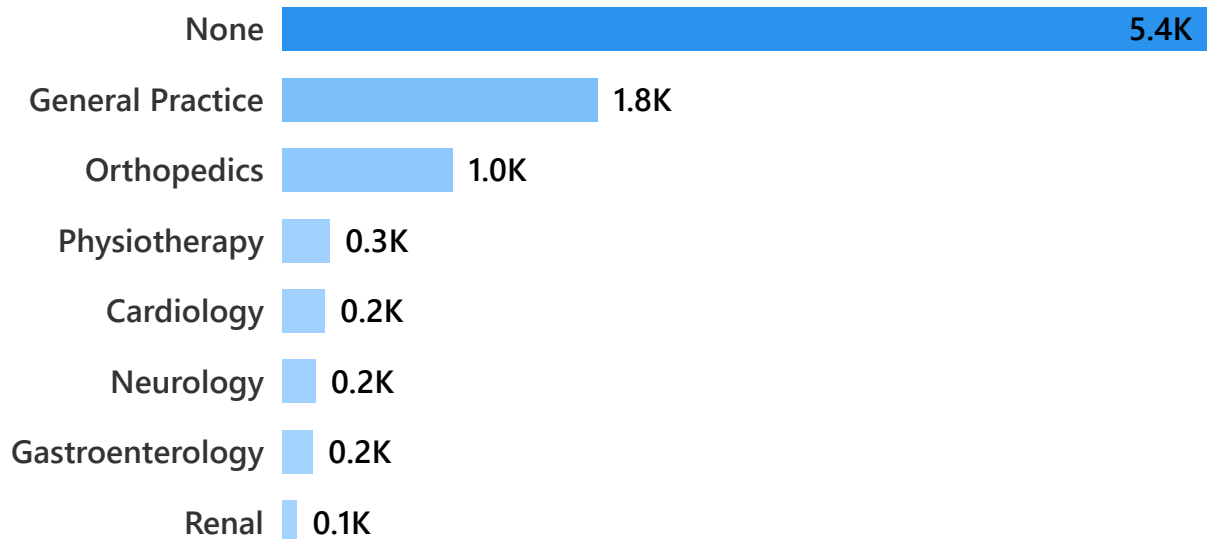
### No of Patients by Age Group



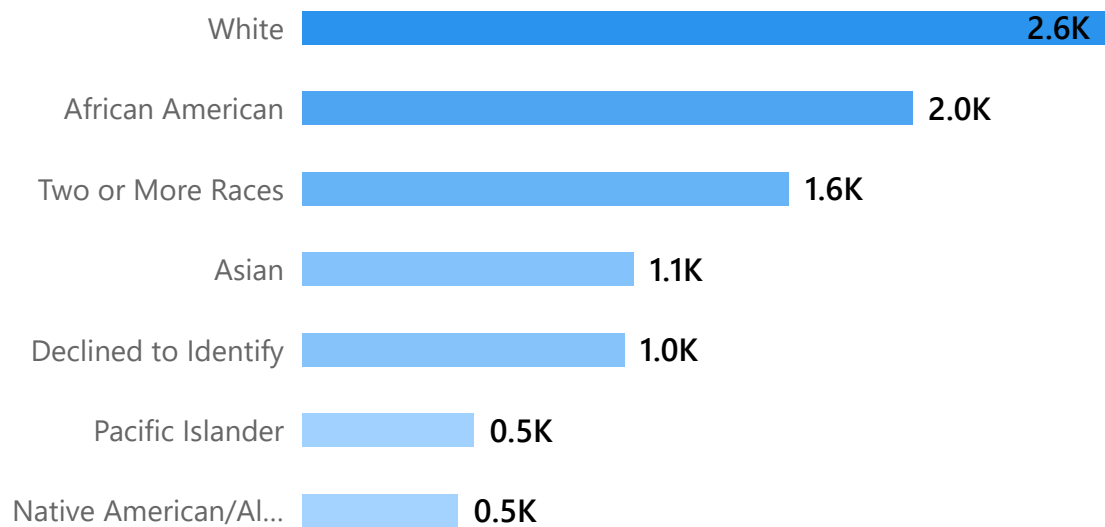
### No. Patient by Gender



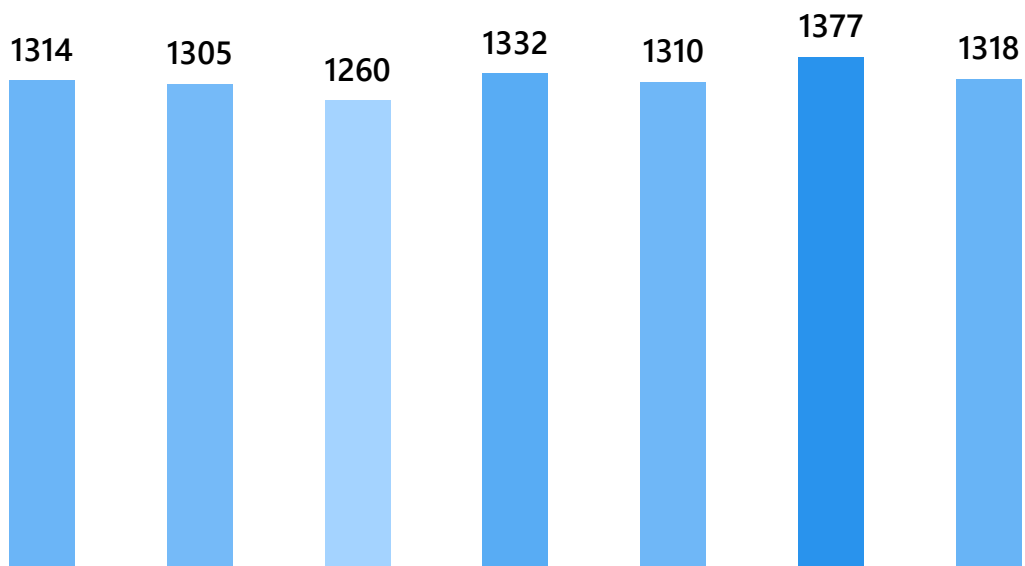
### No of Patients by Department Referral



### No of Patients by Patient Race



### No of Patients by Day & Hours



Hours	Mon	Tue	Wed	Thu	Fri	Sat	Sun
00-02	114	107	102	106	113	118	118
03-04	111	107	104	100	113	128	98
05-06	125	122	104	104	98	114	110
07-08	84	123	111	124	127	102	119
09-10	116	112	107	113	102	124	100
11-12	107	106	98	111	122	109	99
13-14	115	107	117	105	107	123	102
15-16	99	94	117	111	102	110	129
17-18	104	116	102	121	98	99	97
19-20	123	84	94	105	124	113	110
21-22	110	105	97	116	89	110	121
22-24	106	122	107	116	115	127	115



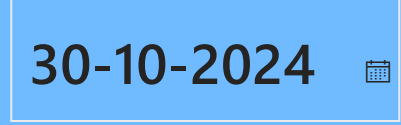
# HOSPITAL EMERGENCY ROOM DASHBOARD

CONSOLIDATED VIEW

01-04-2023

30-10-2024

01-04-2023



Patient Id	Patient Name	Patient Gender	Patient Age	Patient Admin Date	Patient Race	Patient Waittime	Department Referral	Admission Status
100-04-3993	M St Ange	Female	29	04 April 2023	White	16	None	Not Admitted
100-21-9648	W Marran	Female	39	17 January 2024	Pacific Islander	22	None	Admitted
100-66-8222	F Mullane	Female	65	23 December 2023	Asian	17	General Practice	Not Admitted
100-72-5705	N Dudny	Female	60	19 June 2024	African American	45	None	Admitted
100-74-3943	M Hallard	Female	3	17 September 2023	White	14	None	Admitted
100-74-5636	A Warwicker	Female	47	13 August 2024	Declined to Identify	25	None	Not Admitted
100-79-0109	P Ulyatt	Female	19	27 February 2024	Pacific Islander	36	Neurology	Admitted
100-84-7203	K Ybarra	Female	37	13 June 2023	White	55	None	Not Admitted
101-08-8798	L Willeson	Female	72	31 July 2024	Two or More Races	48	None	Admitted
101-13-4808	V Gowdridge	Female	30	25 April 2023	Declined to Identify	30	None	Admitted
101-35-3930	W Andreotti	Female	30	24 January 2024	White	25	None	Admitted
101-50-7359	D Sabey	Female	50	13 October 2023	White	56	None	Admitted
101-56-3319	M Kilduff	Female	44	08 October 2023	Asian	55	None	Admitted
101-60-5189	G Georger	Female	45	04 August 2024	White	43	None	Not Admitted
101-66-4553	R Odd	Female	14	30 March 2024	Two or More Races	57	General Practice	Admitted
101-85-4810	R McBoyle	Female	74	07 August 2023	White	55	None	Admitted
102-20-6596	V Asson	Female	69	11 June 2024	African American	33	General Practice	Not Admitted
102-21-5953	O Annett	Female	49	14 August 2024	White	11	Orthopedics	Not Admitted
102-54-1653	J Mowson	Female	50	27 April 2024	African American	51	Orthopedics	Not Admitted
102-60-4609	Y Rutt	Female	52	17 January 2024	Declined to Identify	60	General Practice	Not Admitted
102-93-0960	F Lyddiard	Female	47	28 April 2024	Declined to Identify	35	General Practice	Not Admitted
103-16-8002	R Avon	Female	27	14 October 2024	Two or More Races	14	None	Admitted
103-66-1502	I MacBean	Female	20	03 June 2023	White	20	General Practice	Admitted
103-82-8447	M Baldwin	Female	8	23 October 2024	Pacific Islander	52	None	Admitted
103-87-1157	Y Pashby	Female	51	15 September 2023	African American	46	None	Admitted
103-89-7991	U Cranmore	Female	74	11 April 2024	Pacific Islander	34	Physiotherapy	Not Admitted
103-94-9474	S Ronald	Female	68	03 September 2024	African American	30	Orthopedics	Admitted