

# INSIGHTS ON SWIGGY DATA

```
### Selecting Database
use case_study_swiggy;
```

```
## First view of data
Select * from swiggy_cleaned final;
```

```
## 1. List all the distinct food items available in Kandivali East.  
Select food from swiggy_cleaned_final where location='Kandivali East';
```

Query Output:

	food
►	Burgers
	Beverages
	Cafe
	Desserts
	Burgers
	Biryani
	American
	Snacks
	Fast Food

Visualization:

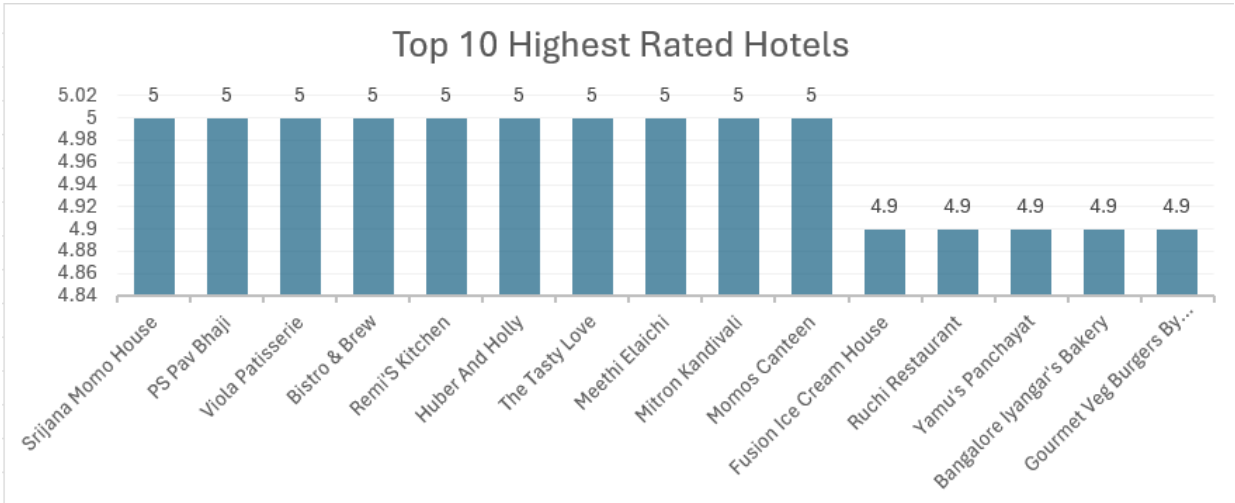


```
## 2. Find the average rating for each hotel in Kandivali East.
Select hotel_name, round(avg(rating),1) AS average_rating from
swiggy_cleaned_final where location = 'Kandivali East'
group by hotel_name;
```

Query Output:

	hotel_name	average_rating
►	McDonald's	4.5
	KFC	4.2
	Domino's Pizza	4.3
	Charcoal Eats - Biryani & Beyond	4.3
	Sandwizzaa	4.6
	1441 Pizzeria	3.8
	Hangout Cakes & More	4.4
	Love & Cheesecake	4.5
	Nothing But Chicken	4.5

Visualization:



## 3. Identify the food items that have an offer upto value of 80.  
 Select hotel\_name,food from swiggy\_cleaned\_final where offer\_upto>=80;

Query Output:

	hotel_name	food
▶	KFC	Burgers
	KFC	Burgers
	KFC	American
	KFC	Snacks
	KFC	Fast Food
	Domino's Pizza	Pizzas
	Domino's Pizza	Italian
	Domino's Pizza	Pastas
	Domino's Pizza	Desserts
	Chennai Pata - Bengali & South	Bengali

Visualization:

Items with above 80 rs off	
Hotel	Food Items
1441 Pizzeria	Italian
1441 Pizzeria	Pastas
1441 Pizzeria	Pizzas
5 Spice	Asian
5 Spice	Chinese
5 Spice	Seafood
5 Spice	Thai
63 By-Lane	Pastas
63 By-Lane	Pizzas
63 By-Lane	Salads
69 Dackers Lane	Bengali
69 Dackers Lane	Biryani
7th Heaven	Bakery
7th Heaven	Desserts
99 Pancakes	Beverages
99 Pancakes	Desserts
Adarsh	Bakery
Adarsh	Snacks

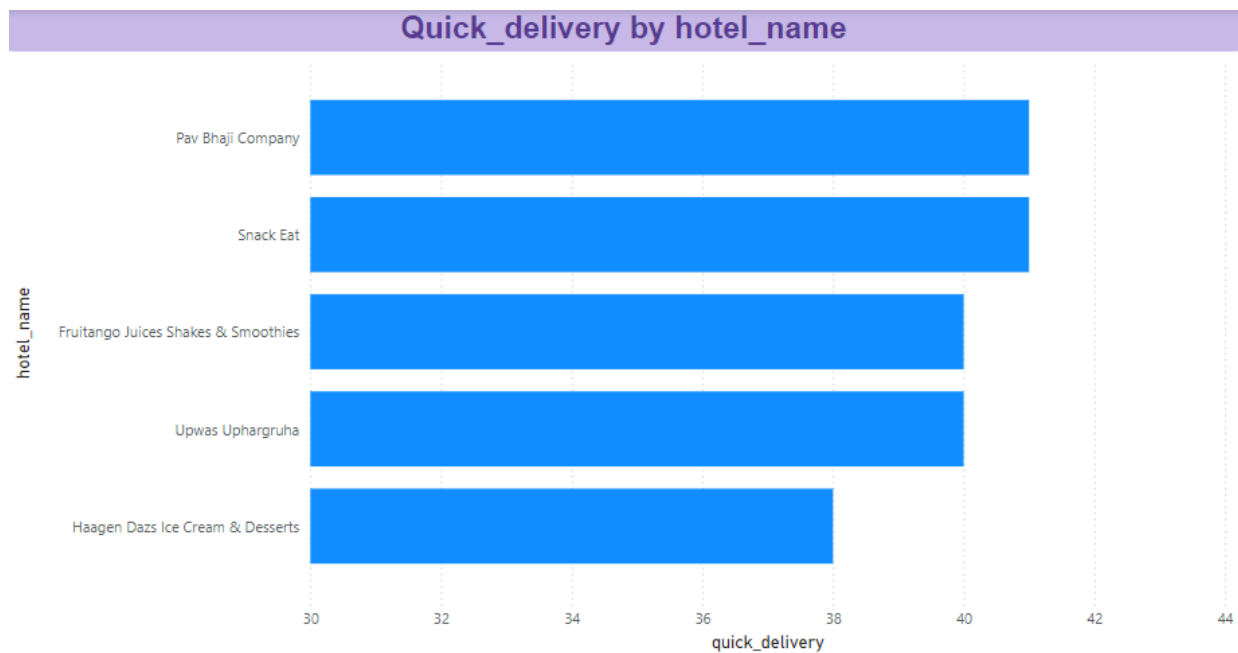
## 4. Identify the hotels with the shortest delivery time in Kandivali West.

```
Select hotel_name, min(delivery_time) as quick_delivery from  
swiggy_cleaned_final where location='Kandivali West'  
group by hotel_name order by quick_delivery LIMIT 5;
```

Query Output:

	hotel_name	quick_delivery
▶	Haagen Dazs Ice Cream & Desserts	38
	Upwas Uphargruha	40
	Fruitango Juices Shakes & Smoothies	40
	Snack Eat	41
	Pav Bhaji Company	41

Visualization:

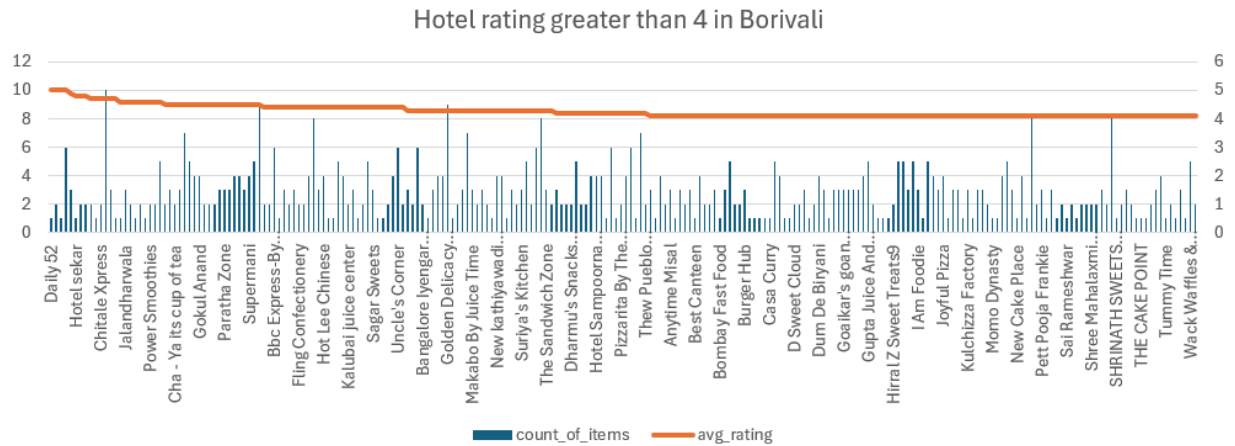


## 5. List the hotel , count of items offered and the avg rating gretaeer than of 4 in Borivali.  
Select hotel\_name,count(distinct food) as count\_of\_items, round(avg(rating),1) as avg\_rating from swiggy\_cleaned\_final where location='Borivali' group by hotel\_name having avg\_rating>4 order by avg\_rating desc;

Query Output:

	hotel_name	count_of_items	avg_rating
►	Daily 52	1	5
	Om Namo Fast Food	2	5
	Q Fussion	1	5
	Sunday The Comfort Kitchen	6	5
	Mohanlal S Mithaiwala	3	4.9
	Hotel sekar	1	4.8
	Waffle World	2	4.8
	World Famous Paratha	2	4.8
	# Vegan	2	4.7

Visualization:

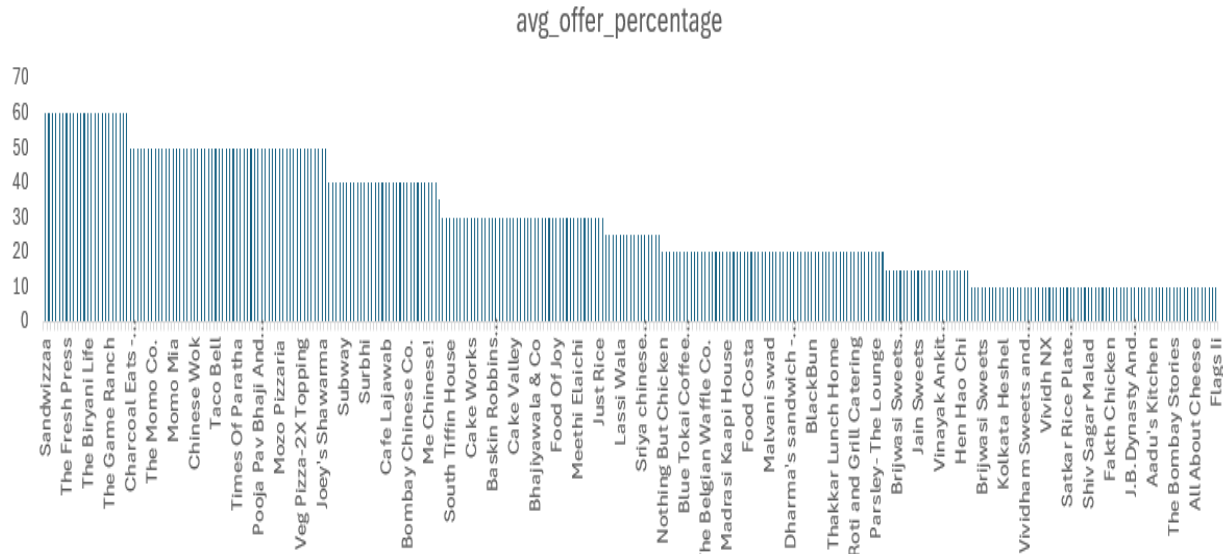


```
## 6. Hotels with higher average offer percentage in kandivali East.
Select distinct hotel_name,round(avg(offer_percentage),1) as
avg_offer_percentage from swiggy_cleaned_final
where location = 'Kandivali East' group by hotel_name order by
avg_offer_percentage desc;
```

Query Output:

	hotel_name	avg_offer_percentage
►	Sandwizzaa	60
	1441 Pizzeria	60
	Hangout Cakes & More	60
	The Joy Pizzateria	60
	The Cake Factory	60
	Itminaan Matka Biryani - Slow Cooked	60
	The Fresh Press	60
	Delights by INOX	60
	Chaayos Chai+Snacks=Relax	60

Visualization:



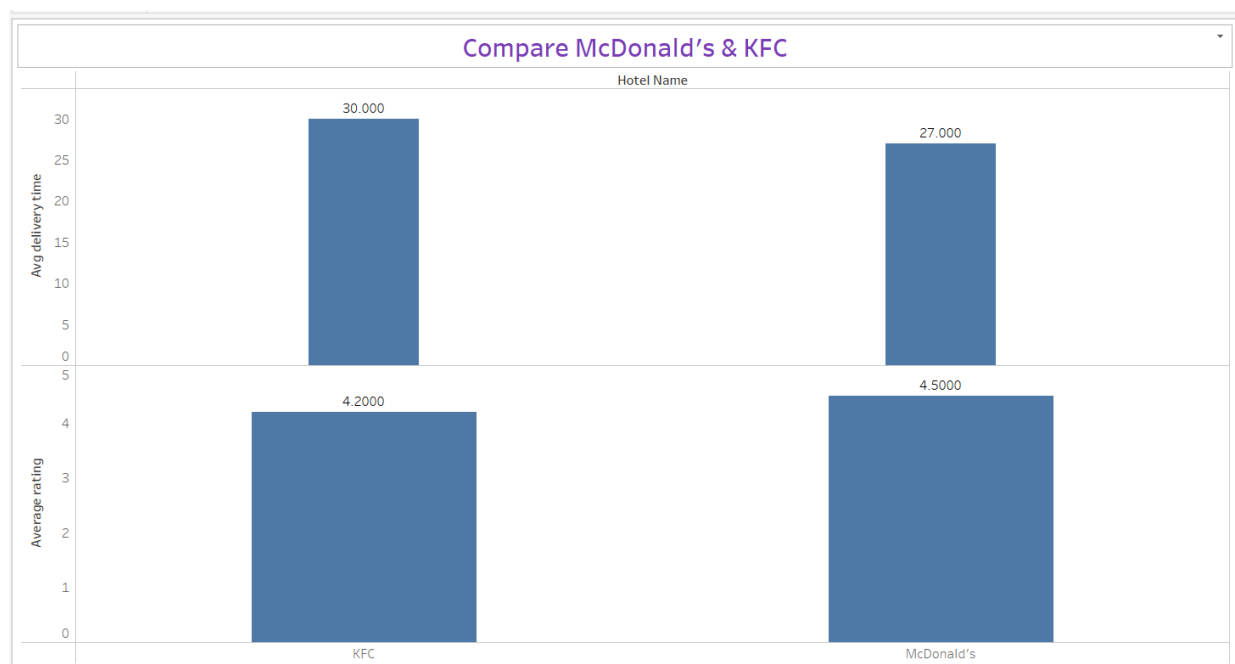
## 7. Compare the average delivery time and rating between McDonald's and KFC in Kandivali East.

```
Select hotel_name,round(avg(delivery_time),1) as  
Avg_delivery_time,round(avg(rating),1) as Average_rating  
from swiggy_cleaned_final where hotel_name in ('McDonald\'s','KFC') and  
location = 'Kandivali East' group by hotel_name;
```

Query Output:

	hotel_name	Avg_delivery_time	Average_rating
▶	McDonald's	27.0	4.5
	KFC	30.0	4.2

Visualization:



```
## 8. List the best offer for burger with hotel name and location
Select hotel_name,location,max(offer_percentage) as best_offer from
swiggy_cleaned_final where food = 'Burgers'
group by hotel_name,location having best_offer <> 'Not Available' order
by best_offer desc;
```

Query Output:

	hotel_name	location	best_offer
►	The Game Ranch	Kandivali East	60
	Burger King	Kandivali East	60
	SLYCE PIZZA	Kandivali East	60
	Nirala Gourmet Kitchen	Borivali	60
	Food Adda	Kandivali East	50
	Yummy Shawarma	Kandivali East	50
	MOGO Pizza	Kandivali East	50
	Dominic Pizza	Pizza Story	50
	Momo Mia	Kandivali East	50

Visualization:

Best offer for Burger		
hotel_name	location	Best_offer
Burger King	Kandivali East	60
Nirala Gourmet Kitchen	Borivali	60
SLYCE PIZZA	Kandivali East	60
The Game Ranch	Kandivali East	60
Dominic Pizza	Pizza Story	50
Food Adda	Kandivali East	50
Joey's Pizzeria-Kandivali (E)	Kandivali East	50
Joey's Shawarma	Kandivali East	50
Joye's Pizzeria	Kandivali East	50
MOGO Pizza	Kandivali East	50
Momo Mia	Kandivali East	50
Mozo Pizzeria	Kandivali East	50



```

## 9. Derive Correlation coefficient
between delivery_time and offer_percentage
create view df as
(select delivery_time,offer_percentage from swiggy_cleaned_final where
offer_percentage not in ('Not Available','0'));
Set @avgdel=(Select avg(delivery_time) from df);
Set @avgoffer=(Select avg(offer_percentage) from df);
Set @std_over=(Select
stddev_samp(delivery_time)*stddev_samp(offer_percentage) from df);

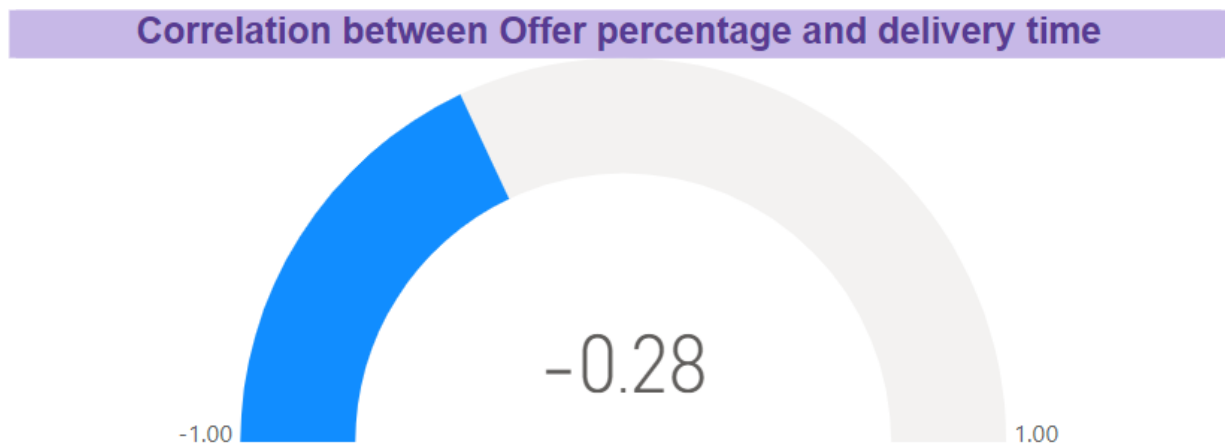
Select round((sum((delivery_time-@avgdel)*(offer_percentage-@avgoffer))
/ ((count(*) -1) *
@std_over),2) as Correlation_coefiicient from df;

```

Query Output:

	Correlation_coefiicient
►	-0.28

Visualization:



```

## 10. Identify the top 5 hotels with the best offers and shortest
delivery times in Kandivali East.
Select hotel_name, avg(offer_percentage) AS avg_offer_percentage,
round(avg(delivery_time),1) as avg_delivery_time
from swiggy_cleaned_final
where location = 'Kandivali East' and offer_percentage not in ('Not
Available','0')
group by hotel_name
order by avg_offer_percentage desc, avg_delivery_time asc
limit 5;

```

Query Output:

	hotel_name	avg_offer_percentage	avg_delivery_time
►	Chaayos Chai+Snacks=Relax	60	18.0
	Delights by INOX	60	18.0
	Sweet Truth - Cake and Desserts	60	20.0
	The Cake Factory	60	22.0
	Sandwizzaa	60	22.0

Visualization:

