

Credit Card Transaction Report

Revenue

55M

Total Interest

8M

Amount

45M

Count

656K

Card_Category Sum of Revenue Sum of Total_Trans_Amt Sum of Interest_Earned

Blue	46139398	36957875	6495888
Silver	5586332	4586746	812081
Gold	2454072	2024078	373784
Platinum	1135608	953314	161629
Total	55315410	44522013	7843382

Q4

Q3

Q2

Q1

Silver

Blue

Gold

Platinum

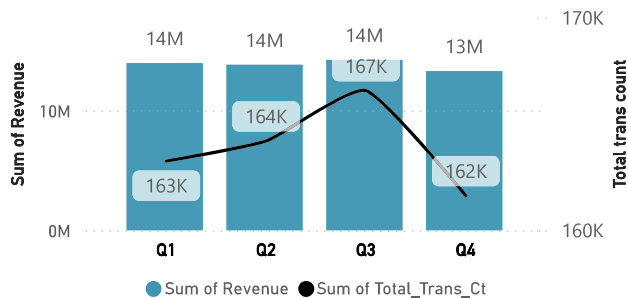
Week_Start_Date

All

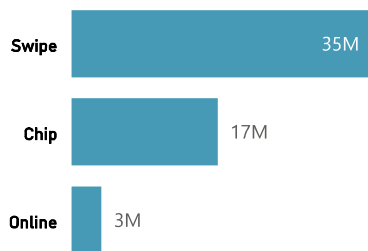
F

M

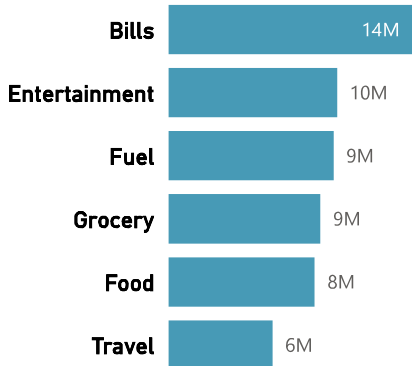
QTR Revenue and total trans count



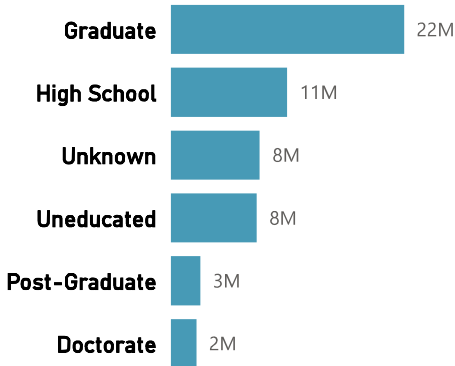
Revenue by Use Chip



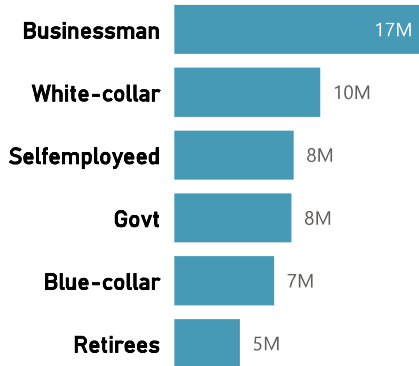
Revenue by Expenditure



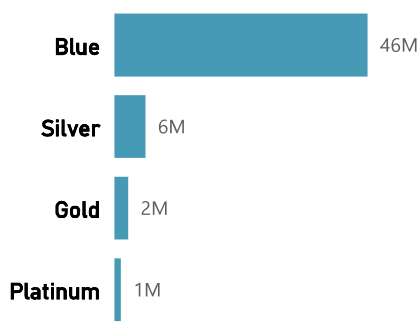
Revenue by Education



Revenue by Customer Job



Revenue by Card Category



Credit Card Customer Report

Revenue

55M

Total Interest

8M

Income

576M

CSS

3.19

Customer_Job	Sum of Income	Sum of Revenue	Sum of Interest_Earned
Businessman	186959919	17387832	2539390
White-collar	103930055	10114656	1441074
Selfemployed	75313288	8261758	1119742
Govt	88773989	8111701	1160016
Blue-collar	72262158	6904279	952801
Retirees	48675030	4535184	630359
Total	575914439	55315410	7843382

Q4

Q3

Q2

Q1

Silver

Blue

Gold

Platinum

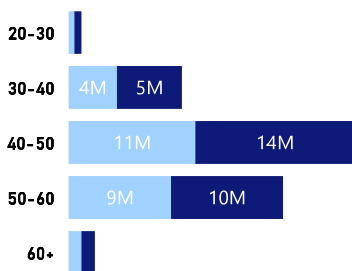
Week_Start_Date

All

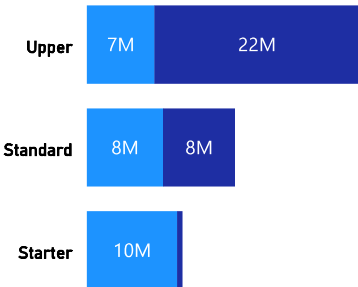
F

M

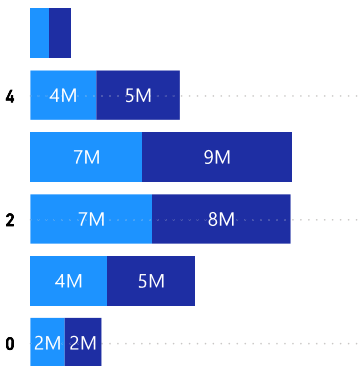
Revenue by Age Group



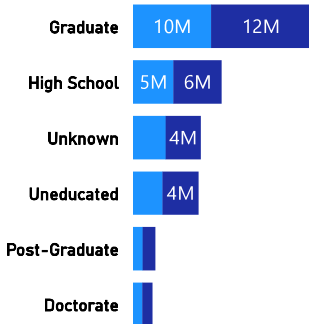
Revenue by Income Group



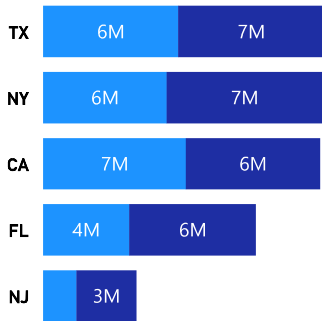
Revenue by Dependent



Revenue by Education



Top 5 States



Revenue by Marital Status

