

Revenue

2bn

Revenue\_change%

-0.82

Occupancy%

58%

occupancy\_chang%

0.28

Cancellation%

0.25

Total No show%

7K

DURN

1.03K

Total\_bookings

135K

Avg\_rating

3.62

Total checked out

94K

Realisation\_change% wow

0.01

realisation %

70.15%

DSRN

2.53K

Total\_capacity

233K

No. of days

92

DSRN\_change% wow

0.00

ADR

12.70K

ADR\_change% wow

0.00

Rev\_par change% wow

0.28

Total\_succesful\_bookings

135K

Total cancelled bookings

33K

No show rate %

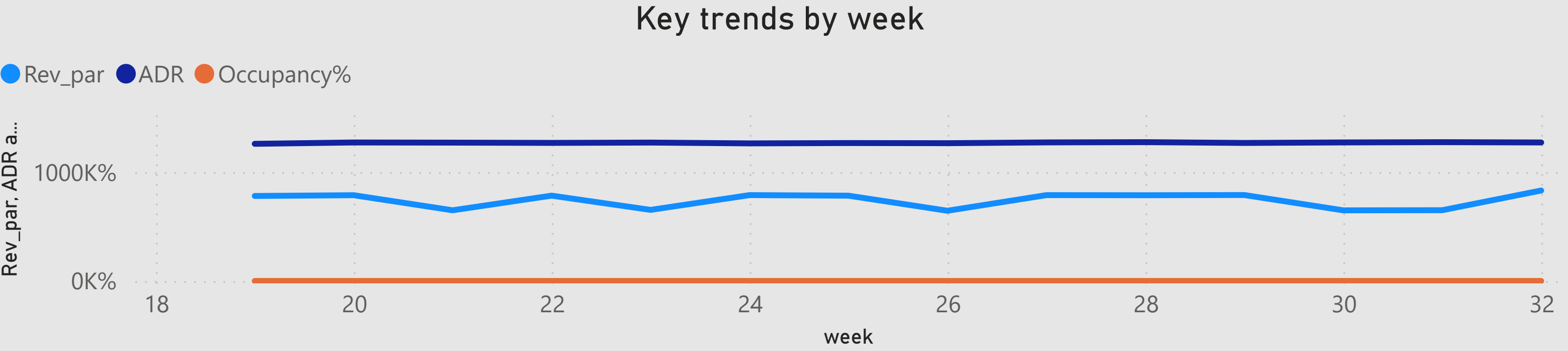
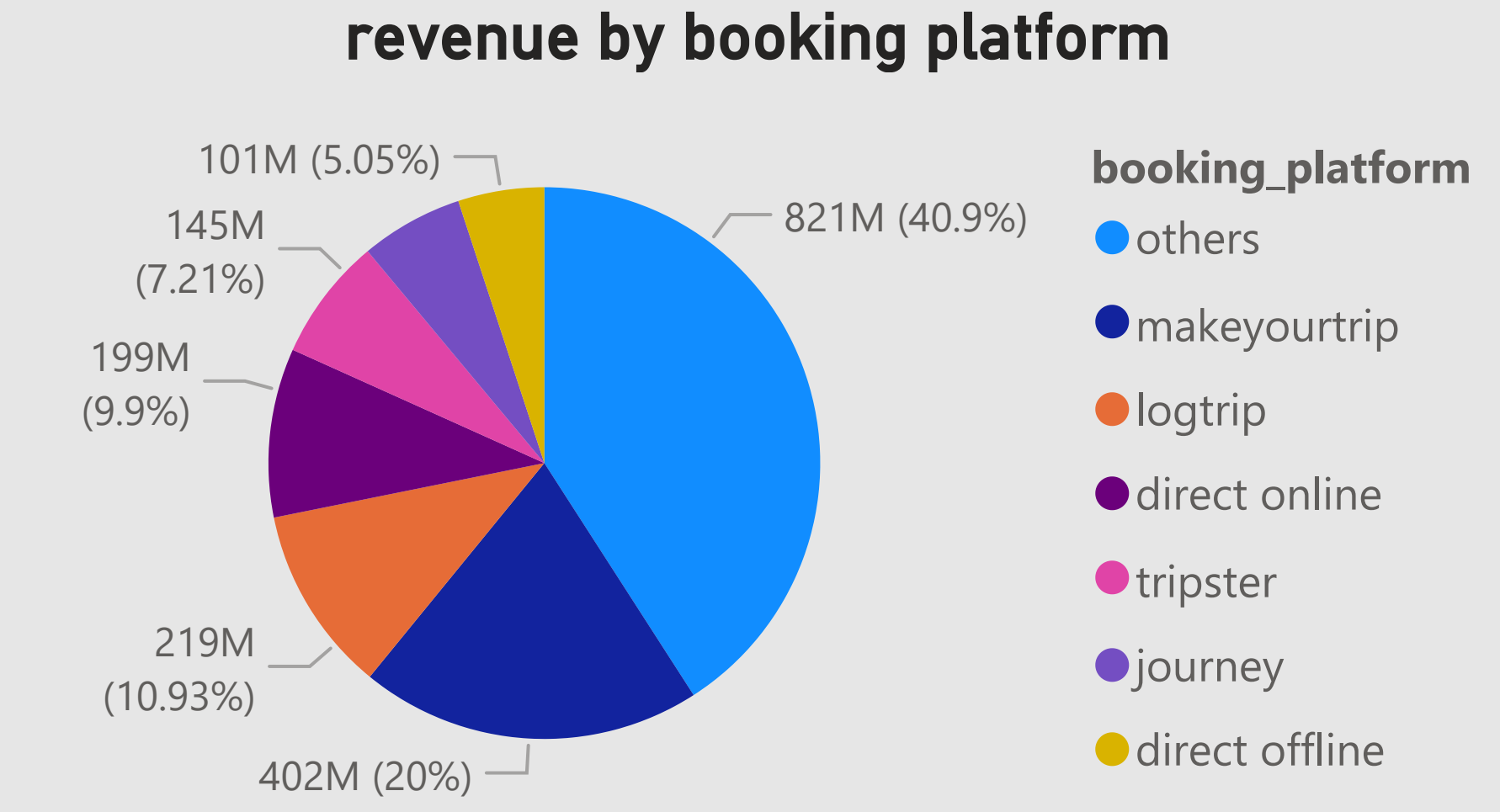
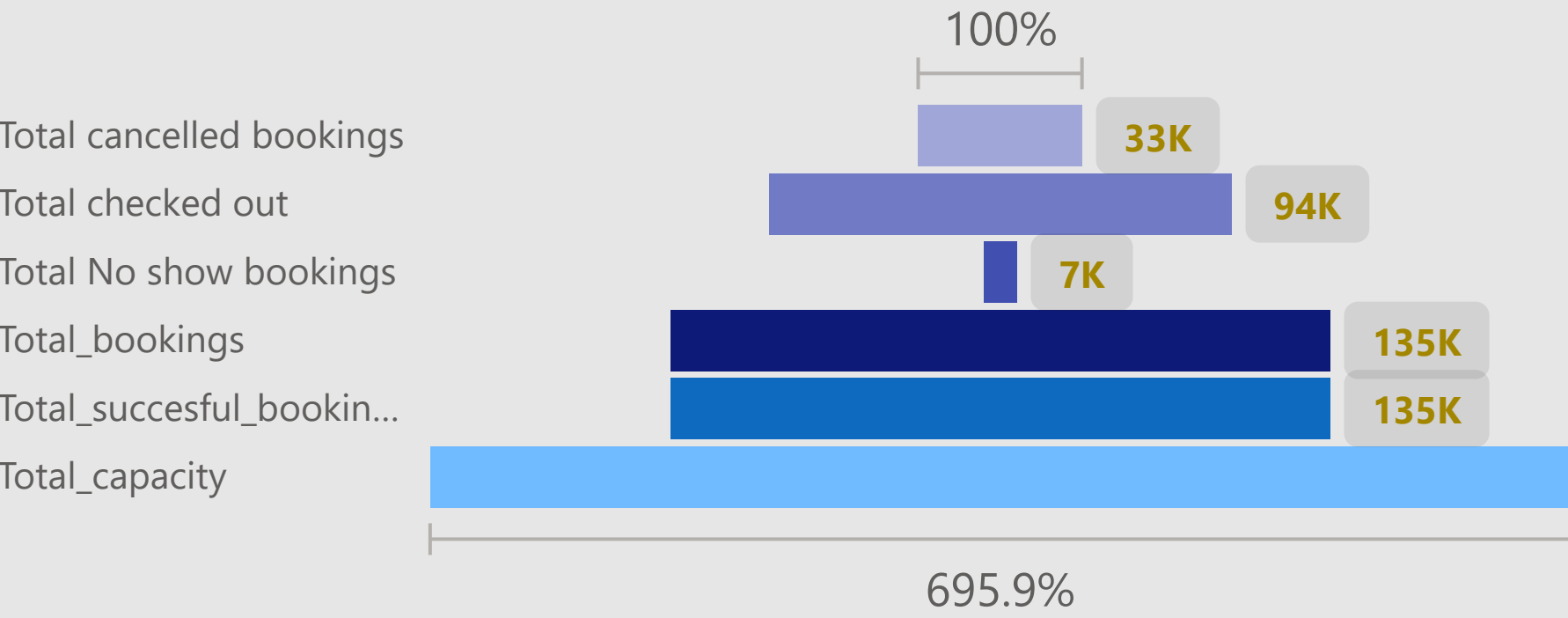
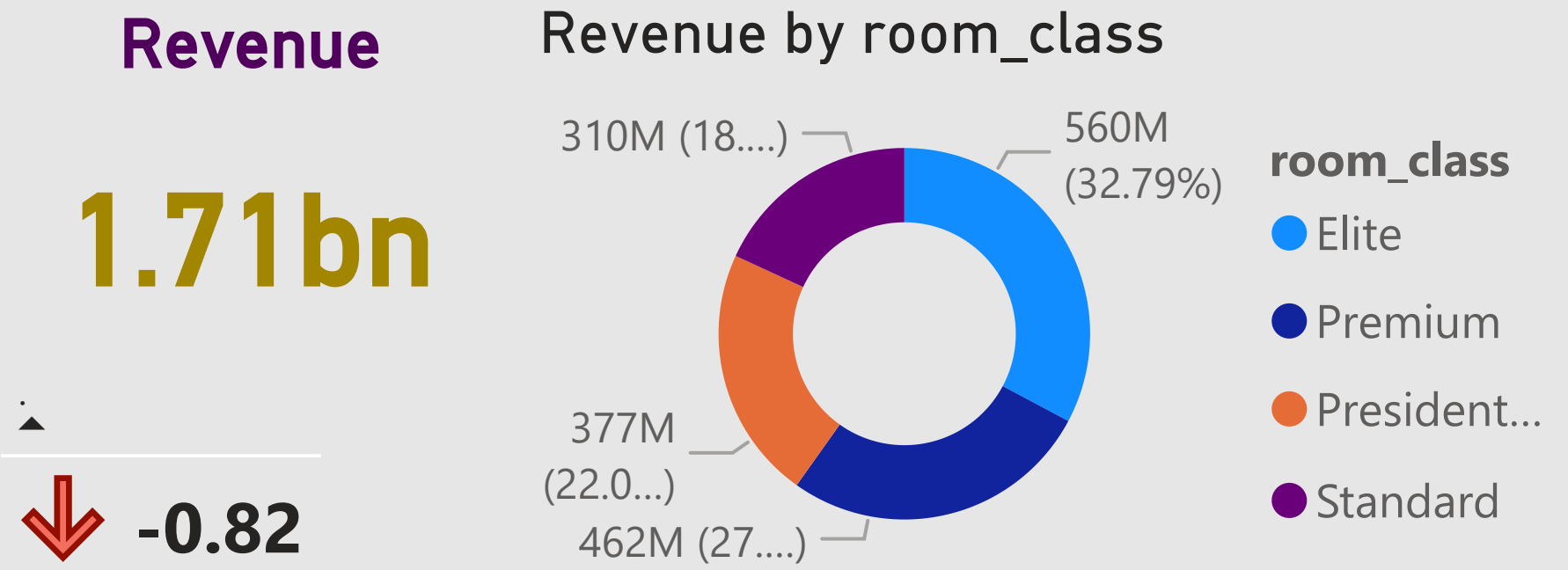
0.05

Rev\_par

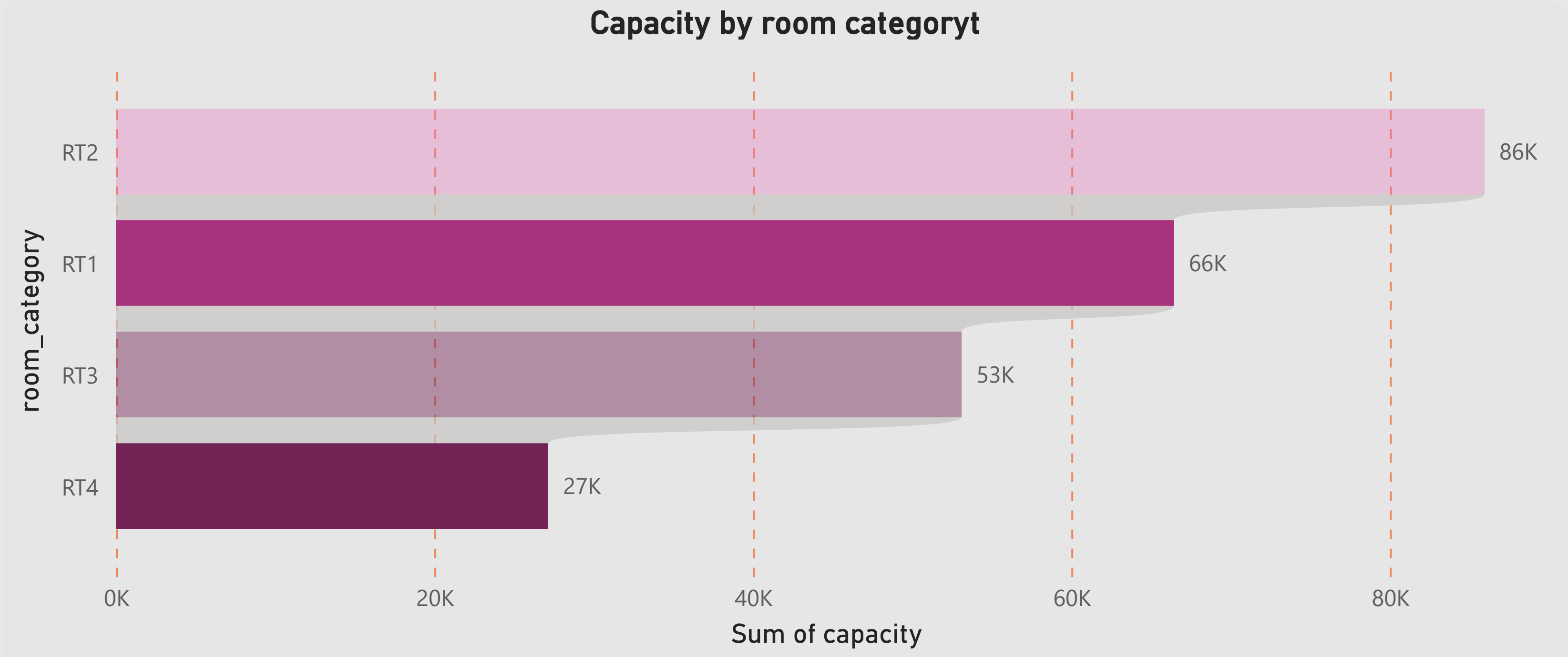
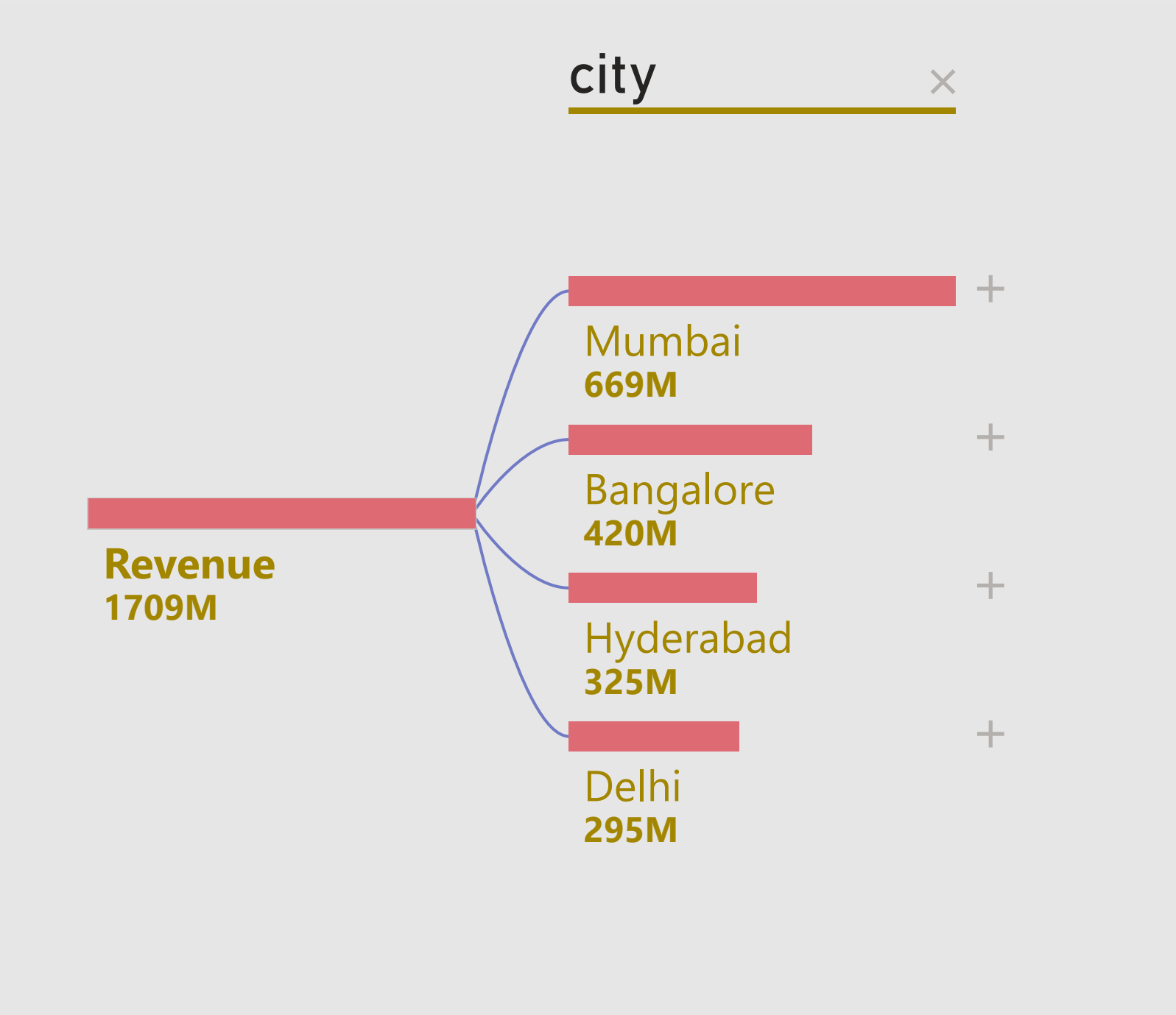
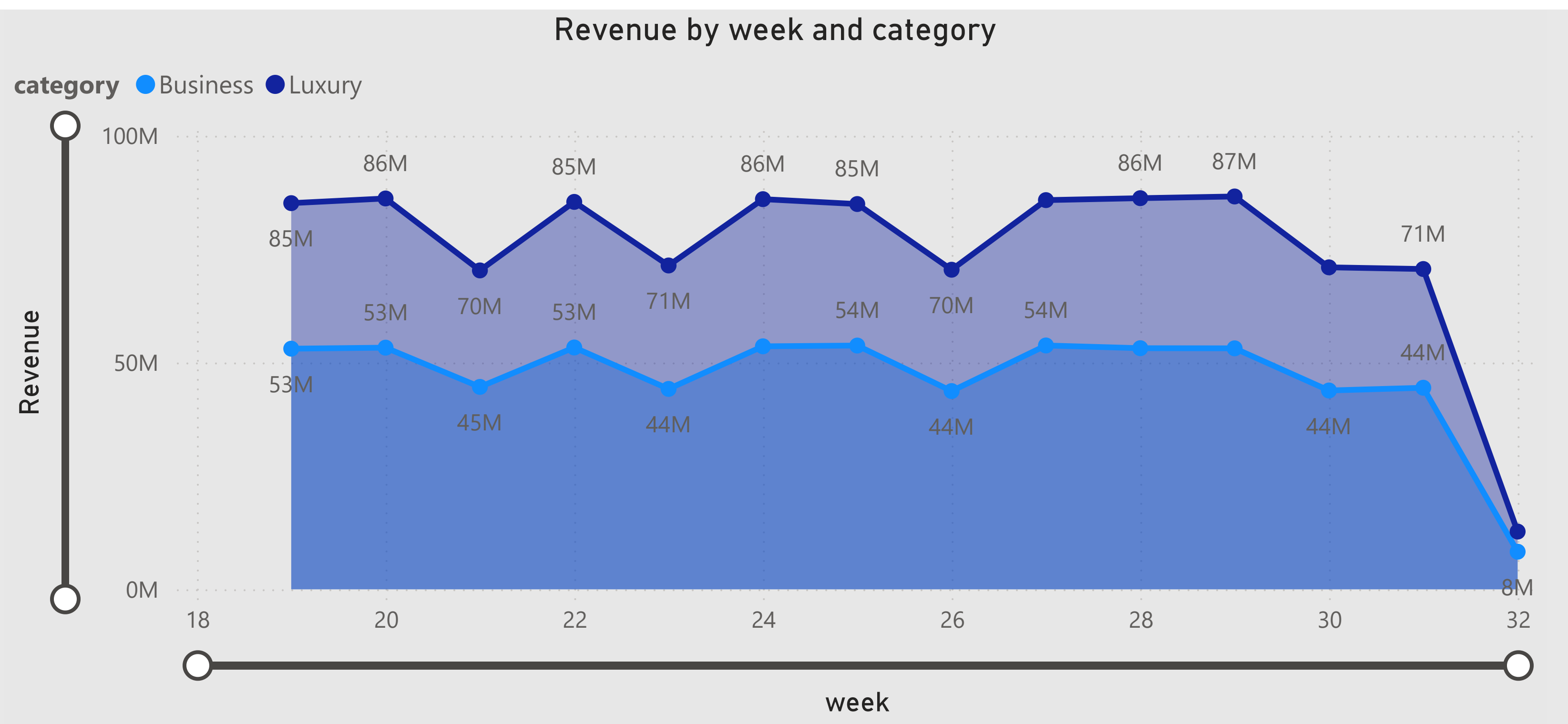
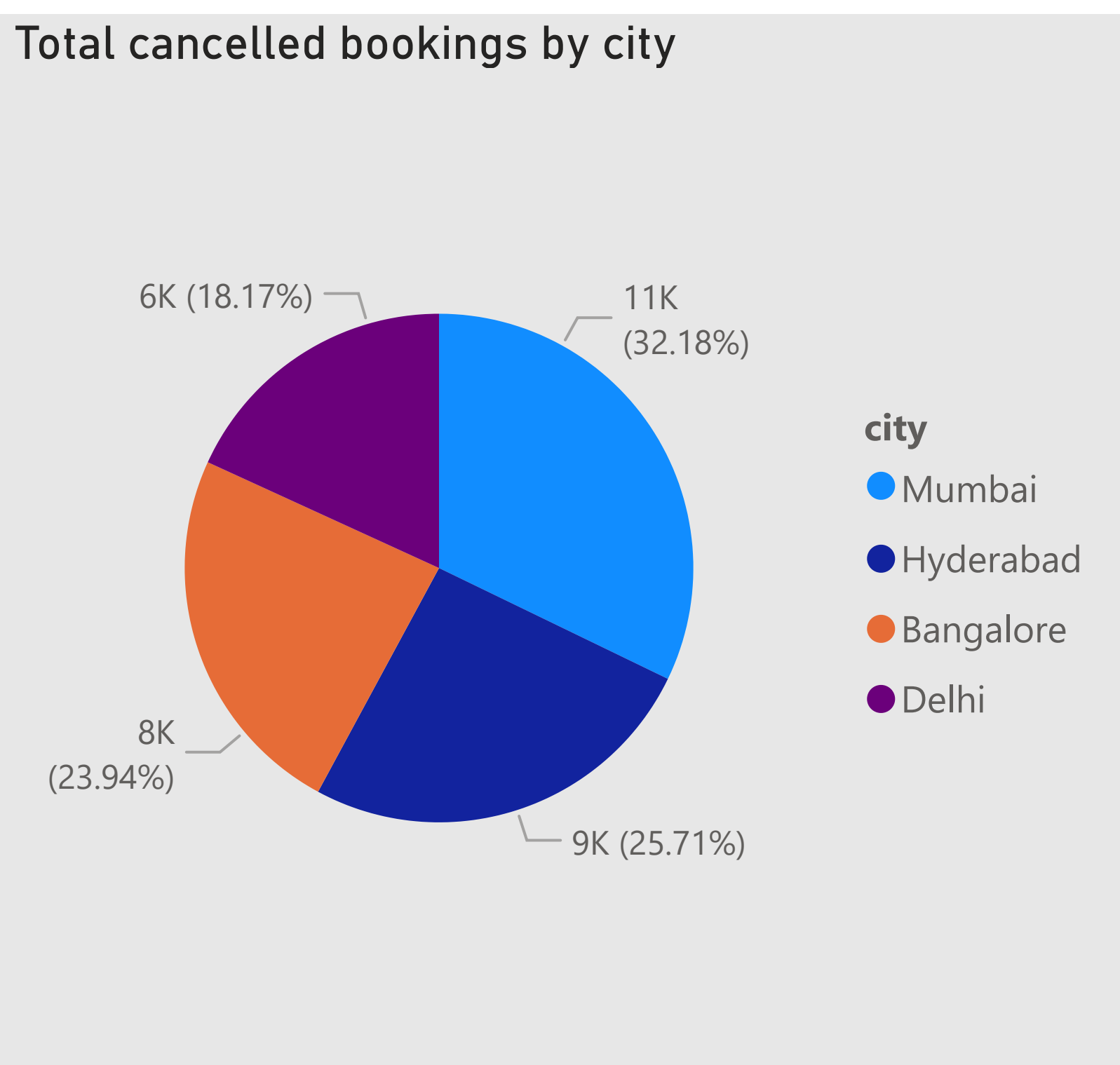
7.35K

DBRN

1.46K



property_id	property_name	city	category	Revenue	Rev_par	ADR	DBRN	DSRN	DURN	Avg_rating
16558	Atliq Bay	Bangalore	Luxury	<div><div></div></div> 81M		14,183	63.033		44	<div><div></div></div> 4.28
16558	Atliq Bay	Delhi	Luxury	<div><div></div></div> 56M		11,712	52.330		36	<div><div></div></div> 3.07
16558	Atliq Bay	Hyderabad	Luxury	<div><div></div></div> 68M		9,446	79.626		56	<div><div></div></div> 4.31
16558	Atliq Bay	Mumbai	Luxury	<div><div></div></div> 51M		15,167	37.231		26	<div><div></div></div> 2.37
16558	Atliq Blu	Bangalore	Luxury	<div><div></div></div> 72M		12,722	62.297		43	<div><div></div></div> 3.08
16558	Atliq Blu	Delhi	Luxury	<div><div></div></div> 57M		13,115	47.934		33	<div><div></div></div> 4.28
16558	Atliq Blu	Hyderabad	Luxury	<div><div></div></div> 55M		8,676	70.044		49	<div><div></div></div> 4.25
16558	Atliq Blu	Mumbai	Luxury	<div><div></div></div> 73M		14,271	56.264		39	<div><div></div></div> 4.30
16558	Atliq City	Bangalore	Business	<div><div></div></div> 81M		13,680	64.879		45	<div><div></div></div> 4.28
16558	Atliq City	Delhi	Business	<div><div></div></div> 54M		11,714	50.934		36	<div><div></div></div> 3.01
16558	Atliq City	Hyderabad	Business	<div><div></div></div> 60M		9,185	72.011		51	<div><div></div></div> 4.26
16558	Atliq City	Mumbai	Business	<div><div></div></div> 87M		14,629	65.275		45	<div><div></div></div> 3.04
16558	Atliq Exotica	Bangalore	Luxury	<div><div></div></div> 59M		12,751	51.044		36	<div><div></div></div> 3.04
16558	Atliq Exotica	Hyderabad	Luxury	<div><div></div></div> 47M		9,111	57.055		40	<div><div></div></div> 2.33
16558	Atliq Exotica	Mumbai	Luxury	<div><div></div></div> 210M		15,755	146.429		103	<div><div></div></div> 4.32
16558	Atliq Exotica	Bangalore	Luxury	<div><div></div></div> 54M		12,468	47.428		33	<div><div></div></div> 2.37
Total				1688M	7,337	12,696	1,460.868	2,528	1,025	3.62



KPI's

12,696.12	0.00	3.62	0.25	1,462.93	2,528.00	0.00	1,026.21	0.05	92
ADR	ADr change	Avg_rating	Cancellatio...	DBRN	DSRN	DSRN_cha...	DURN	No show r...	No. of days
0.28	58%	70.15%	0.01	7,347.15	0.28	1708771...	-0.82	33420	94411
occupancy...	Occupancy...	realisation %	Realisation...	Rev_par	Rev_par ch...	Revenue	Revenue_c...	Total cance...	Total checked...
6759	134590	134590	232576	205136	274134	1708771...	2007546215		
Total No s...	Total_book...	Total_succ...	Total_capa...	Sum of rati...	Sum of no...	Sum of rev...	Sum of reven...		

Sum of successful\_bookings by property\_name



revenue\_realized by booking\_status

