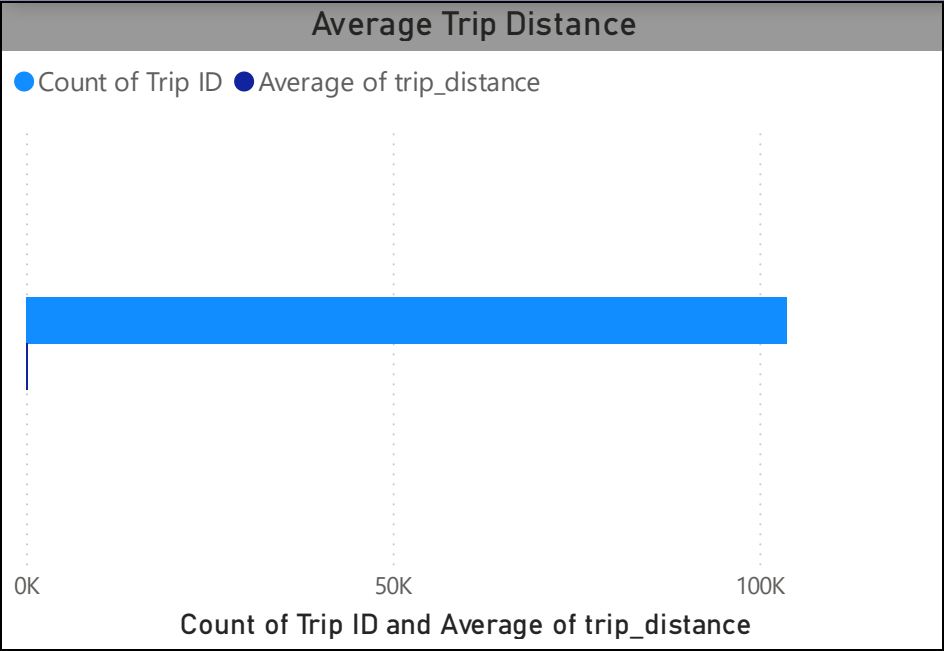
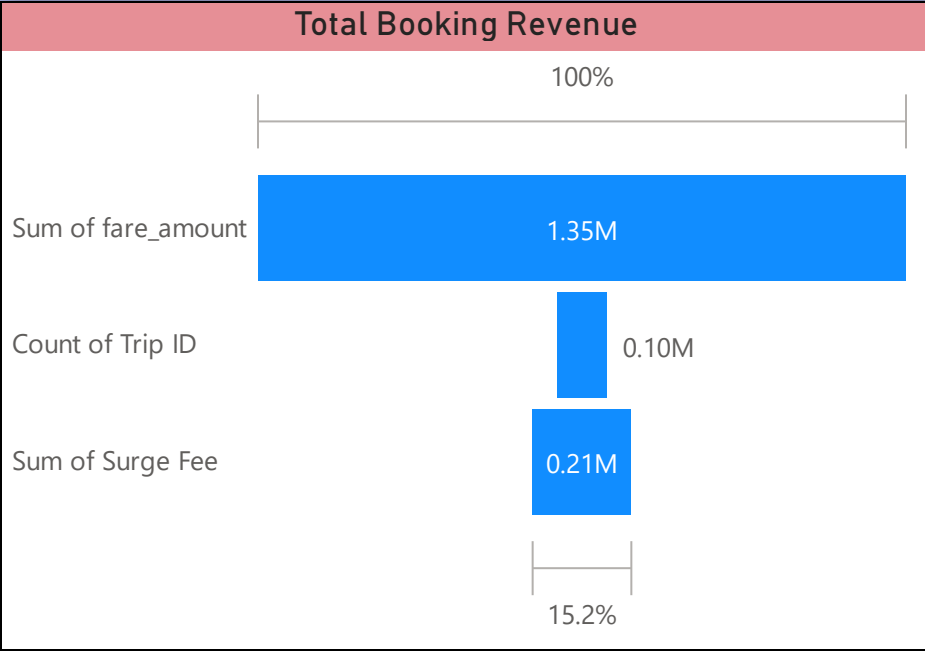
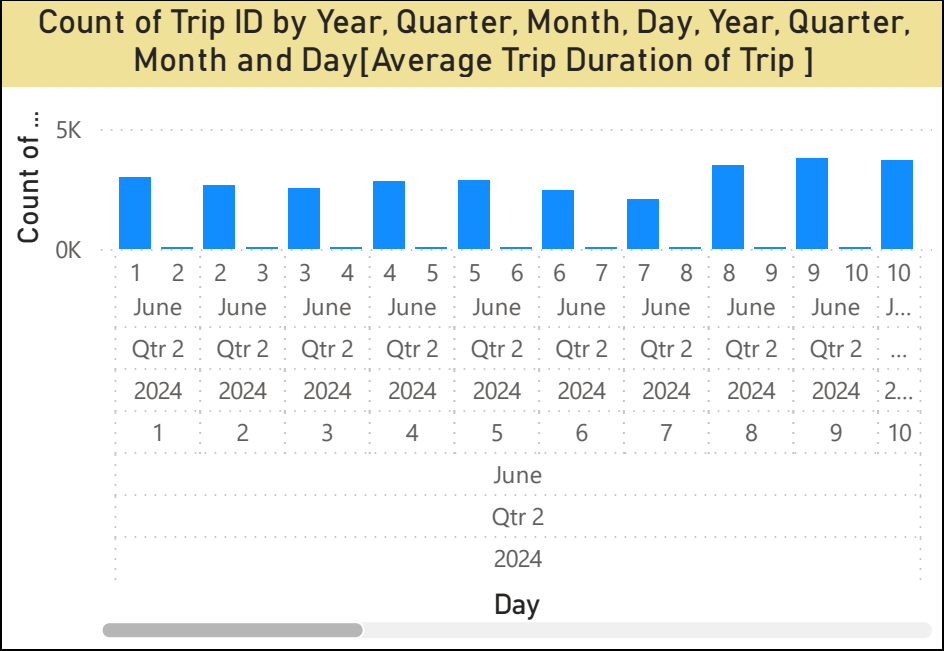
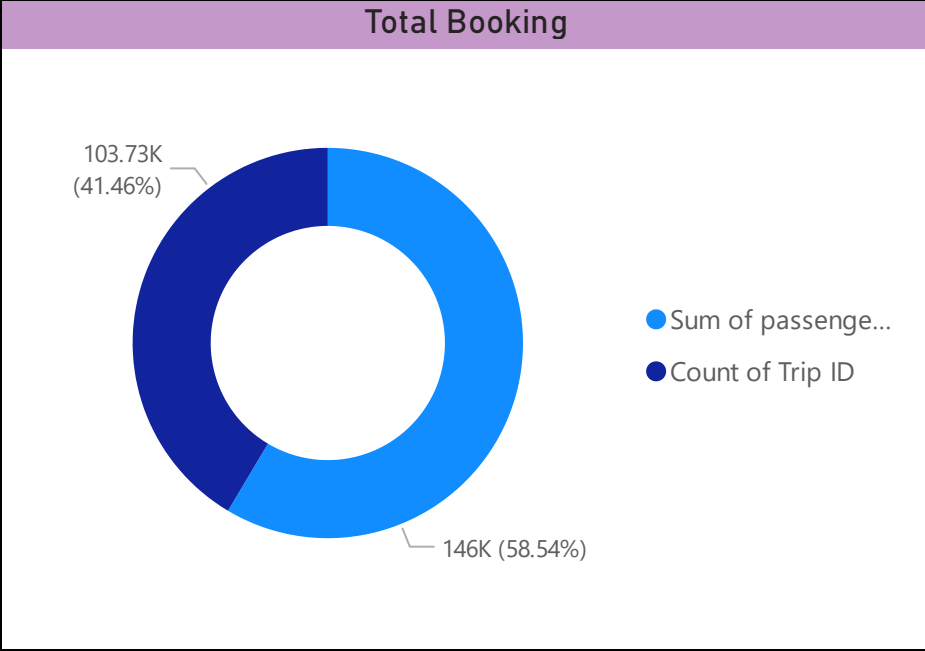


Uber Trip Data



1.35M

Sum of fare_amount

3.36

Average of trip_distance

146K

Sum of passenger_count

103.73K

Count of Trip ID

Year, Quarter, Month, Day

2024

Trip ID	Sum of trip_distance	Sum of fare_amount	Sum of Surge Fee
1	5.60	19.50	2.00
2	1.72	8.00	0.00
3	3.41	13.00	0.00
4	1.81	9.00	0.00
5	1.89	8.00	0.00
6	3.29	14.00	0.00
7	2.05	8.50	0.00
8	3.54	12.50	0.00
9	1.10	5.50	0.00
10	1.90	9.00	2.55
11	6.66	22.00	6.45
12	13.12	36.50	0.00
13	12.59	37.00	0.00
14	1.10	5.50	0.00
15	9.00	27.00	0.00
16	2.12	8.00	2.36
17	3.00	12.00	1.00
18	3.10	11.50	3.05
19	5.63	19.00	2.28
20	1.53	6.50	2.06
21	1.70	8.50	0.00
22	5.80	19.50	6.00
23	2.50	10.50	0.00
24	4.59	17.00	4.16
26	1.08	7.00	0.00
27	1.90	7.00	0.00
28	8.18	27.00	6.16
29	6.54	20.50	3.00
30	3.68	14.00	5.00
31	1.90	8.50	0.00
Total	3,48,933.81	13,48,291.45	2,05,381.36

