

## 1. Create a Registration Page (Sample)



EDUCATION.  
SCHOOL OF MEDICINE

### Registration Form

This space is where you can share information on the section, such as: topic, discussion points, goals and activities.

DATE OF REGISTRATION

 /  / 

#### PERSONAL INFORMATION

Full Name :	<input type="text"/>		
Nickname :	<input type="text"/>	Place Of Birth :	<input type="text"/>
Date of Birth :	<input type="text"/> / <input type="text"/> / <input type="text"/>	Nationality :	<input type="text"/>
Email :	<input type="text"/>		
Gender :	<input type="checkbox"/> Male <input type="checkbox"/> Female	Domicile :	<input type="text"/>
Marital Status :	<input type="text"/>	CP Domicile :	<input type="text"/>
Country :	<input type="text"/>	Start Time :	<input type="text"/>
National Id No:	<input type="text"/>	Post Code :	<input type="text"/>
		Phone :	<input type="text"/>

#### ADDRESS

Present Address :	<input type="text"/>		
The City :	<input type="text"/>	Present State :	<input type="text"/>
Zip Code :	<input type="text"/>	Student Trustee :	<input type="text"/>

#### ADDRESS SCHOOL :

A : 123 Anywhere St., Any City, ST 12345

P : +123-456-7890 E : hello@reallygreatsite.com

Register Signature

Officer Signature

#### THANK YOU FOR REGISTRATION

Write your instructions here. You can add details or examples to help your reader along!

## STUDENT REGISTRATION FORM

FIRST NAME	<input type="text"/>	(max 30 characters a-z and A-Z)																										
LAST NAME	<input type="text"/>	(max 30 characters a-z and A-Z)																										
DATE OF BIRTH	Day: <input type="text"/> Month: <input type="text"/> Year: <input type="text"/>																											
EMAIL ID	<input type="text"/>																											
MOBILE NUMBER	<input type="text"/>	(10 digit number)																										
GENDER	Male <input type="radio"/> Female <input type="radio"/>																											
ADDRESS	<input type="text"/>																											
CITY	<input type="text"/>	(max 30 characters a-z and A-Z)																										
PIN CODE	<input type="text"/>	(6 digit number)																										
STATE	<input type="text"/>	(max 30 characters a-z and A-Z)																										
COUNTRY	<input type="text" value="India"/>																											
HOBBIES	Drawing <input type="checkbox"/> Singing <input type="checkbox"/> Dancing <input type="checkbox"/> Sketching <input type="checkbox"/> Others <input type="checkbox"/> <input type="text"/>																											
QUALIFICATION	<table><thead><tr><th>Sl.No.</th><th>Examination</th><th>Board</th><th>Percentage</th><th>Year of Passing</th></tr></thead><tbody><tr><td>1</td><td>Class X</td><td><input type="text"/></td><td><input type="text"/></td><td><input type="text"/></td></tr><tr><td>2</td><td>Class XII</td><td><input type="text"/></td><td><input type="text"/></td><td><input type="text"/></td></tr><tr><td>3</td><td>Graduation</td><td><input type="text"/></td><td><input type="text"/></td><td><input type="text"/></td></tr><tr><td>4</td><td>Masters</td><td><input type="text"/></td><td><input type="text"/></td><td><input type="text"/></td></tr></tbody></table> <div>(10 char max) (upto 2 decimal)</div>			Sl.No.	Examination	Board	Percentage	Year of Passing	1	Class X	<input type="text"/>	<input type="text"/>	<input type="text"/>	2	Class XII	<input type="text"/>	<input type="text"/>	<input type="text"/>	3	Graduation	<input type="text"/>	<input type="text"/>	<input type="text"/>	4	Masters	<input type="text"/>	<input type="text"/>	<input type="text"/>
Sl.No.	Examination	Board	Percentage	Year of Passing																								
1	Class X	<input type="text"/>	<input type="text"/>	<input type="text"/>																								
2	Class XII	<input type="text"/>	<input type="text"/>	<input type="text"/>																								
3	Graduation	<input type="text"/>	<input type="text"/>	<input type="text"/>																								
4	Masters	<input type="text"/>	<input type="text"/>	<input type="text"/>																								
COURSES APPLIED FOR	BCA <input type="radio"/> B.Com <input type="radio"/> B.Sc <input type="radio"/> B.A <input type="radio"/>																											
<div>Submit Reset</div>																												

## 2. Create a Sign Up page

(Sample)

The image shows a sample 'Member Signup Form' interface. At the top, there is a toolbar with a 'Manage Fields' button and several icons: a plus sign, a gear, a document, a pencil, a double left arrow, a crown, and a question mark. The form itself is titled 'Member Signup Form' and contains the following elements:




- A large heading 'Sign Up'.
- Four input fields labeled 'First Name', 'Last Name', 'Email', and 'Password'.
- A link 'Already a member? Log In'.
- A black 'Sign up' button.
- A red error message placeholder at the bottom: 'If an error occurs when filling a form, a message will show here.'

The form is enclosed in a blue border with corner handles, and there are download icons at the top and bottom center.

)

**3. Create a Sign In page:**  
**(Sample)**

**Sign in**

Or sign in using E-Mail Address

Email

Password

[Forgot your password?](#)

**SIGN IN**

**Create,  
Account!**

Sign up if you still don't have an account ...

**SIGN UP**

**Welcome!**  
Create your account.  
For Free!

Sign Up

**Login**

Username/Email address \*

Codewithrandom@gmail.com

Password \*

.....

Sign In

[Forgot password?](#)

#### 4.Create a Contact Us form (Sample)

**Get in touch**

Name  
HTML CSS Tutorials

Email  
htmlcss3tutorials@gmail.com

Phone  
+91 1234567890

Address  
123 Street, Bangalore, India, 500001

f t i y

**Contact Us**

Full Name

HTMLCSS Tutorials

Email ID

hhhh@

Website

Contact Number

Message

Submit