
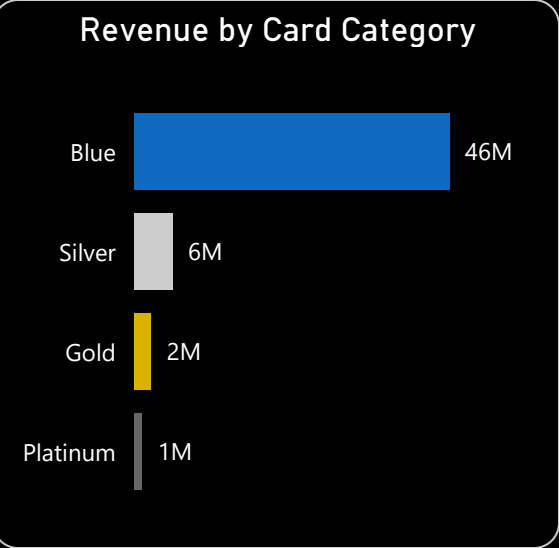
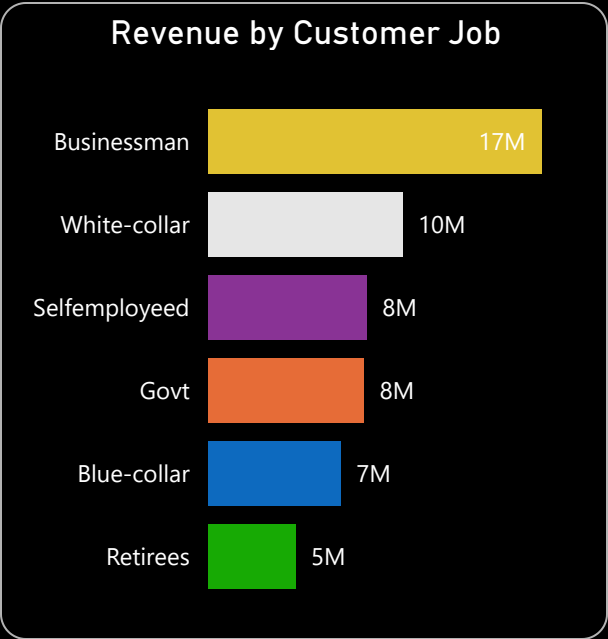
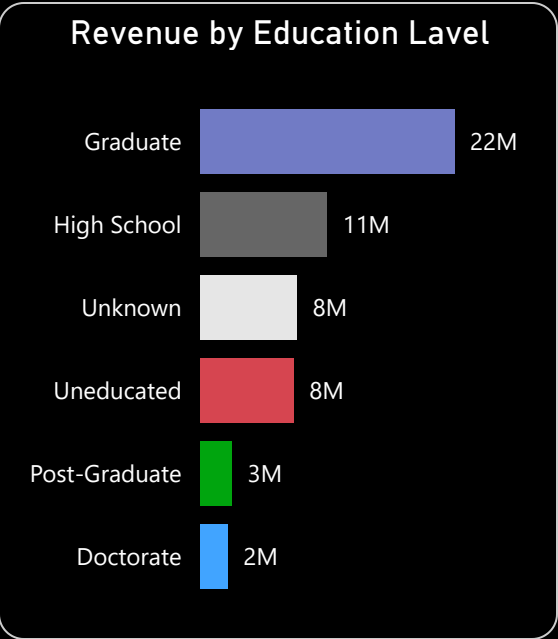
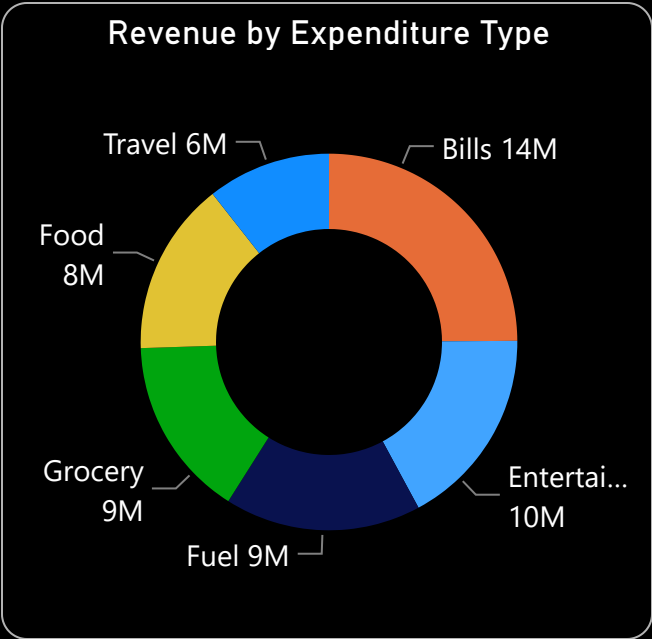
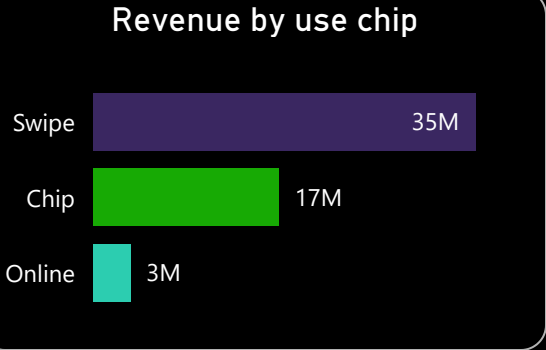
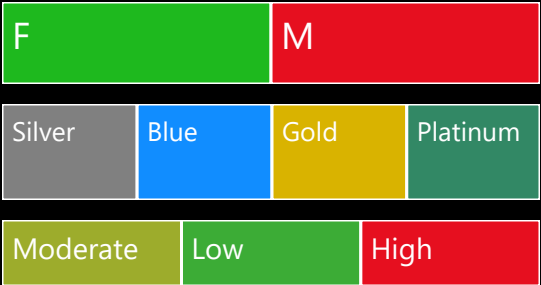
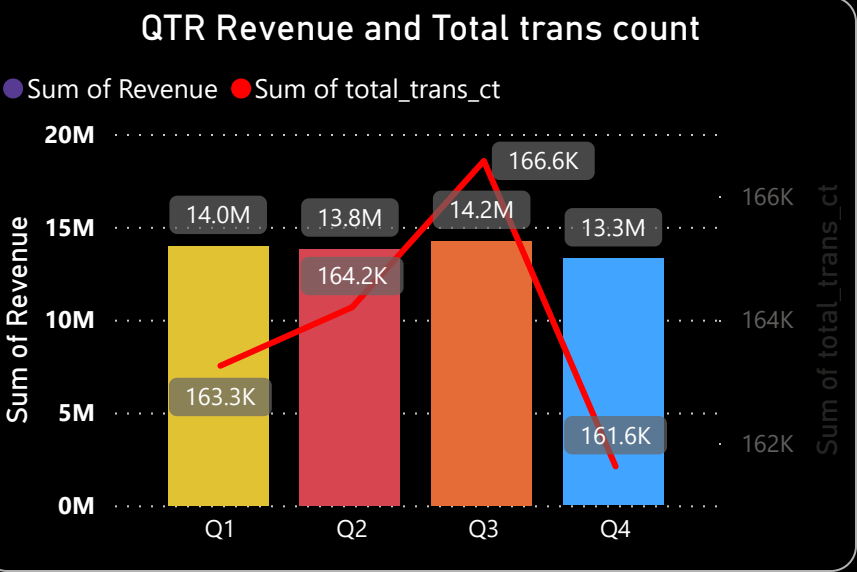


Credit Card Transaction Report



Total Revenue	Total Interest	Total Transcation	Total Trans. Count
55M	7.8M	45M	656K

card_category	Sum of Revenue	Sum of total_trans_amt	Sum of interest_earned
Blue	46139398	36957875	6495888
Silver	5586332	4586746	812081
Gold	2454072	2024078	373784
Platinum	1135608	953314	161629
Total	55315410	44522013	7843382



Credit Card Customer Report

Q4

Q3

Q2

Q1

Week start

All

Silver

Blue

Gold

Platinum

Swipe

Online

Chip

Total Revenue

55M

Total Interest

7.8M

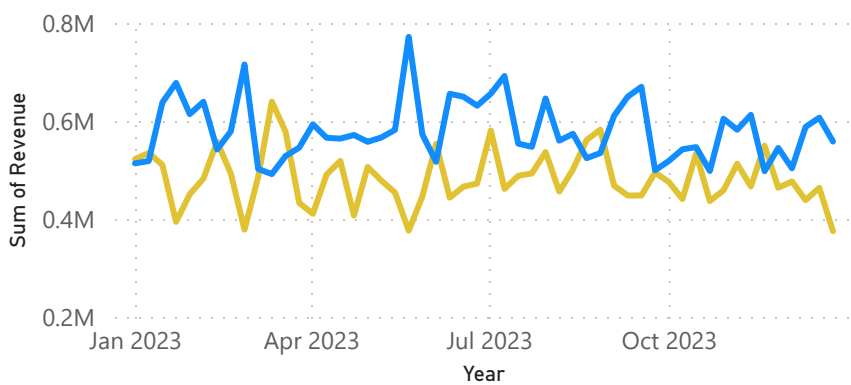
Income

576M

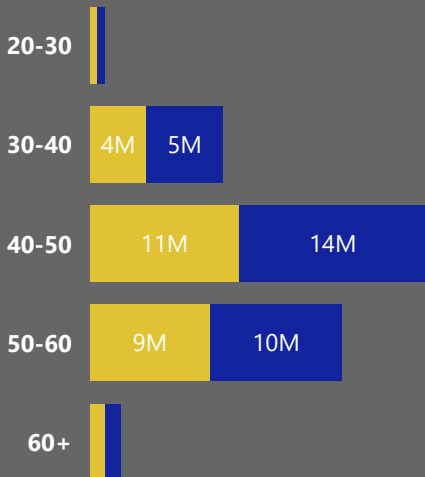
CSS

3.19

Revenue by Year, Month, Day and Gender



Revenue by Age Group



M

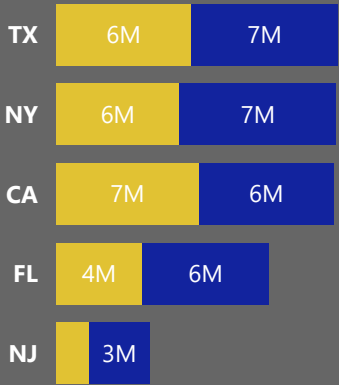
30M

F


25M

customer_job	Sum of Revenue	Sum of interest_earned	Sum of income
Businessman	17387832	2539390	186959919
White-collar	10114656	1441074	103930055
Selfemployeed	8261758	1119742	75313288
Govt	8111701	1160016	88773989
Blue-collar	6904279	952801	72262158
Retirees	4535184	630359	48675030
Total	55315410	7843382	575914439

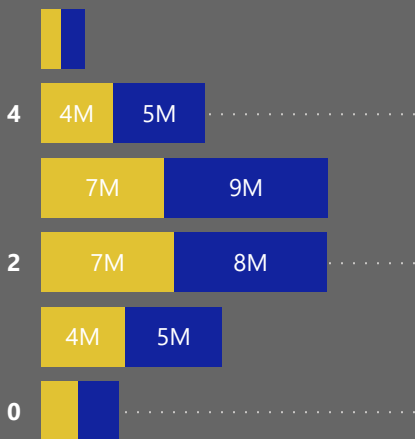
Top 5 States



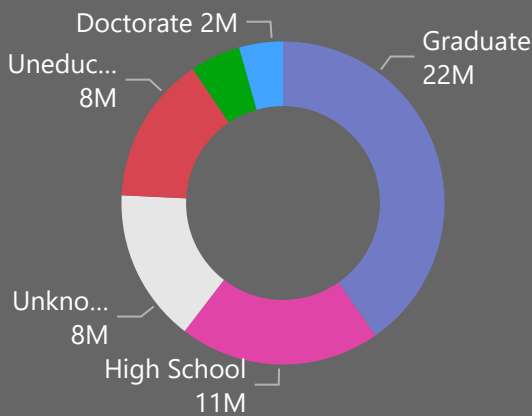
Revenue by Marital Status



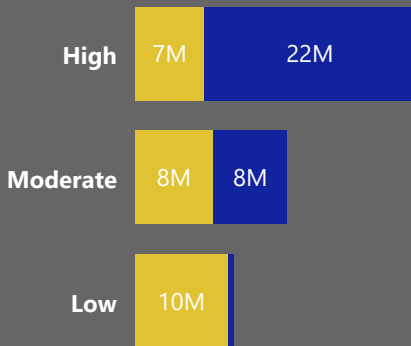
Revenue by Dependent Type



Revenue by Education



Revenue by Income Group



week_num2	Previous_week_Revenue	Current_week_Revenue	WoW_revenue
52	1070439	933134	-12.8%
51	1026549	1070439	4.3%
50	980152	1026549	4.7%
49	1008777	980152	-2.8%
48	1047120	1008777	-3.7%
47	1078915	1047120	-2.9%
Total	1070439	933134	-12.8%

delinquent_acc %GT Count of delinquent_acc

0	93.93%
1	6.07%
Total	100.00%

activation_30_days	Blue-collar	Businessman	Govt	Retirees	Selfemployed	White-collar	Total
0	6.70%	7.96%	6.35%	4.23%	10.68%	6.60%	42.53%
1	8.92%	10.84%	8.74%	5.52%	14.79%	8.66%	57.47%
Total	15.62%	18.81%	15.09%	9.75%	25.47%	15.26%	100.00%

Sum of total_trans_amt by Month, Day and week_num2

