

Attrition & Workforce Overview

Department

Location

Gender: M (1)

Select date range

Active Headcount

486

New Joins

750

Exits

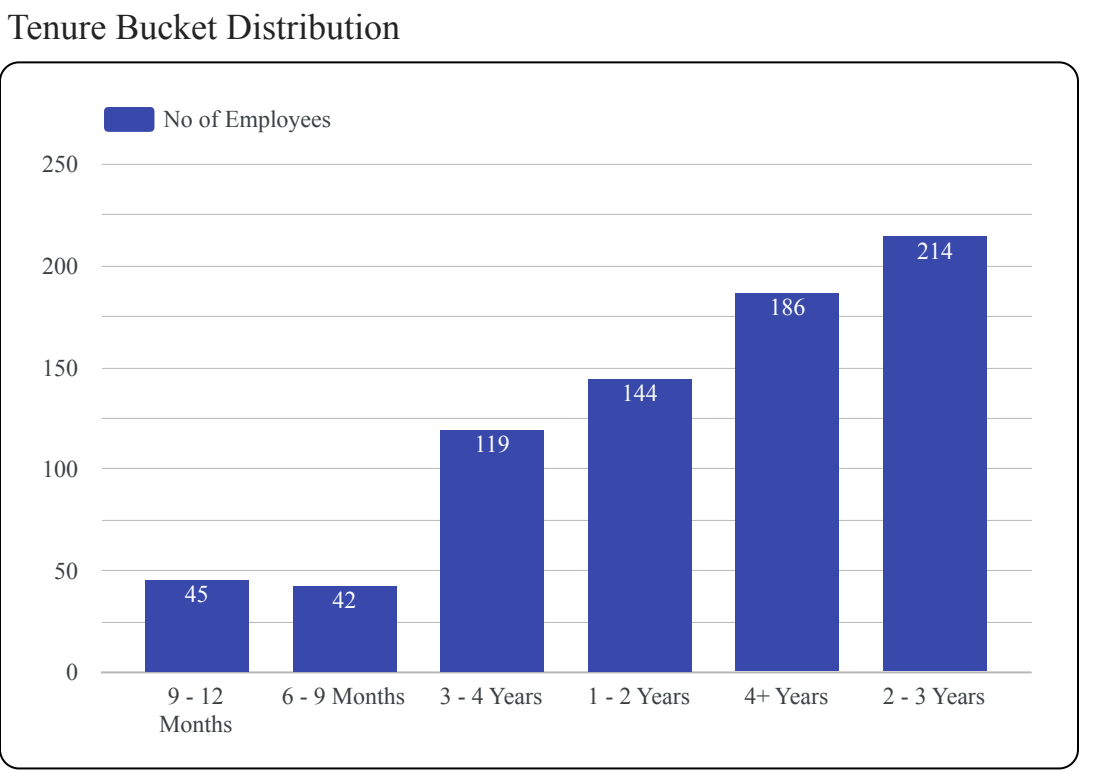
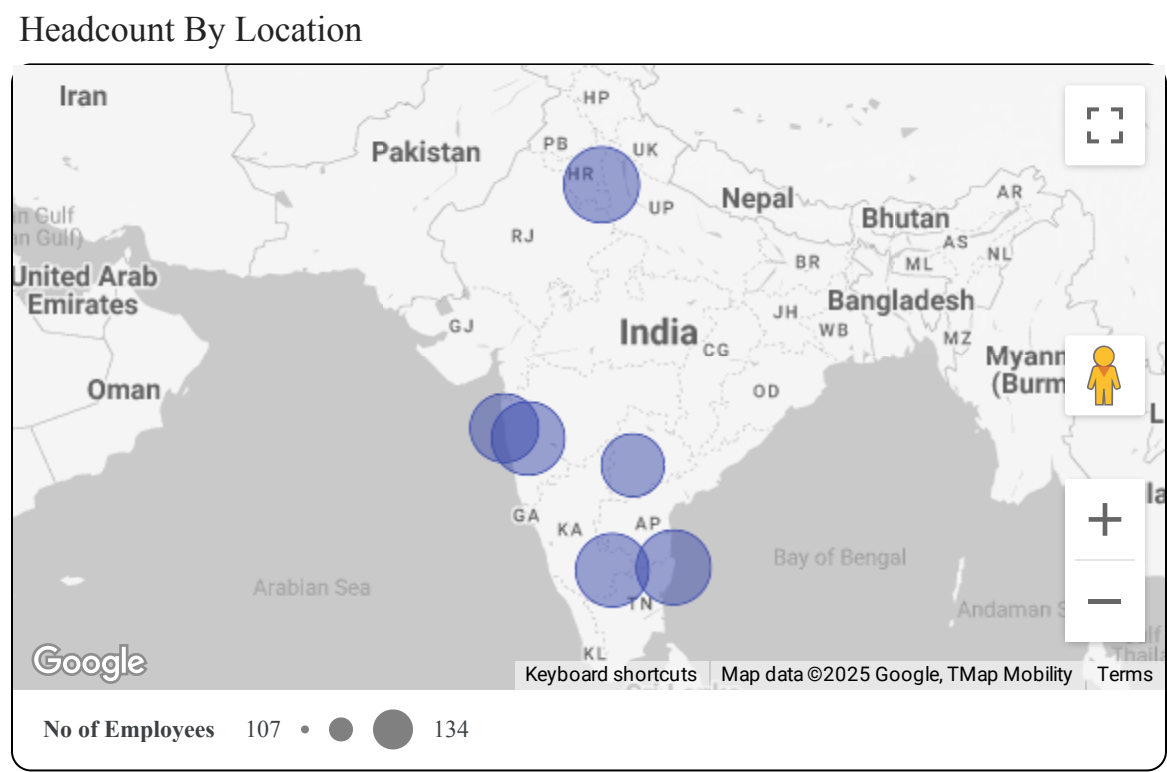
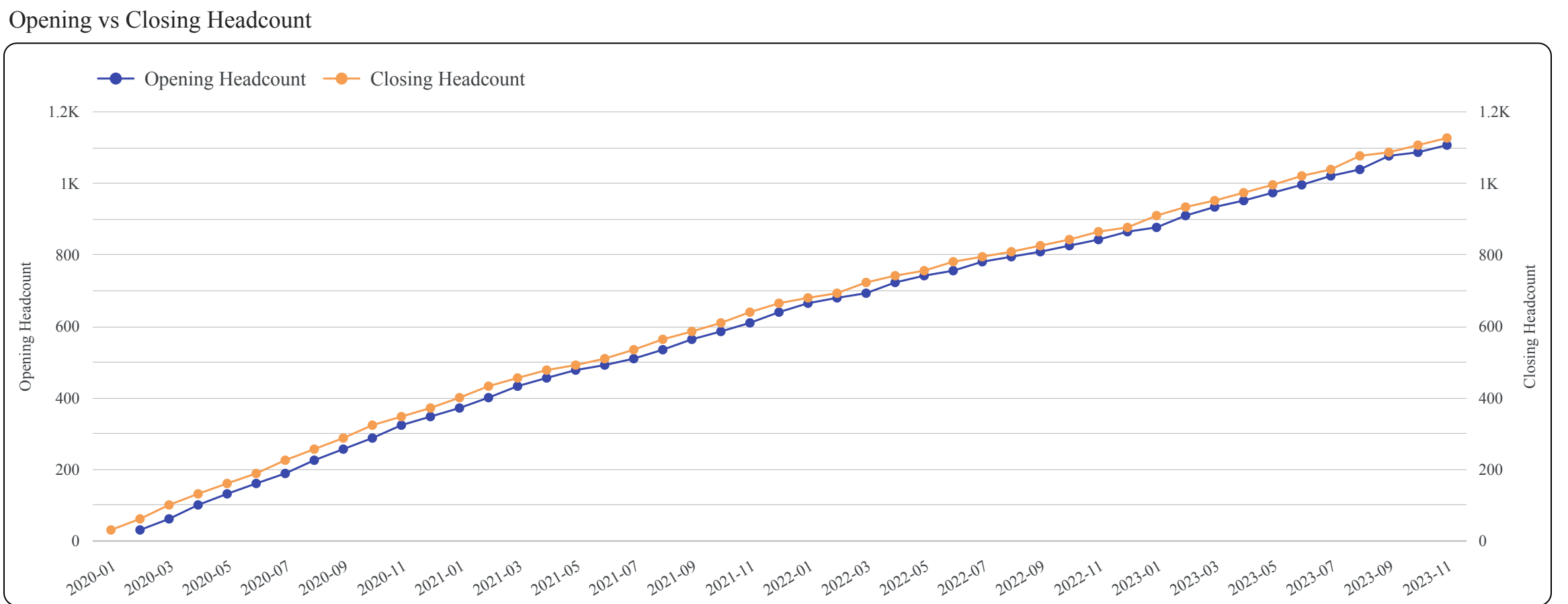
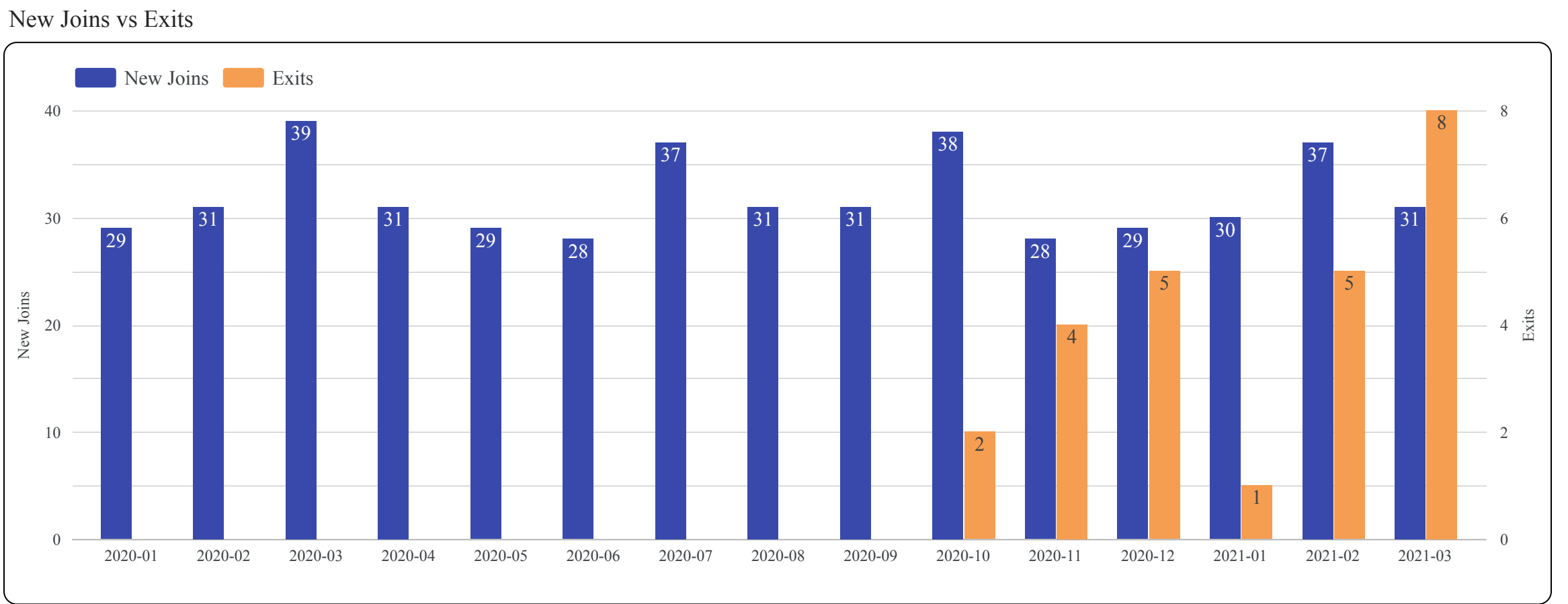
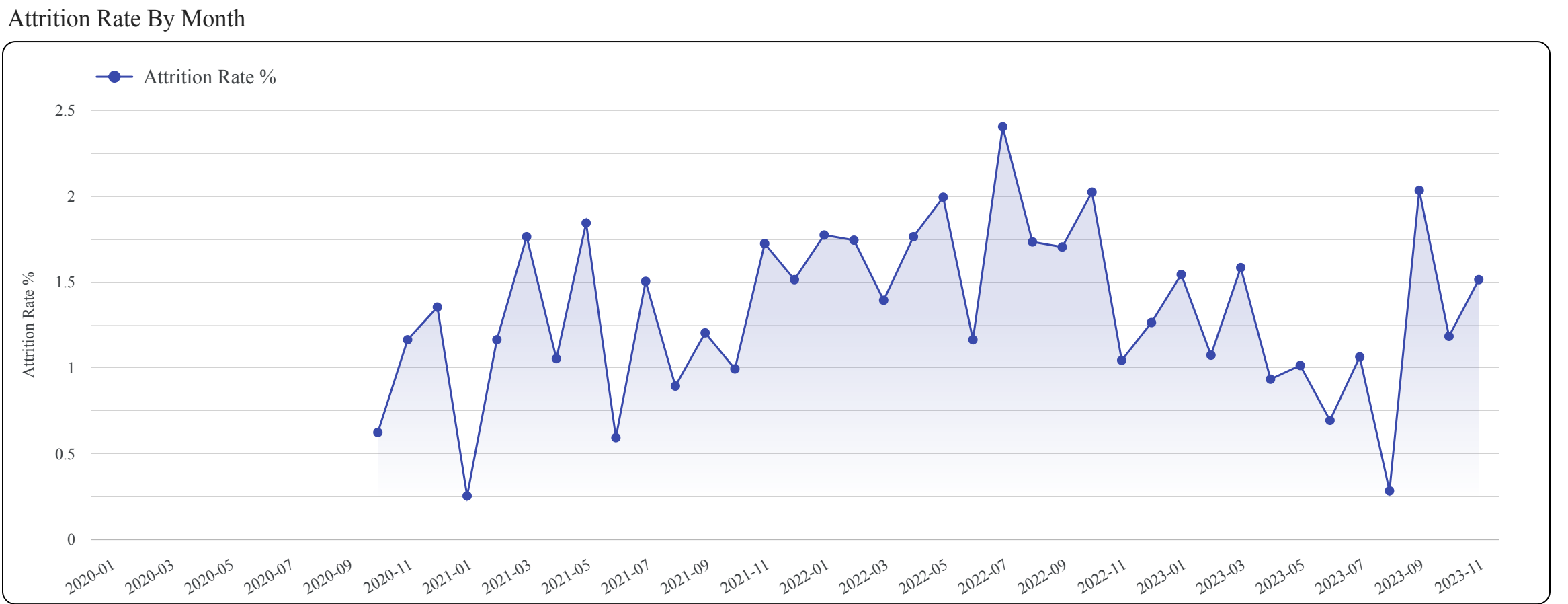
264

Avg Attrition %

1.32

Average Tenure (Years)

2.83



Department wise Avg Tenure and Avg Attrition Rate		
Department	Avg Tenure Days	Avg Attrition Rate
Operations	981.7	1.26
Marketing	1,001.46	1.32
Sales	1,018.32	1.34
Finance	1,059.43	1.27
HR	1,065.12	1.33
Tech Support	1,088.09	1.33

Employee Details										
	Emp ID	Emp Name	Department	Location	Manager Name	Joining Date	Exit Date	Tenure Days	Employee Status	Employment Type
1.	2350	Employee_2350	Operations	Delhi	Amit Joshi	Jan 8, 2020	null	2111	Active	Full-time
2.	1525	Employee_1525	Finance	Delhi	Amit Joshi	Jan 9, 2020	null	2110	Active	Intern
3.	1379	Employee_1379	HR	Chennai	Nisha Patel	Jan 17, 2020	null	2102	Active	Intern
4.	1134	Employee_1134	Finance	Chennai	Meena Das	Jan 17, 2020	null	2102	Active	Intern
5.	1506	Employee_1506	Tech Support	Pune	Meena Das	Jan 20, 2020	null	2099	Active	Intern
6.	2285	Employee_2285	Operations	Pune	Nisha Patel	Jan 22, 2020	null	2097	Active	Intern
7.	1801	Employee_1801	Operations	Delhi	Rahul Nair	Jan 25, 2020	null	2094	Active	Full-time
8.	1533	Employee_1533	HR	Bangalore	Rajesh Rao	Jan 27, 2020	null	2092	Active	Full-time
9.	2271	Employee_2271	Tech Support	Pune	Rahul Nair	Jan 28, 2020	null	2091	Active	Intern
10.	1605	Employee_1605	Sales	Mumbai	Rahul Nair	Feb 1, 2020	null	2087	Active	Intern
11.	2147	Employee_2147	Tech Support	Bangalore	Rajesh Rao	Feb 2, 2020	null	2086	Active	Full-time

1 - 100 / 750