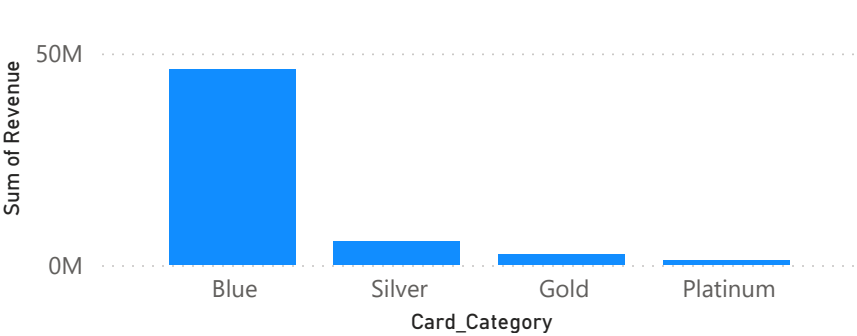
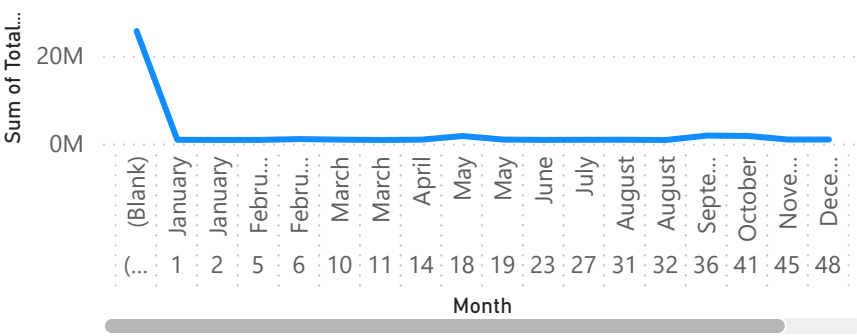


Sum of Revenue by Card_Category



Week_Num	Previous_week_Revenue	Current_week_Revenue	wow_revenue
Week-1	31872400	1035629	-0.9
Week-10		2109566	
Week-11	1099909	1131281	0.0
Week-12		31872400	
Week-13		31872400	
Total	1131281	1078915	-0.0

Sum of Total_Trans_Amt by Week_num2 and Month



Delinquent_Acc	Blue-collar	Businessman	Govt	Retirees	Selfemployeed	White-collar	Total
0	0.00%	0.00%	0.00%	0.00%	0.00%	0.00%	0.00%
1	14.17%	16.45%	18.40%	9.93%	27.20%	13.84%	100.00%
Total	14.17%	16.45%	18.40%	9.93%	27.20%	13.84%	100.00%

Activation_30_Days	%GT Count of Activation_30_Days
0	42.53%
1	57.47%
Total	100.00%

Credit card Transaction

Week_Start_Date

All

Q4

Q3

Q2

Q1

55M

Sum of Revenue

45M

Sum of Total_T...

Total Interest

8M

Sum of Interest...

656K

Sum of Total_Tr...

F

M

Silver

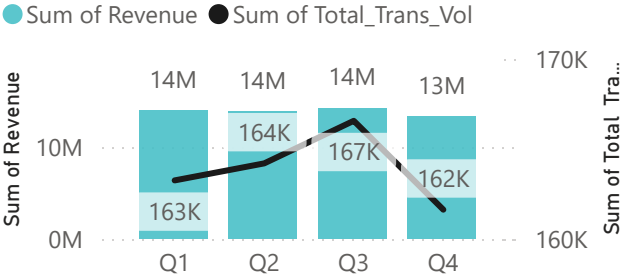
Blue

Gold

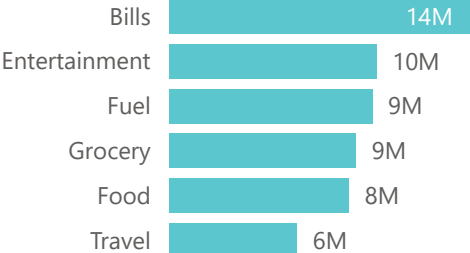
Platinum

Card_Category	Sum of Revenue	Sum of Total_Trans_Amt	Sum of Interest_Earned
Blue	46139398	36957875	6,495,887.1
Gold	2454072	2024078	373,784.1
Platinum	1135608	953314	161,629.1
Silver	5586332	4586746	812,081.1
Total	55315410	44522013	7,843,382.1

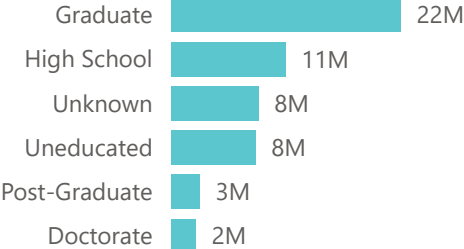
Sum of Revenue and Sum of Total_Trans_Vol by Qtr



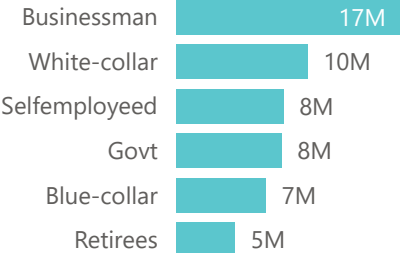
Revevenue by Expenditure Type



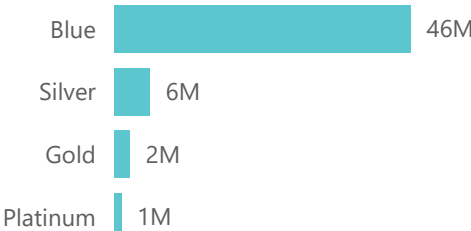
Revenue by Education sector



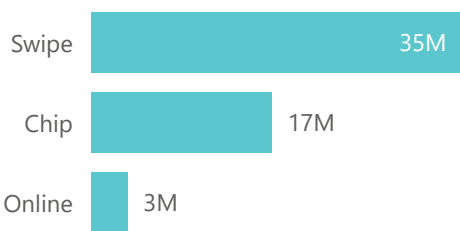
Revevenue by Job Sector



Revevenue by Card category



Revevenue by Chip Type



Credit card Customer

Revenue
55M

Income
576M

Total Interest
8M

CSS
3.19

Week_Start_Date

All

Q4

Q3

Q2

Q1

F

M

Silver

Blue

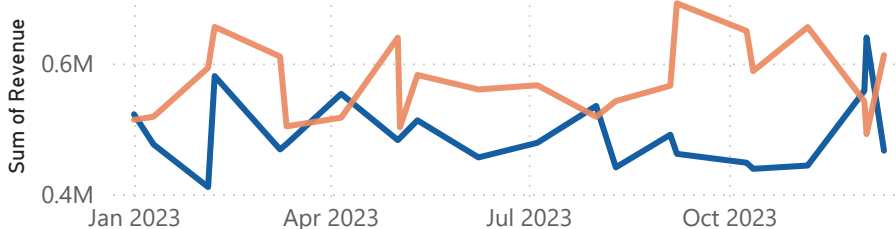
Gold

Platin...

M

F

Revenue by Week



Revenue by Marital Status

Gen... ● F ● M

Married

13M

15M

Single

11M

12M

Unknown

Revenue by Education sector

Gen... ● F ● M

High

7M

22M

Med

8M

8M

Low

10M

Revenue by Age group

Gen... ● F ● M

20-30

30-40

40-50

50-60

60+

5M

11M

14M

9M

10M

Revenue by Dependent count

Gen... ● F ● M

4

4M

5M

7M

9M

2

7M

8M

0

4M

5M

Revenue by Education sector

Gen... ● F ● M

Graduate

10M

12M

High Scho...

6M

Unknown

Uneducat...

Post-Grad...

Doctorate

Revenue by Top States

Gender ● F ● M

TX

6M

7M

NY

6M

7M

CA

7M

6M

FL

4M

6M

NJ

2M

3M

Customer_Job	Sum of Revenue	Sum of Income	Sum of Interest_Earned
Blue-collar	6904279	72262158	952,800.57
Businessman	17387832	186959919	2,539,390.31
Govt	8111701	88773989	1,160,016.37
Retirees	4535184	48675030	630.359.24
Total	55315410	575914439	7,843,382.23