

Shortlisted Players based on Parameters

Top Orders/Openers

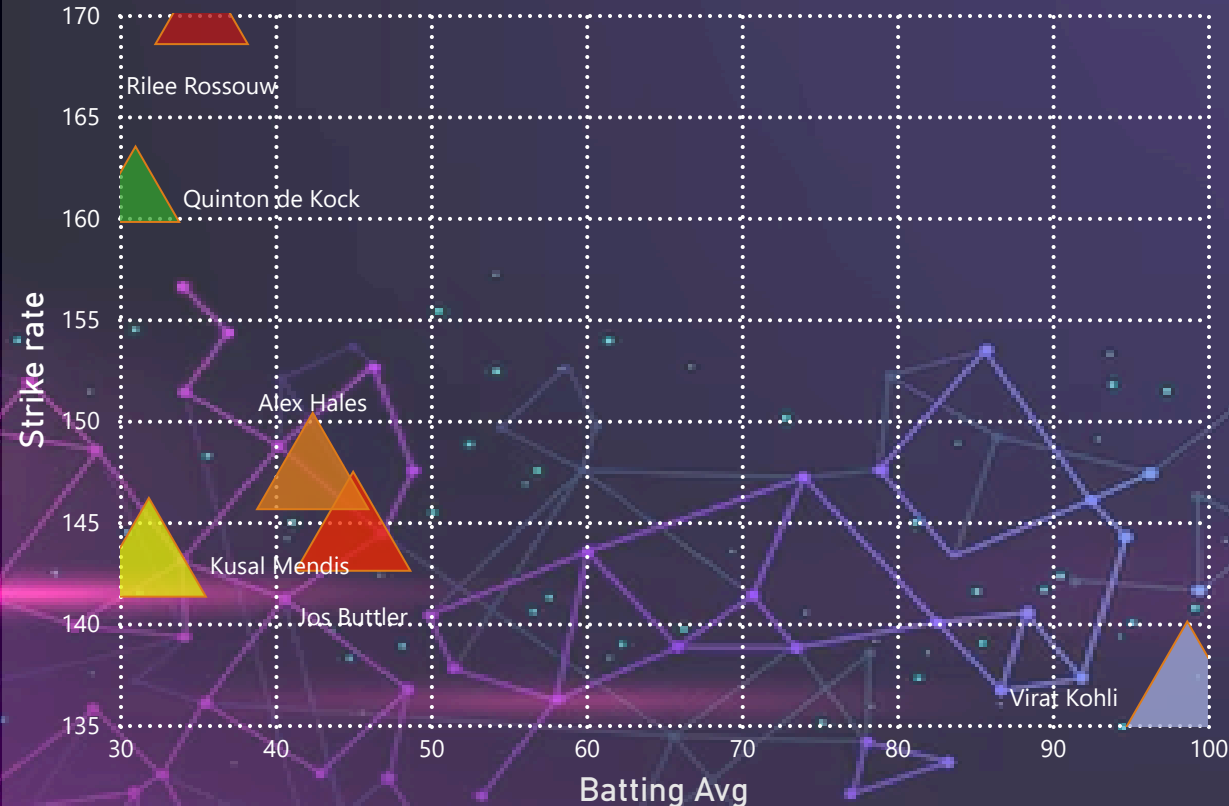
name	team	battingStyle	Total Innings Batted	Total Runs	Total balls faced	Strike rate	Batting Avg	Batting Position	Boundary %
Jos Buttler	England	Right hand Bat	6	225	156	144.23	45.00	1.00	0.61
Kusal Mendis	Sri Lanka	Right hand Bat	8	223	156	142.95	31.86	2.00	0.57
Alex Hales	England	Right hand Bat	6	212	144	147.22	42.40	2.00	0.64
Rilee Rossouw	South Africa	Left hand Bat	4	141	83	169.88	35.25	3.00	0.64
Quinton de Kock	South Africa	Left hand Bat	5	124	77	161.04	31.00	2.00	0.76
Total			29	925	616	150.16	37.00	2.00	0.63

Stages(S-12)

☐ Qualifier

☐ Super 12

Players by Batting Avg. and Strike rate



Consolidate Parameters

20.16

Batting Avg

117.1

Strike rate

0.50

Boundary %

13.65

Avg.balls faced

Shortlisted Players by Parameters

name	team	battingStyle	Total Innings Batted	Total Runs	Avg.balls faced	Strike rate	Batting Avg	Batting Position
Virat Kohli	India	Right hand Bat	6	296	36.17	136.41	98.67	3.00
Suryakumar Yadav	India	Right hand Bat	6	239	21.00	189.68	59.75	4.00
Lorcan Tucker	Ireland	Right hand Bat	7	204	23.29	125.15	40.80	3.00
Glenn Phillips	New Zealand	Right hand Bat	5	201	25.40	158.27	40.20	4.00
Daryl Mitchell	New Zealand	Right hand Bat	4	109	21.25	128.24	54.50	6.00
Total			28	1049	25.64	146.10	55.21	4.00

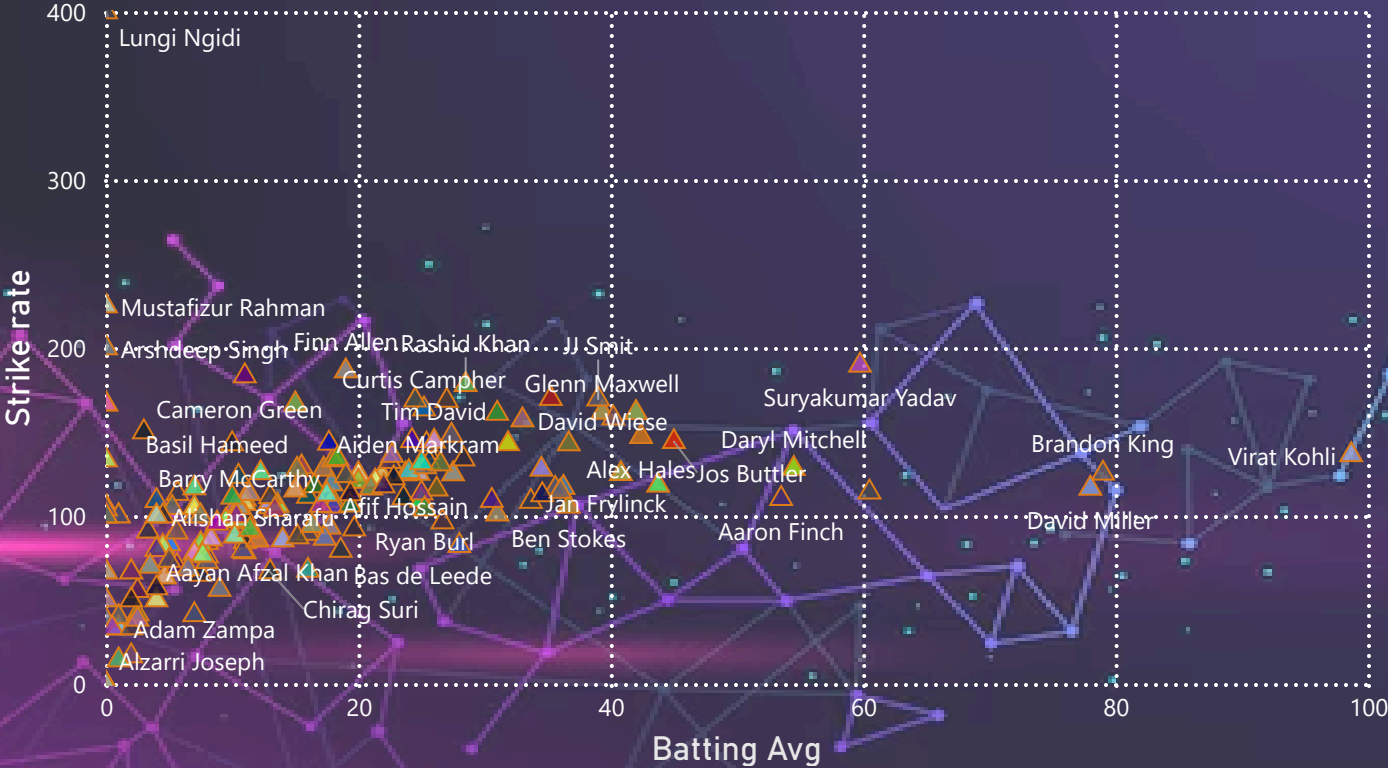
Anchors/Middle Orders

Stages(S-12)

Qualifier

Super 12

Players by batting avg. and strike rate



Consolidate Parameters

20.16

Batting Avg

117.1

Strike rate

13.65

Avg.balls faced

Finisher/Lower Order

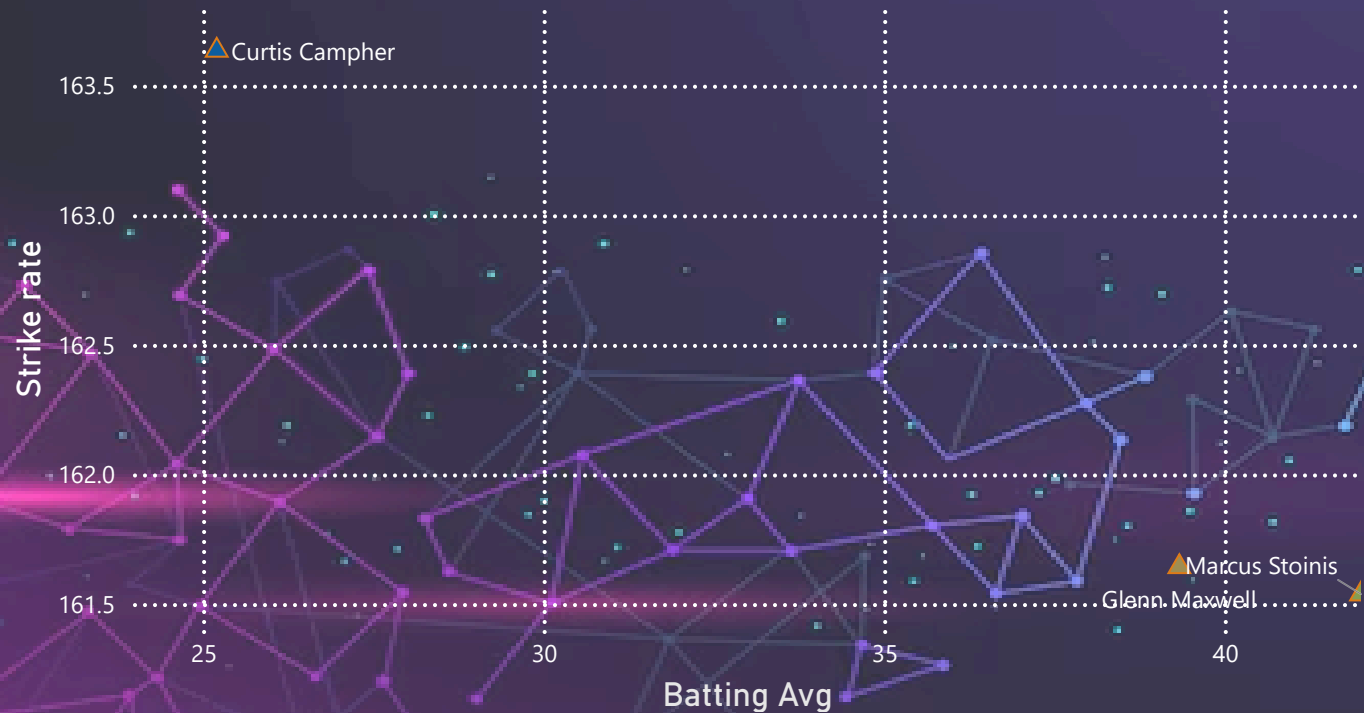
name	team	battingStyle	bowlingStyle	Total Innings Batted	Total Runs	Total balls faced	Strike rate	Batting Avg	Batting Position	Bound
Curtis Campher	Ireland	Right hand Bat	Right arm Medium fast	6	126	77	163.64	25.20	6.00	
Glenn Maxwell	Australia	Right hand Bat	Right arm Offbreak	4	118	73	161.64	39.33	5.00	
Marcus Stoinis	Australia	Right hand Bat	Right arm Medium	4	126	78	161.54	42.00	5.00	
Sikandar Raza	Zimbabwe	Right hand Bat	Right arm Offbreak	8	219	148	147.97	27.38	5.00	
Total				22	589	376	156.65	31.00	5.00	

Stages(S...

☐ Qualifier

☐ Super 12

Batting Avg and Strike rate by name and name



20.16

Batting Avg

117.08

Strike rate

18.43

Bowling Strike Rate

7.32

Economy

All rounders/Middle Order

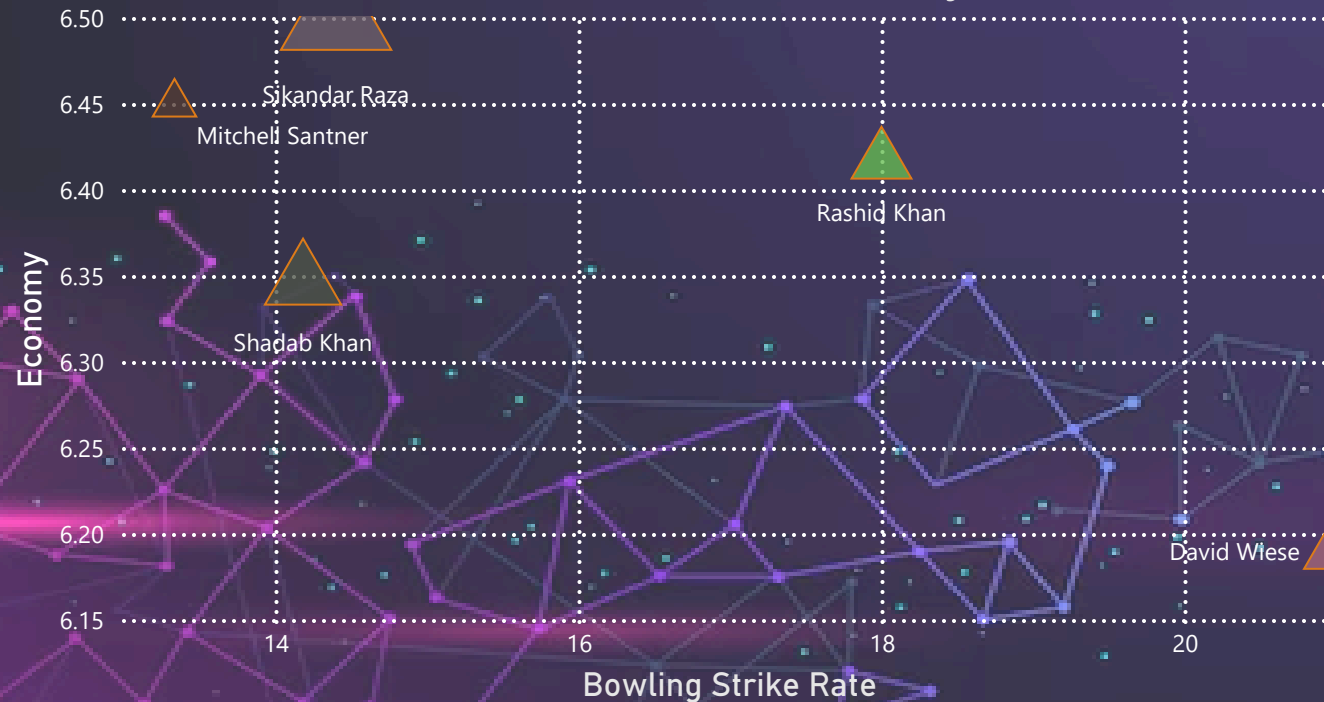
name	team	battingStyle	bowlingStyle	Total Innings Batted	Total Runs	Total Innings Bowled	Strike rate	Batting Avg	wickets	Economy
Rashid Khan	Afghanistan	Right hand Bat	Legbreak Googly	3	57	3	178.13	28.50	4	6.42
Mitchell Santner	New Zealand	Left hand Bat	Slow Left arm Orthodox	3	27	5	168.75	27.00	9	6.45
Shadab Khan	Pakistan	Right hand Bat	Legbreak	6	98	7	168.97	24.50	11	6.35
Sikandar Raza	Zimbabwe	Right hand Bat	Right arm Offbreak	7	219	8	150.00	31.29	10	6.50
Total				19	401	21	159.13	28.64	34	6.43

Stages(S... ✓

☐ Qualifier

☐ Super 12

Bowlers strike rate and Economy



20.16

Batting Avg

117.08

Strike rate

18.43

Bowling Strike Rate

7.32

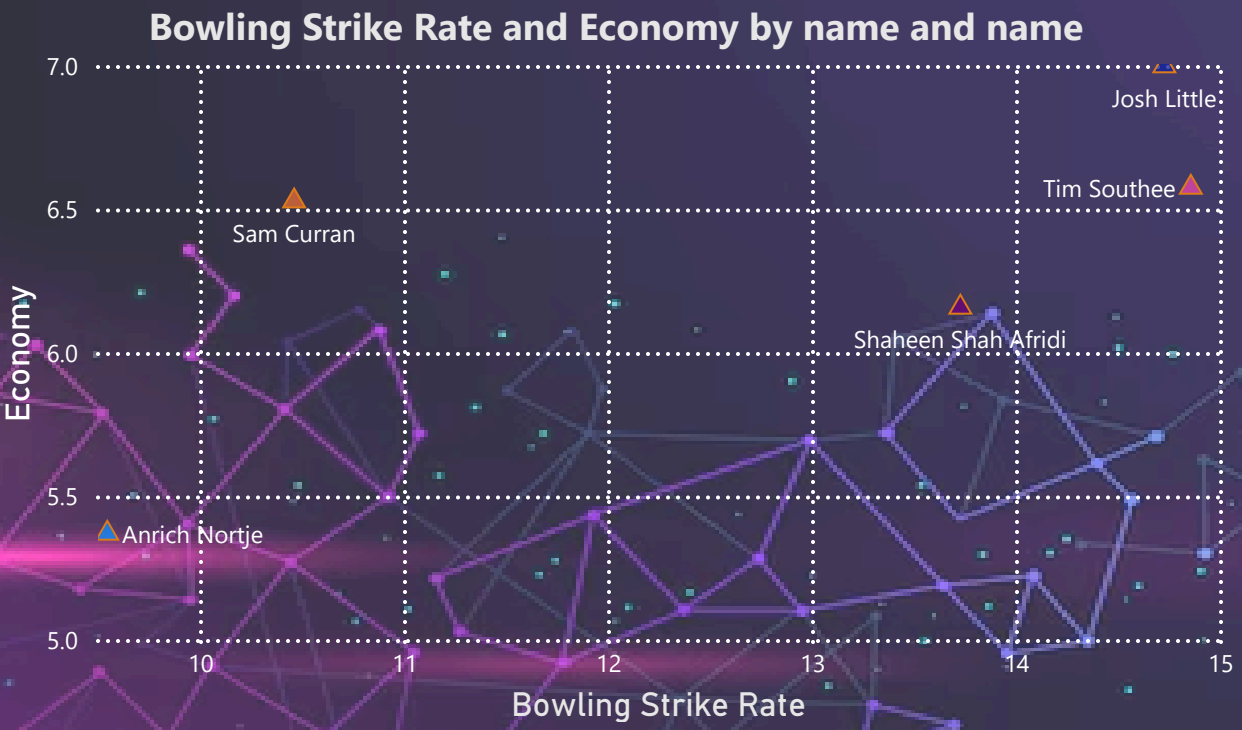
Economy



Fast Bowlers

- Stages(S...
☐ Qualifier
☐ Super 12

name	team	bowlingStyle	Total Innings Bowled	Runs Conceded	wickets	Bowling Average	Balls Bowled	Economy	Bowling Strike Rate	Dot ball
Anrich Nortje	South Africa	Right arm Fast	5	94	11	8.55	105	5.37	9.55	0.5
Josh Little	Ireland	Left arm Fast medium	7	189	11	17.18	162	7.00	14.73	0.4
Sam Curran	England	Left arm Medium fast	6	148	13	11.38	136	6.53	10.46	0.4
Shaheen Shah Afridi	Pakistan	Left arm Fast	7	155	11	14.09	151	6.16	13.73	0.4
Tim Southee	New Zealand	Right arm Medium fast	5	114	7	16.29	104	6.58	14.86	0.5
Total			24	700	53	13.21	658	6.38	12.42	0.4



18.43

Bowling Strike Rate

7.32

Economy

22.50

Bowling Average

0.40

Dot ball %

Final Team

name

Search

- ☐ Aaron Finch
- ☐ Aayan Afzal Khan
- ☐ Adam Zampa
- ☐ Adil Rashid
- ☐ Afif Hossain
- ☐ Ahmed Raza
- ☐ Aiden Markram
- ☐ Akeal Hosein
- ☐ Alex Hales
- ☐ Alishan Sharafu
- ☐ Alzarri Joseph
- ☐ Andy Balbirnie
- ☐ Anrich Nortje
- ☐ Arshdeep Singh
- ☐ Aryan Lakra
- ☐ Ashton Agar
- ☐ Asif Ali
- ☐ Axar Patel
- ☐ Azmatullah Omarzai
- ☐ Babar Azam

name	image	team	playingRole	battingStyle	Batting Avg	Strike rate	bowlingStyle	Econ
Brandon King		West Indies	Top order Batter	Right hand Bat	79.00	125.40		
Evin Lewis		West Indies	Opening Batter	Left hand Bat	14.00	85.71		
Finn Allen		New Zealand	Top order Batter	Right hand Bat	19.00	186.27		
Haider Ali		Pakistan	Middle order Batter	Right hand Bat	1.00	40.00		
Johnson Charles		West Indies	Wicketkeeper Batter	Right hand Bat	34.50	127.78		
Jos Buttler	https://img1.hscicdn.com/image/upload/f_auto,t_ds_square_w_640,q_50/lsci/db/PICTURES/CMS/316600/316642.png	England	Wicketkeeper Batter	Right hand Bat	45.00	144.23		
KL Rahul		India	Opening Batter	Right hand Bat	21.33	120.75		
Litton Das		Bangladesh	Wicketkeeper Batter	Right hand Bat	25.40	142.70		
Lorcan Tucker	https://img1.hscicdn.com/image/upload/f_auto,t_ds_square_w_640,q_50/lsci/db/PICTURES/CMS/339100/339164.png	Ireland	Wicketkeeper Batter	Right hand Bat	40.80	125.15		
Matthew Cross		Scotland	Wicketkeeper Batter	Right hand Bat	10.67	96.97		
Mohammad Rizwan		Pakistan	Wicketkeeper Batter	Right hand Bat	25.00	109.38		
Nurul Hasan		Bangladesh	Wicketkeeper Batter	Right hand Bat	10.25	97.62		
Pathum Nissanka		Sri Lanka	Top order Batter	Right hand Bat	30.57	109.18		
Quinton de Kock	https://img1.hscicdn.com/image/upload/f_auto,t_ds_square_w_640,q_50/lsci/db/PICTURES/CMS/339100/339164.png	South Africa	Wicketkeeper Batter	Left hand Bat	31.00	161.04		
Total					20.16	117.08		

Players Details and description by matches

Image & Description

image
https://img1.hscicdn.com/image/upload/f_auto,t_d s_square_w_640,q_50/lsci/db/PICTURES/CMS/31650/316596.png
https://img1.hscicdn.com/image/upload/f_auto,t_d s_square_w_640,q_50/lsci/db/PICTURES/CMS/31660/316604.png
https://img1.hscicdn.com/image/upload/f_auto,t_d s_square_w_640,q_50/lsci/db/PICTURES/CMS/31660/316605.png

description
Zarai Taraqiati Bank Limited may not be an esteemed name in Pakistan cricket, but it was for this department that Naseem Shah made his first-class debut at 15. With a natural, whippy action that generated easy pace, he immediately stood out even in that most competitive of fields - Pakistani fast bowling. A year later, he was making his Pakistan debut in Brisbane, though not before adversity touched him; he would lose his mother just before he received his first Pakistan cap.
Where was Asif Ali in the years Pakistan had been crying out for a power hitter? It took the exposure of the PSL for Asif Ali to come to prominence in an Islamabad United side that owed much to him for their title-winning campaign in 2018. A six in a Super Over against Mustafizur Rahman got their campaign up and running, and it wasn't until he smashed three

Batting

name	Aaron Finch			Aayan Afzal Khan			Adam
match_id	Total Runs	Batting Avg	Strike rate	Total Runs	Batting Avg	Strike rate	Total
<input type="checkbox"/> T20I # 1823							
<input type="checkbox"/> T20I # 1825				5	5.00	71.43	
<input type="checkbox"/> T20I # 1826							
<input type="checkbox"/> T20I # 1828							
<input type="checkbox"/> T20I # 1830							
<input type="checkbox"/> T20I # 1832				19	19.00	90.48	
<input type="checkbox"/> T20I # 1833							
<input type="checkbox"/> T20I # 1834							
<input type="checkbox"/> T20I # 1835							
<input type="checkbox"/> T20I # 1836							
<input type="checkbox"/> T20I # 1837							
Total	107	53.50	110.31	24	12.00	85.71	

Bowling

name	Aayan Afzal Khan			Adam Zampa		
match_id	Economy	Bowling Strike Rate	wickets	Economy	Bowling Strike Rate	wickets
<input type="checkbox"/> T20I # 1823						
<input type="checkbox"/> T20I # 1825	5.00	18.00	1			
<input type="checkbox"/> T20I # 1826						
<input type="checkbox"/> T20I # 1828						
<input type="checkbox"/> T20I # 1830						
<input type="checkbox"/> T20I # 1832	5.33	18.00	1			
<input type="checkbox"/> T20I # 1833						
<input type="checkbox"/> T20I # 1834						
<input type="checkbox"/> T20I # 1835						
<input type="checkbox"/> T20I # 1836	3.50	0.00	0			
<input type="checkbox"/> T20I # 1837						
Total	4.75	24.00	2	6.67		14.40