

ROAD ACCIDENT ANALYSIS

Road Surface

Multiple selections

Weather_Conditions

Multiple selections

Total CY Casualties

12.4K

-9.6%

Total CY Casualties

9066

-0.1

CY Fatal Casualties

0.2K

-32.5%

CY Serious Casualties

1791

-18.3%

CY Slight Casualties

10.4K

-7.3%

Casualties by Vehicle Type



Agriculture ...

312



Bike

12382



Bus

5146



Car

121759



Other vehicle

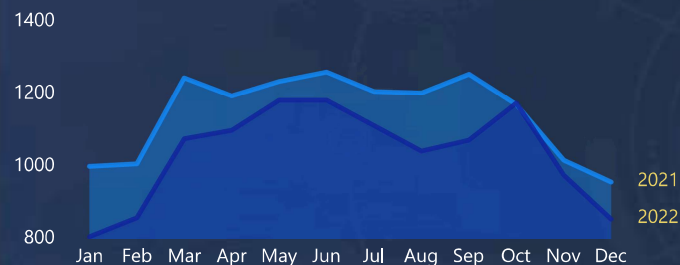
1152



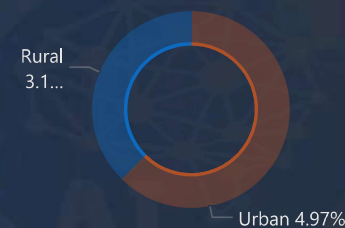
Van

12364

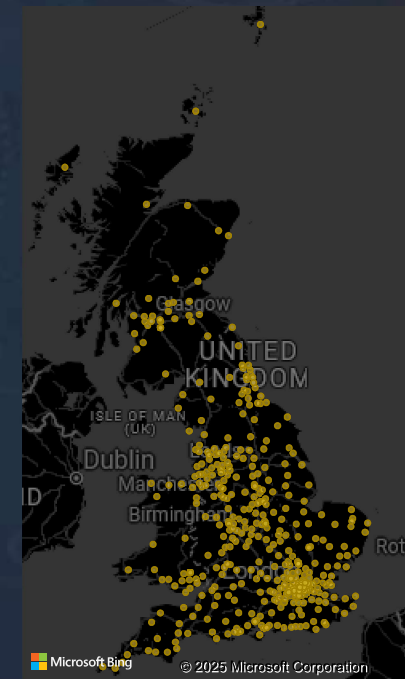
CY casualties v/s PY Casualties Monthly Trend



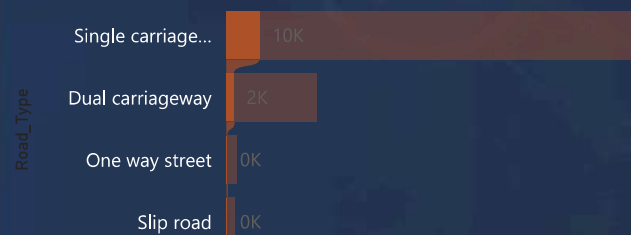
Casualties by Urban/Rural



Casualties by Location



Casualties by Road_Type



Casualties by Light Condion

