

# Financial Management System Breakdown

Budgets

transaction\_date

1/1/2023

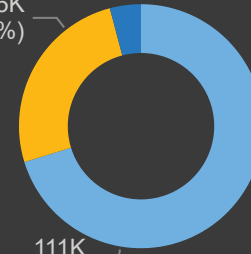


1/20/2023



Sum of balance by account\_type

40.5K  
(25.63%)



111K  
(70.25%)

account

- Checking
- Savings
- Credit

7.90K

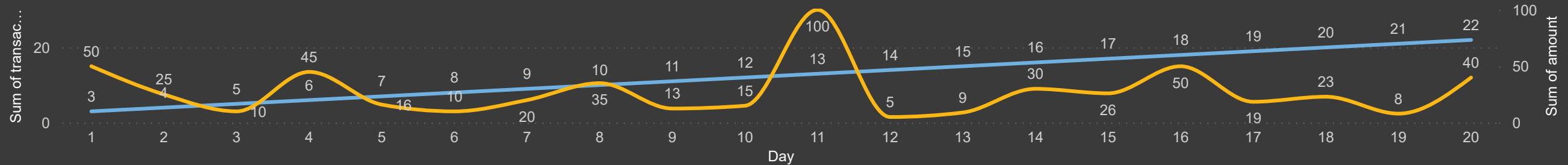
Average of balance

158.00K

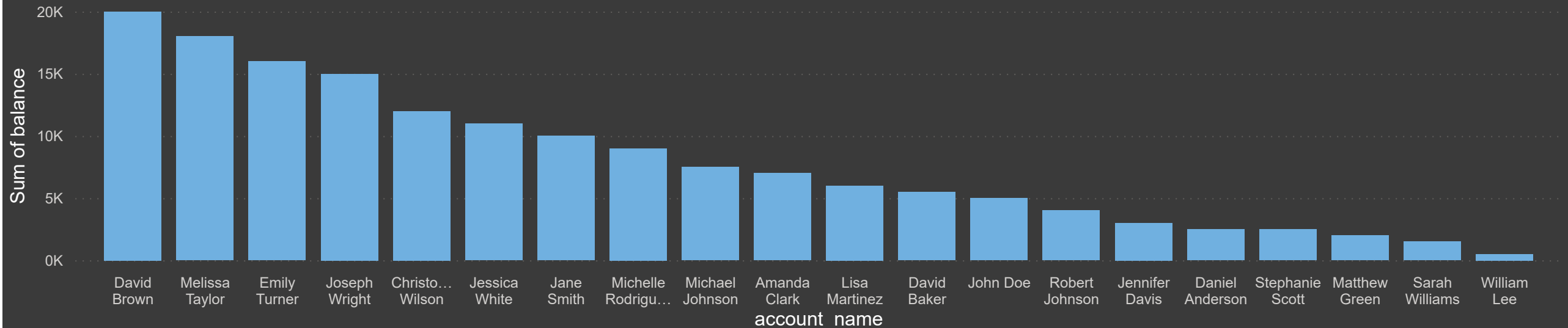
Sum of balance

Sum of transaction\_id and Sum of amount by Day

Sum of transaction\_id Sum of amount



Sum of balance by account\_name



# Financial Management System Breakdown

Accounts

48.60K

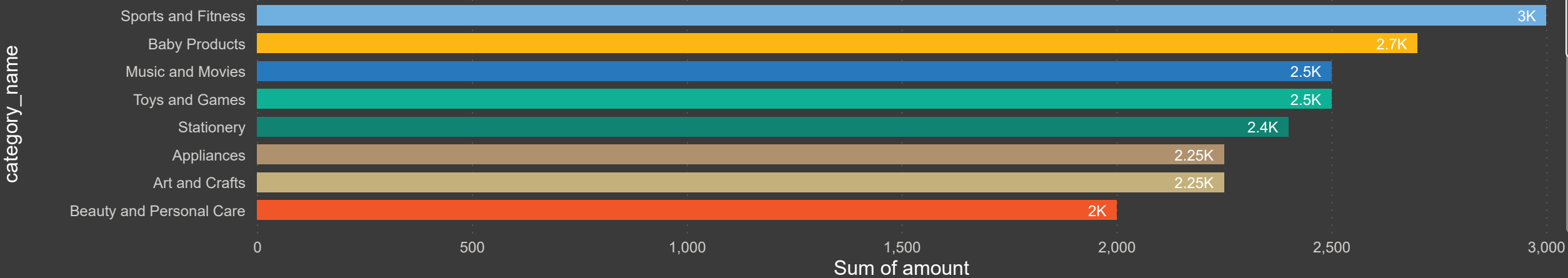
Sum of amount

1.62K

Average of amount

Sum of amount by category\_name and category\_name

category\_name Sports ... Baby P... Music a... Toys an... Station... Applian... Art and... Beauty ... Clothing Home ... Video ... Automo... Jewelry Outdoo... Food a...



Sum of amount by transaction\_date and category\_name

