

Sales Overview

Year

201920202021

MonthShort

JanFebMarAprMayJunJulAugSepOctNovDec

Customer City

All

Product Category

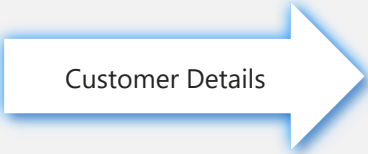
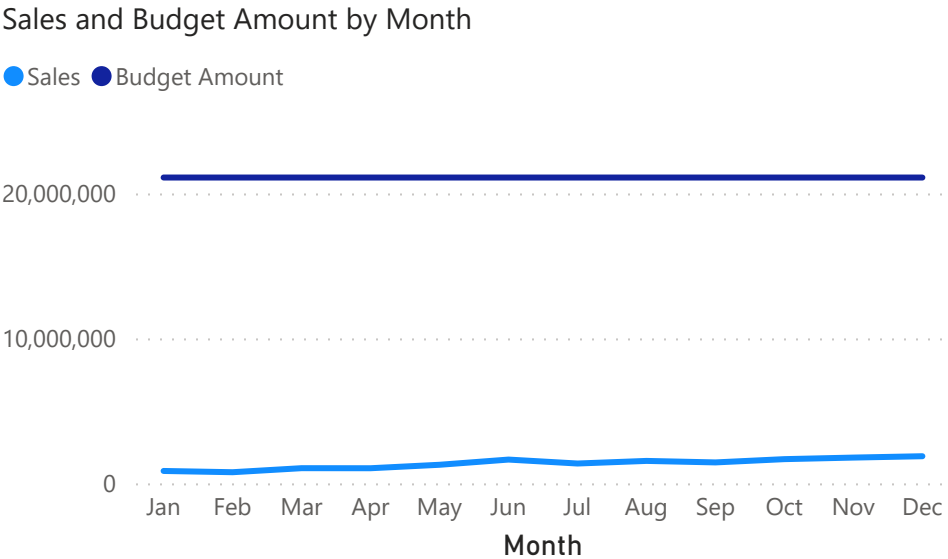
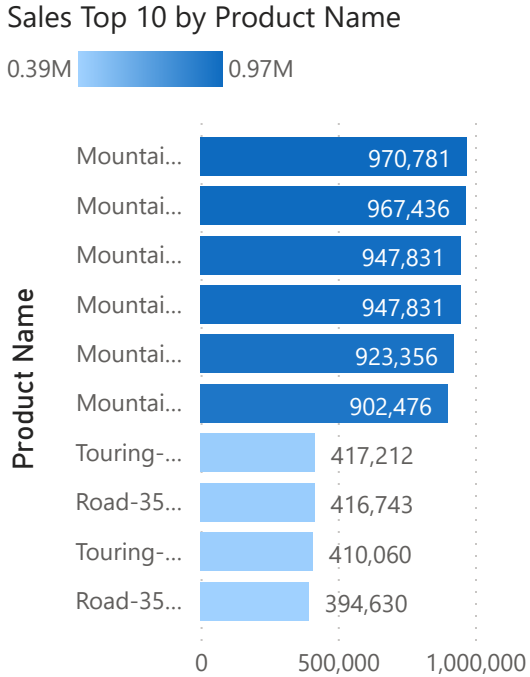
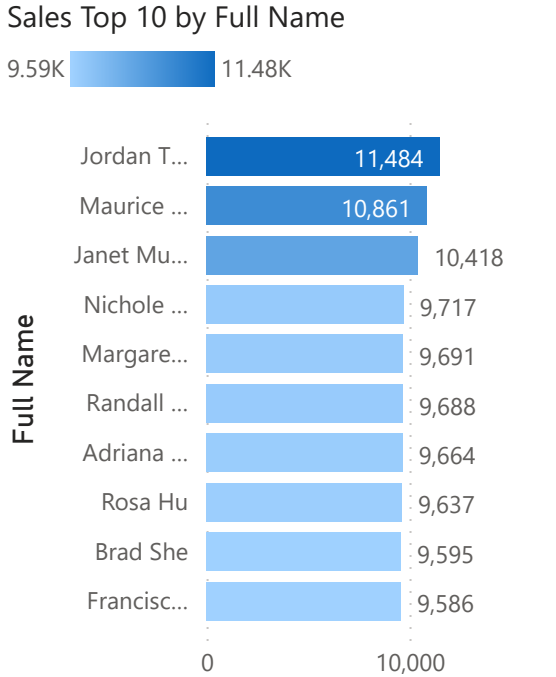
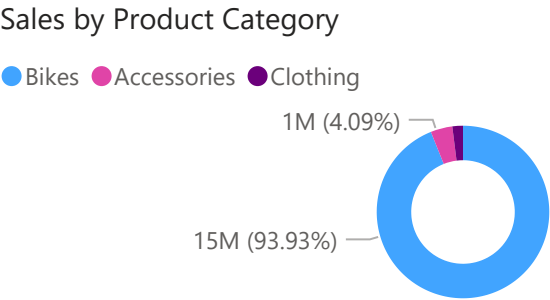
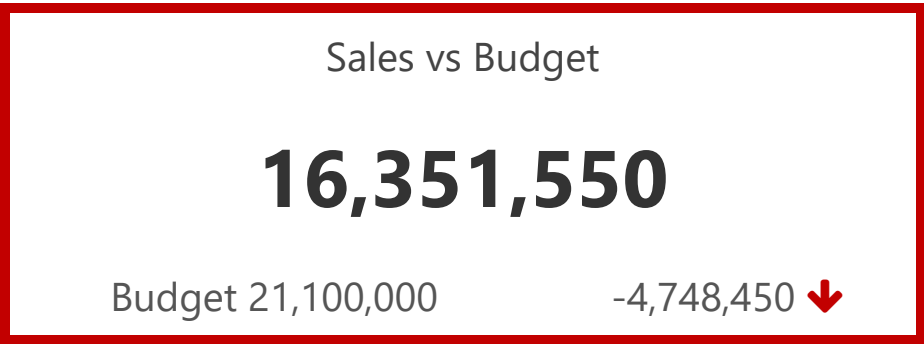
All

Sub Category

All

Product Name

All



Customer Details

Year

2019

2020

2021

MonthShort

Jan

Feb

Mar

Apr

May

Jun

Jul

Aug

Sep

Oct

Nov

Dec

Customer City

All

Product Category

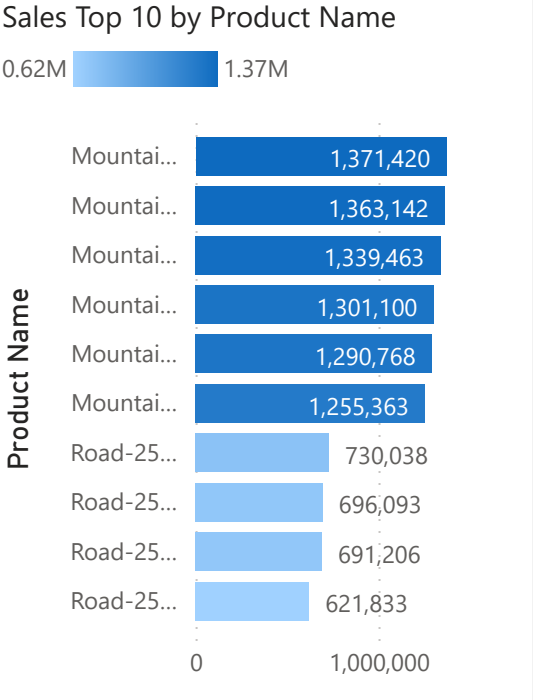
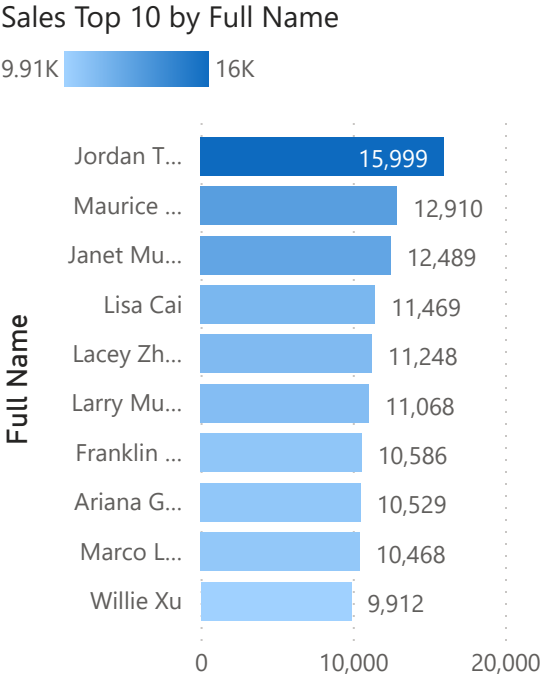
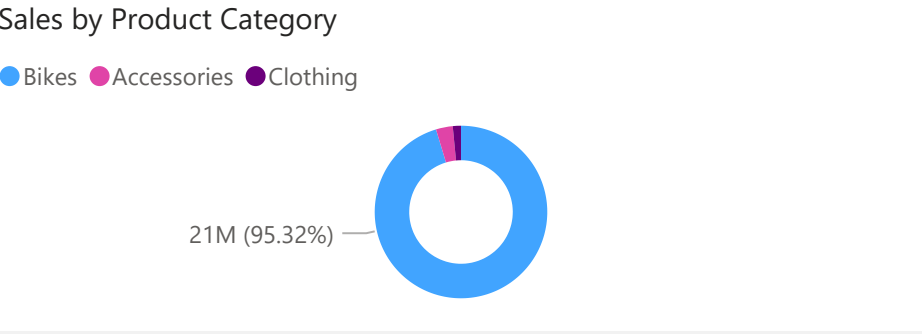
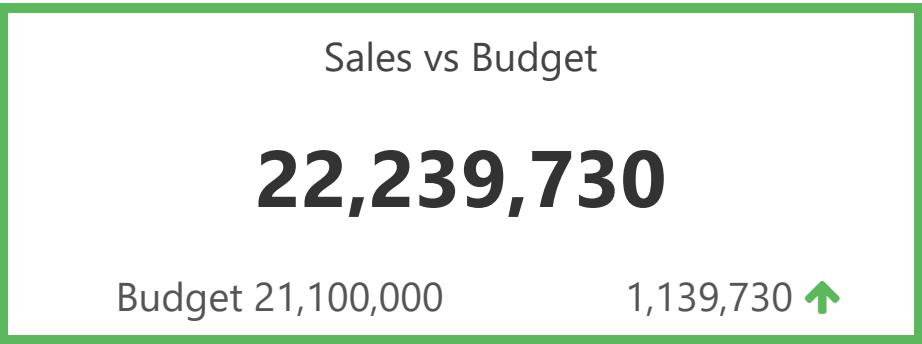
All

Sub Category

All

Product Name

All



| Full Name | Jan | Feb | Mar | Apr | May | Jun | Jul | Aug | Sep | Oct | Nov | Dec | Total |
|---------------|-------|-----------|-----------|-----------|-----------|-----------|-----------|-----------|-----------|-----------|-----------|-----------|-----------|
| Jordan Turner | 2,377 | 2,443 | | | 2,355 | | 540 | 2,433 | 540 | | 5,311 | | |
| Maurice Shan | 4,885 | | 2,322 | | | | 1,269 | | 2,384 | | | 2,049 | |
| Janet Munoz | 4,876 | | 3,122 | | | | | | | 2,419 | 2,071 | | |
| Lisa Cai | | | | 708 | 811 | 554 | | 2,588 | 2,049 | 2,428 | | 2,330 | |
| Lacey Zheng | 2,462 | | | | | 594 | 549 | 2,419 | | | 2,805 | 2,419 | |
| Larry Munoz | 2,320 | | | | 575 | 540 | | 2,384 | 2,049 | | 781 | 2,419 | |
| Franklin Xu | | | | | | | | 2,182 | 2,334 | 1,274 | 2,419 | 2,377 | |
| Ariana Gray | | 2,502 | | | | | 575 | | 2,413 | | 2,620 | 2,419 | |
| Marco Lopez | | 2,330 | | | | | | | 2,433 | | | 5,705 | |
| Willie Xu | | | 777 | | | 2,071 | 2,375 | | | 2,295 | 2,393 | | |
| Katrina Tang | | | 2,443 | | | 2,440 | 2,433 | 2,480 | | | | | |
| Total | 2,854 | 1,398,749 | 1,275,489 | 1,423,390 | 1,446,358 | 1,643,471 | 2,198,338 | 1,816,234 | 2,074,983 | 1,933,673 | 2,208,453 | 2,318,876 | 2,498,862 |

