

ROAD ACCIDENT ANALYSIS

Road_Surface_Conditions

Dry

Snow
or ICE

Wet

Weather_Conditions

Fine

Other

Rain

Total CY Casualties

196K

-11,9 %

Total CY Accidents

144.4K

-11,7 %

CY Fatal Casualties

3K

-33,3 %

CY Serious Casualties

27K

-16,2 %

CY Slight Casualties

166K

-10,6 %

Casualties By Vehicle Type



Agricultural

399



Bike

15610



Bus

6573



Car

155804



Other

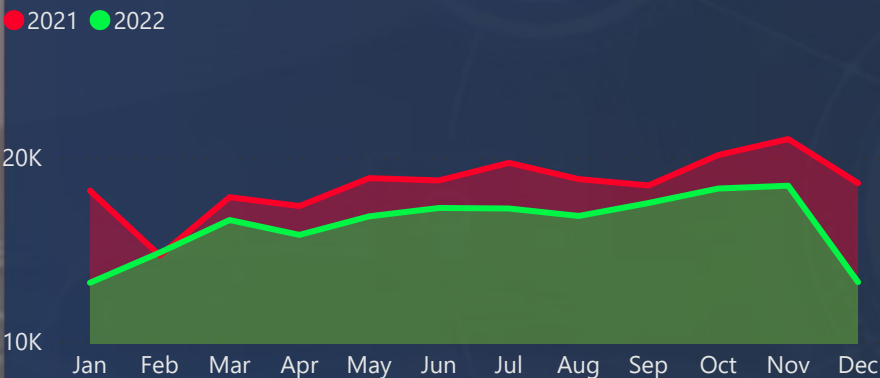
1446



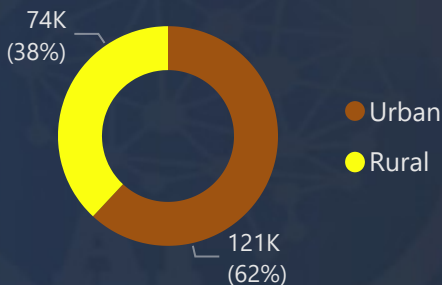
Van

15905

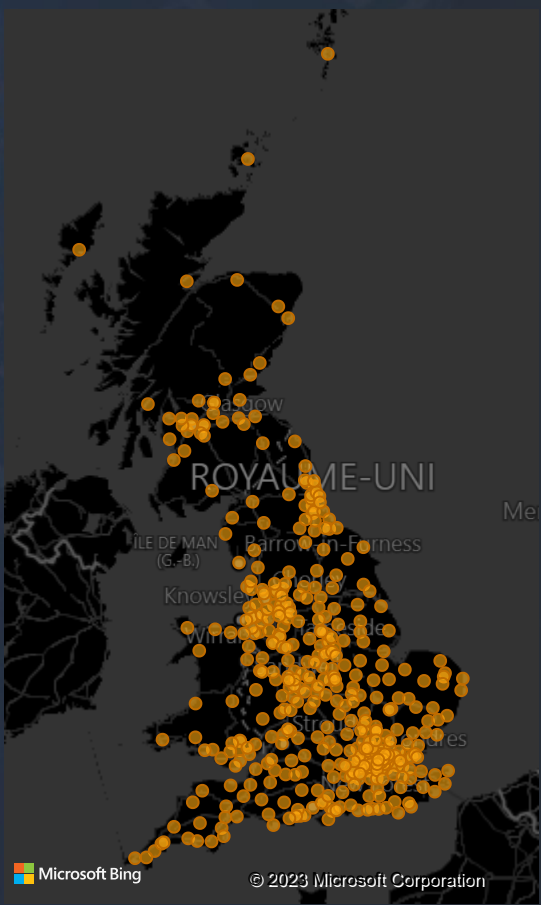
CY Casualties vs PY Casualties Monthly trend



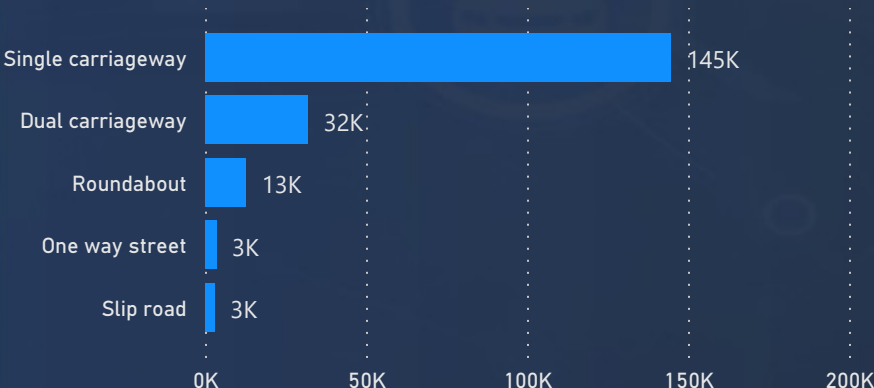
CY Casualties by Urban_or_Rural_Area



Casualties By Location



CY Casualties by Road_Type



CY Casualties by Light_Conditions

