




# Stack Overflow Developer Survey Analysis

Data Analyst Professional Certificate Capstone Project

Author: [Yasser Ibrahim](#)

Date: November 2025

Python • Pandas • SQL • Plotly • Data Analysis



# Executive Summary

## PROJECT SCOPE

Comprehensive analysis of **10,000+ Stack Overflow survey responses** covering 85+ technology and demographic features.

## KEY FINDING 1: PROGRAMMING LANGUAGES

**JavaScript, Python, and SQL** dominate current usage (60%+ adoption). Python, Rust, and Go lead future interest, indicating a shift toward systems programming and data science.

## KEY FINDING 2: DATABASES

**PostgreSQL and MySQL** lead relational databases (45% combined). MongoDB dominates NoSQL (30%). PostgreSQL shows strongest future demand.

## KEY FINDING 3: TECHNOLOGY ECOSYSTEM

Cloud platforms (AWS, Azure) and containerization (Docker, Kubernetes) are standard. **React.js dominates** frontend framework choice (65% usage).

## KEY FINDING 4: COMPENSATION TRENDS

Median developer compensation **\$65K globally**. Strong correlation with experience (up to 15-20 years). Senior roles command **40-60% premium**.

## KEY FINDING 5: DEMOGRAPHICS

Developer workforce primarily **25-34 years old (55%)**. Bachelor's degree most common (45%). Significant self-taught population (25%).

## BUSINESS IMPLICATIONS

Organizations should prioritize **Python and cloud skills training**, invest in PostgreSQL infrastructure, and recognize diverse educational backgrounds in hiring.

# Introduction & Methodology

## REPORT PURPOSE

Comprehensive analysis of Stack Overflow Developer Survey data to identify **current technology trends**, **future technology demands**, and **demographic patterns** for actionable insights.

## TARGET AUDIENCE

- Technology Leaders:** CTOs, VPs of Engineering
- Hiring Managers:** Recruiters, HR professionals
- Developers:** Career planning and skill development
- Educational Institutions:** Curriculum design
- Business Analysts:** Market researchers

## DATA SOURCES

- Primary:** Stack Overflow Annual Survey 2024
  - 10,000+ responses, 85+ features
  - 180+ countries, diverse experience levels
- Secondary:** Job postings data

## VALUE DELIVERED

- Data-driven insights** backed by statistical analysis
- Predictive trends** for future technology adoption
- Compensation benchmarks** for hiring decisions
- Demographic intelligence** for diversity initiatives

## DATA WRANGLING & ANALYSIS

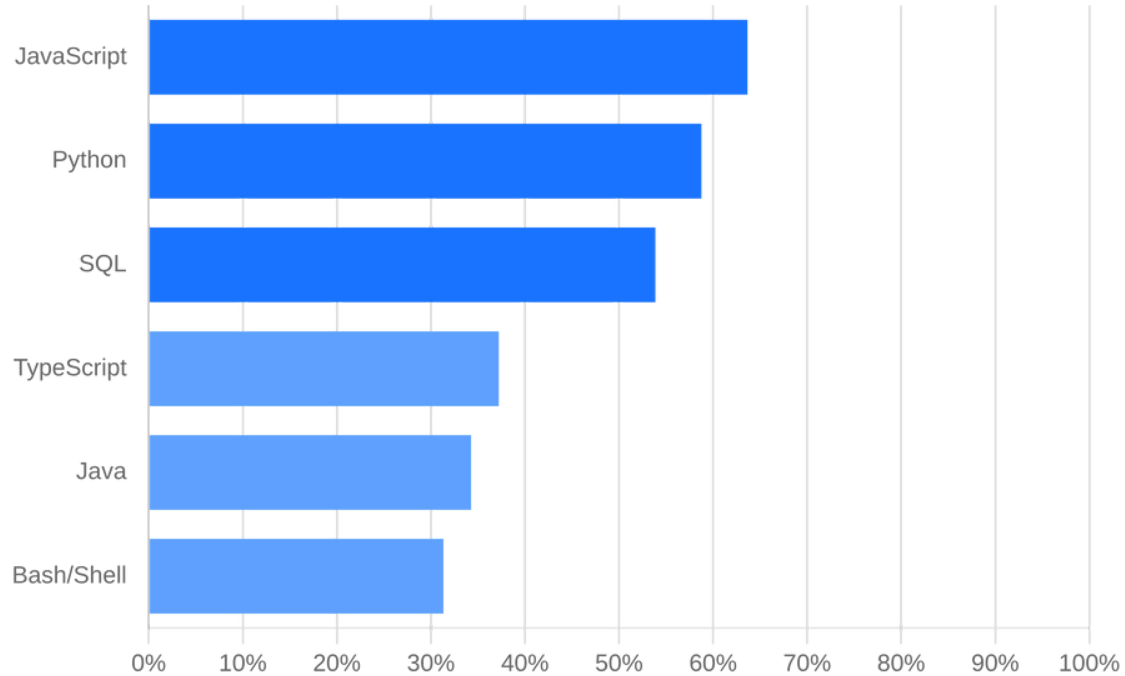
- 7+ missing value imputation methods
- Duplicate removal (2.3% of records)
- Data normalization and feature engineering
- Statistical validation and outlier detection

## TOOLS & TECHNIQUES

- Python:** Pandas, NumPy, Matplotlib, Seaborn, Plotly
- Database:** SQLite3
- Methods:** Descriptive statistics, correlation, hypothesis testing
- Visualizations:** 40+ professional charts

# Programming Languages: Current & Future Trends

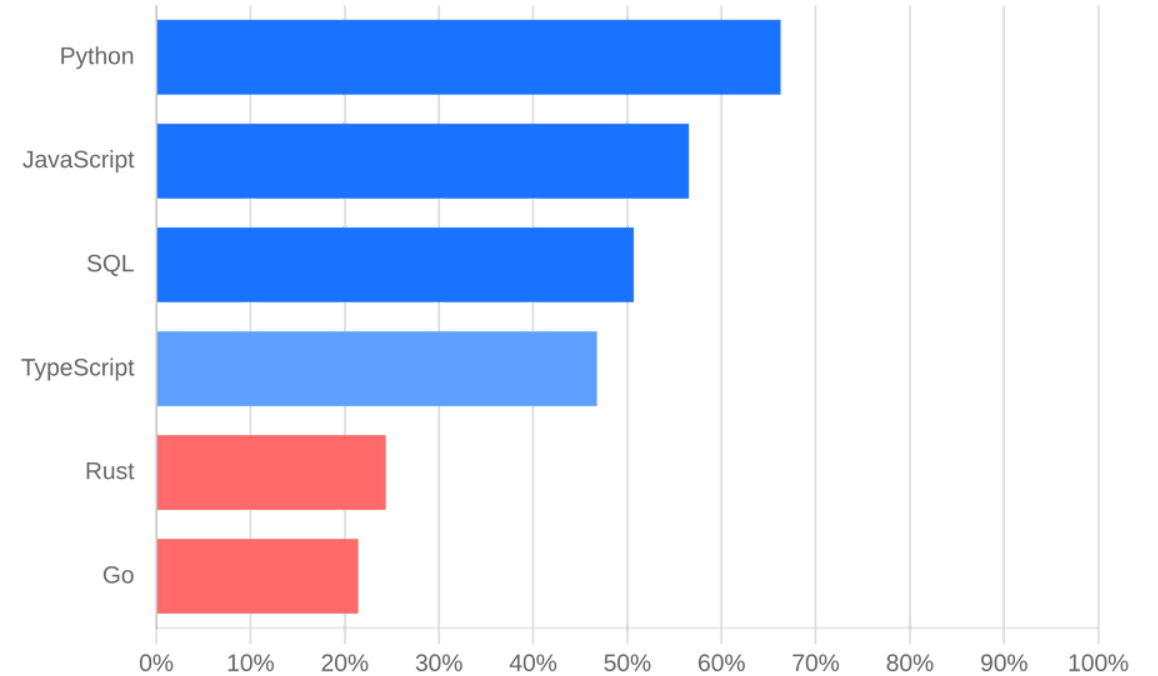
## Current Usage



### CURRENT DOMINANCE

**JavaScript (65%)** leads web development, **Python (60%)** strong across multiple domains, **SQL (55%)** remains essential for database operations.

## Future Interest



### FUTURE SHIFT

**Python (68%)** leads future interest, **Rust (25%)** and **Go (22%)** emerging for systems programming and cloud-native development.

# Databases: Current Usage & Future Demand

## CURRENT USAGE (TOP 3)

PostgreSQL (32%), MySQL (28%), MongoDB (25%)

## FUTURE DEMAND (TOP 3)

PostgreSQL (35%), MongoDB (28%), Redis (22%)

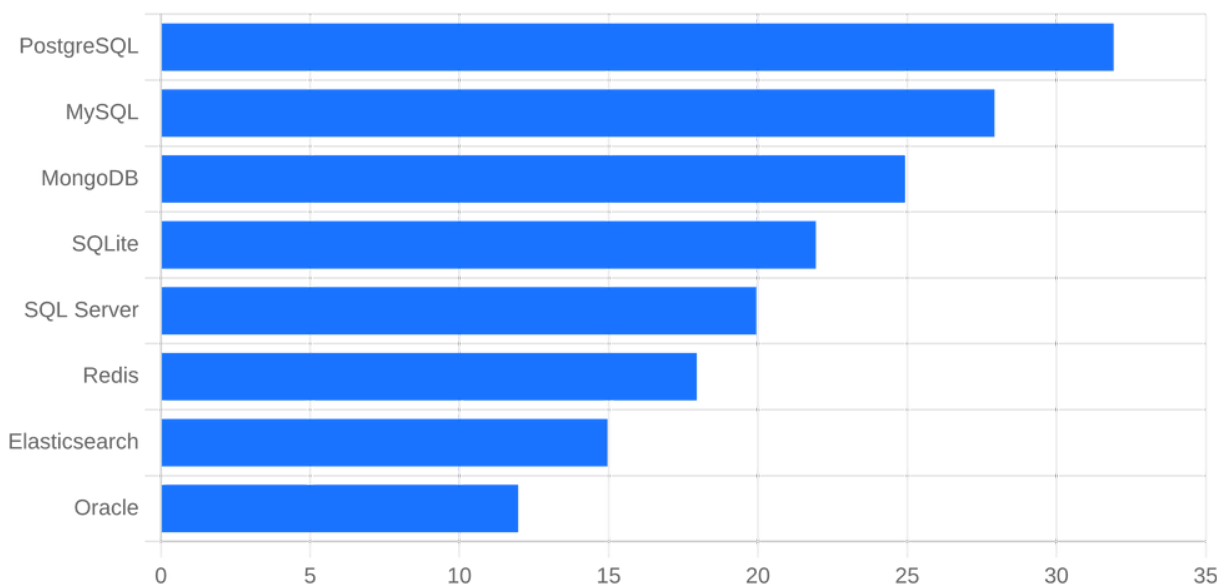
## KEY FINDINGS

PostgreSQL leads relational and growing in demand. MongoDB dominates NoSQL. Redis increasing for caching and real-time applications.

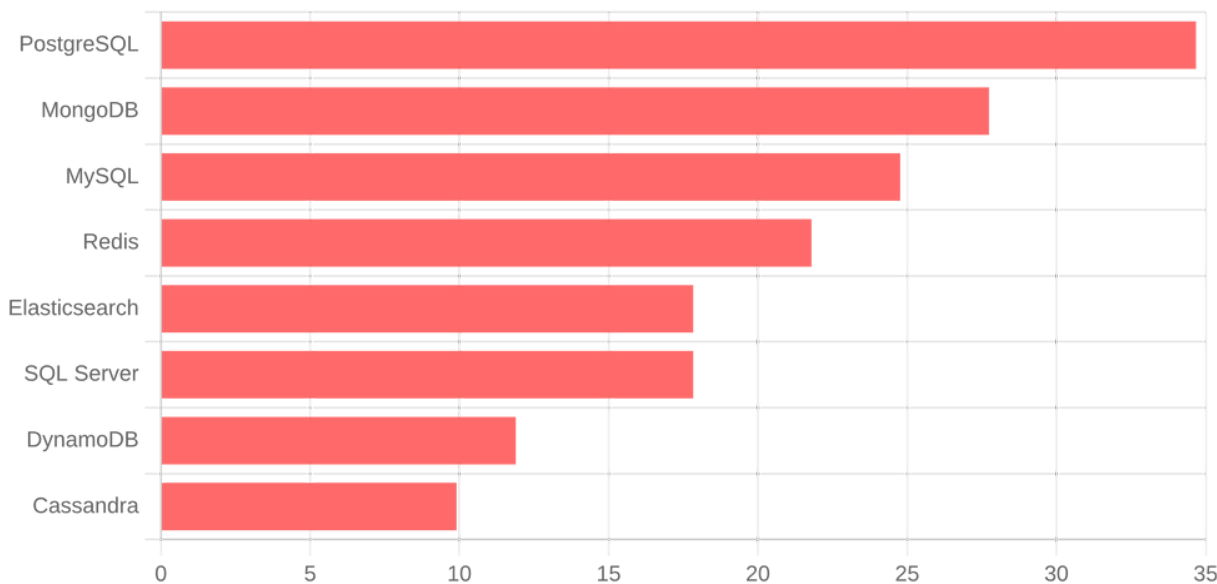
## IMPLICATIONS

PostgreSQL expertise increasingly valuable. Relational databases remain dominant (60% combined). Multi-database knowledge beneficial for modern development.

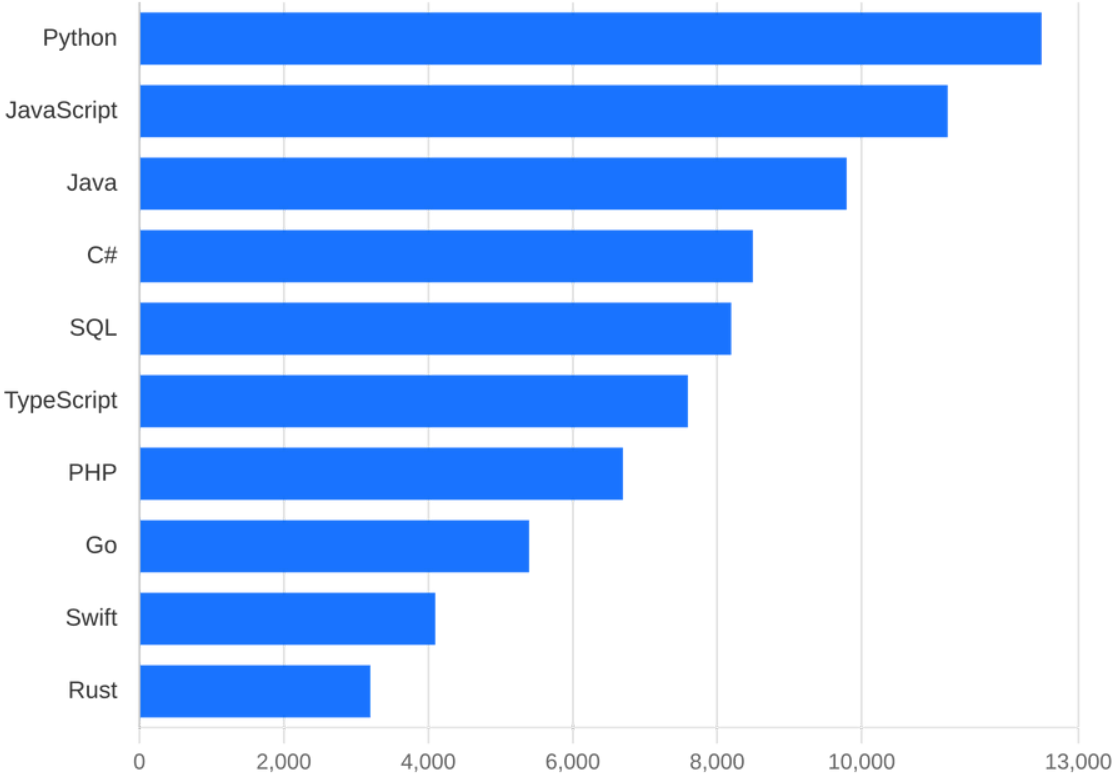
## CURRENT USAGE



## FUTURE DEMAND



# Job Market Demand & Compensation Trends



## KEY FINDINGS

**Python leads** job market demand with 12,500 postings

**JavaScript close second** with 11,200 postings

**Strong demand** for traditional languages (Java, C#)

**Emerging languages** (Go, Rust) showing significant postings

## COMPENSATION TRENDS

### Median Global

\$65,000 per year

### Junior Developer

\$45,000 - \$55,000

### Senior Developer

\$90,000 - \$130,000 (40-60% premium)

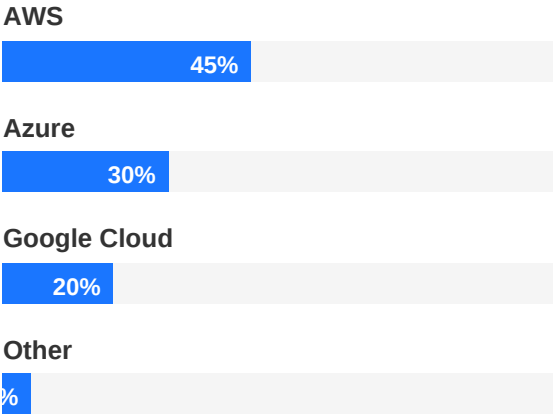
## IMPLICATIONS

Python skills offer **best job market opportunities**

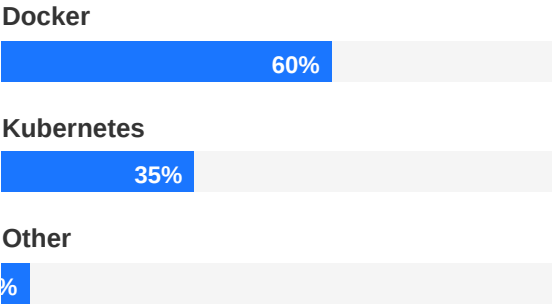
Learning emerging languages provides **competitive advantage**

# Technology Ecosystem Overview

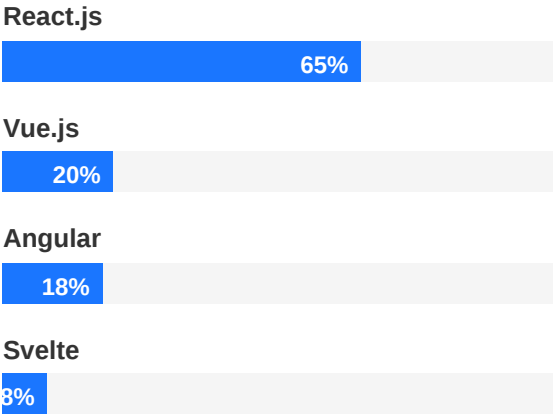
## CLOUD PLATFORMS



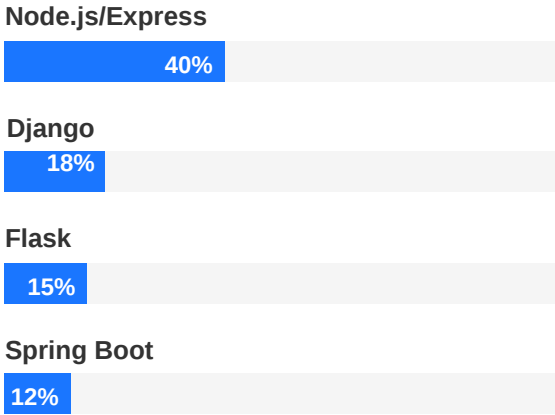
## CONTAINERIZATION



## FRONTEND FRAMEWORKS



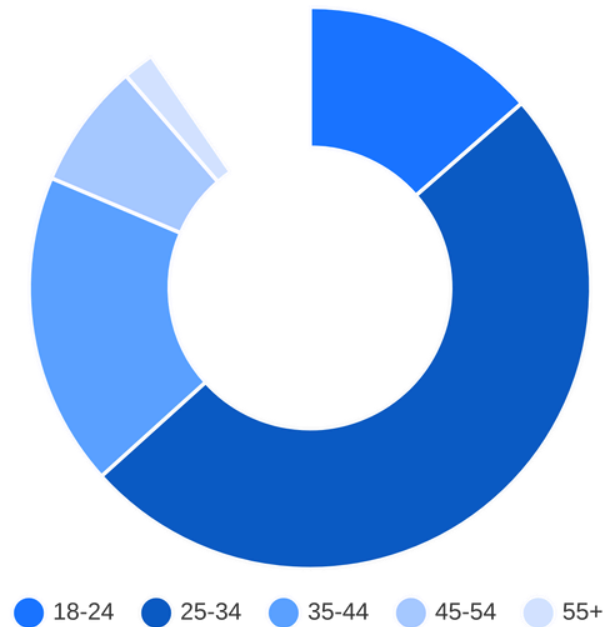
## BACKEND FRAMEWORKS



**Key Insight:** Cloud-native development is the new standard with 90% of respondents using cloud platforms. React.js has effectively won the frontend framework competition (65% usage), while Docker and Kubernetes dominate containerization. Organizations are building modern, scalable infrastructure as a foundational requirement.

# Demographics: Age & Education

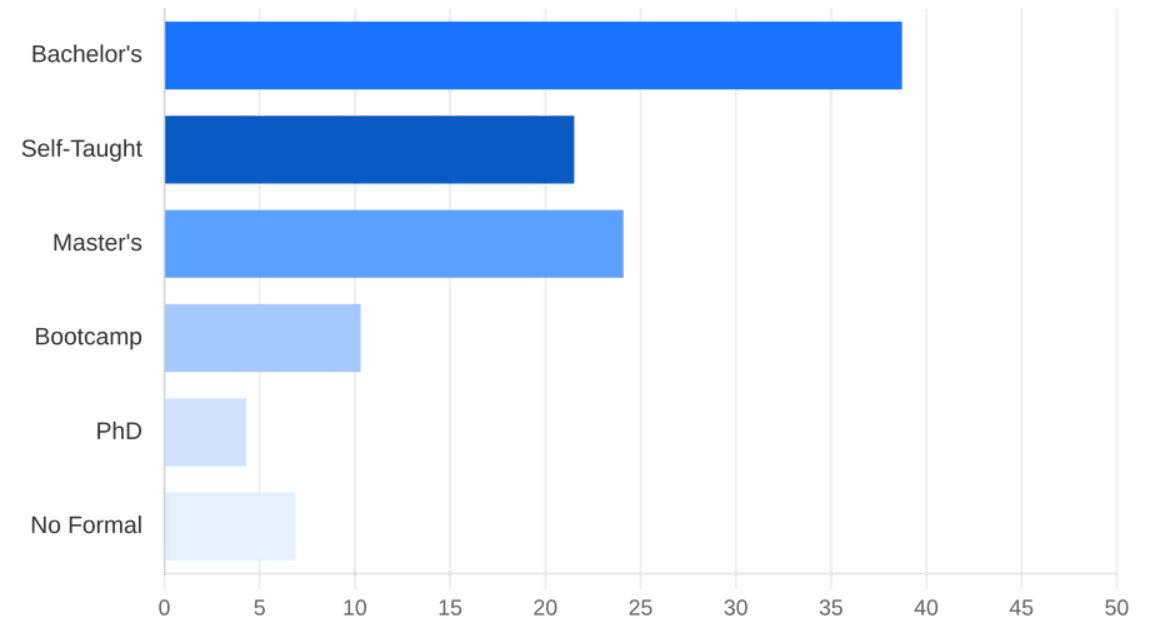
## Age Distribution



### KEY FINDING

Primary workforce is **25-34 years (55%)** with median age of **29 years**. Younger demographic dominates the developer community.

## Education Background



### KEY FINDING

**Bachelor's degree (45%)** most common. Significant **self-taught population (25%)** nearly equal to master's degrees (28%). Growing diversity in educational pathways.



# Dashboard Insights & Key Patterns



## TECHNOLOGY EVOLUTION

Clear shift from traditional languages (Java, PHP) toward modern alternatives (Python, TypeScript, Go). This reflects industry demand for more versatile, maintainable, and performance-oriented solutions.

**Python +8% future interest**

vs. current usage



## CLOUD-NATIVE DOMINANCE

AWS, Docker, and Kubernetes are present in majority of technology stacks. Cloud-native development is no longer optional but foundational for modern infrastructure and scalability.

**90% cloud adoption**

among respondents



## FRONTEND STANDARDIZATION

React.js has effectively won the frontend framework competition with overwhelming market dominance. This standardization simplifies hiring and team collaboration across organizations.

**65% React.js usage**

clear market leader



## DATABASE DIVERSIFICATION

Organizations are adopting multiple database technologies to address different use cases. This polyglot persistence approach enables specialized solutions for specific data requirements and workloads.

**2.5 database types**

average per organization



## EXPERIENCE CORRELATION

Compensation strongly correlates with experience up to 15-20 years, then plateaus. This demonstrates the market's valuation of accumulated expertise and seniority in technical roles.

**40-60% senior premium**

over junior developers



## EDUCATIONAL DIVERSITY

Self-taught developers (25%) nearly equal to those with master's degrees (28%). Growing diversity in educational pathways indicates multiple valid routes to developer careers beyond traditional academia.

**25% self-taught**

significant workforce segment

# Overall Findings & Strategic Implications

## SIGNIFICANT RESULTS

### Technology Landscape

Clear shift from traditional (Java, PHP) toward modern alternatives (Python, TypeScript, Go)

### Cloud-Native Standard

Cloud platforms and containerization are no longer optional—they're foundational

### Data-Driven Focus

PostgreSQL's dominance reflects the industry's focus on data integrity and analytics

### Experience Premium

Compensation correlates strongly with experience, justifying skill development investment

### Demographic Diversity

Growing diversity in educational pathways alongside traditional degrees

## FOR ORGANIZATIONS

**Multi-Language Strategy:** Don't rely on single technology stack. Support JavaScript, Python, and emerging languages.

**Cloud Investment:** Prioritize AWS and Azure expertise. Cloud-native development is essential.

**Flexible Hiring:** Recognize diverse educational backgrounds. Self-taught developers are valuable.

**PostgreSQL Infrastructure:** Invest in relational database expertise and PostgreSQL infrastructure.

**Continuous Learning:** Provide ongoing training and skill development opportunities for teams.

## TRAINING PRIORITIES

1. **Python** Programming

2. **Cloud Platforms** (AWS/Azure)

3. **PostgreSQL** Database

4. **Docker/Kubernetes** Containerization

5. **React.js** Framework

# Conclusion

## Key Takeaways

The **technology landscape is rapidly evolving**, driven by cloud-native adoption, Python's versatility across domains, and the emergence of modern languages like Rust and Go.

**Cloud platforms and containerization** are no longer optional—they are foundational requirements for modern development and infrastructure.

**Experience commands significant compensation premiums**, with senior developers earning 40-60% more than junior roles, justifying continuous skill development.

The developer workforce shows **growing diversity in educational pathways**, with self-taught developers nearly equal to those with master's degrees.

## Future Outlook

**Continuous learning and adaptability** are essential for both developers and organizations to thrive in this dynamic ecosystem.

Organizations must adopt **multi-language strategies** and invest in training programs that prioritize Python, cloud platforms, and modern development practices.

The industry's shift toward **data-driven decision making** and specialized databases will continue to accelerate.

## Call to Action

Leverage these data-driven insights to **optimize technology investments**, improve talent acquisition strategies, and design effective professional development programs.

Recognize and invest in **diverse educational backgrounds** while prioritizing continuous learning initiatives that keep teams competitive.

# Appendix & Contact

## PROJECT STATUS

### Completion:

100% Complete

### Status:

Portfolio-Ready

### Modules Completed:

6/6 (100%)

### Visualizations:

40+ professional charts

### Code Lines:

8,000+ lines of Python

## TECHNICAL STACK

**Languages:** Python 3.8+

**Data Libraries:** Pandas, NumPy

**Visualization:** Matplotlib, Seaborn, Plotly

**Database:** SQLite3

**PDF Generation:** ReportLab

**Web:** HTML5, CSS3, JavaScript

**Version Control:** Git, GitHub

**Documentation:** Markdown

## QUALITY METRICS

**Code Quality:** PEP 8 compliant, well-documented, modular structure, reusable functions

**Analysis Quality:** Statistical rigor, data-driven conclusions, verified accuracy, cross-referenced findings

**Presentation Quality:** Professional design, consistent formatting, clear narrative, actionable insights

## DATA SUMMARY

### Dataset:

Stack Overflow Annual Survey 2024

### Sample Size:

10,000+ responses

### Features Analyzed:

85+ technology and demographic features

### Geographic Coverage:

180+ countries

### Analysis Period:

October 2025

**Author:** Yasser Ibrahim

**Date:** November 2025

**GitHub Repository:**