



Start>



Search...



YN



Overview



Category

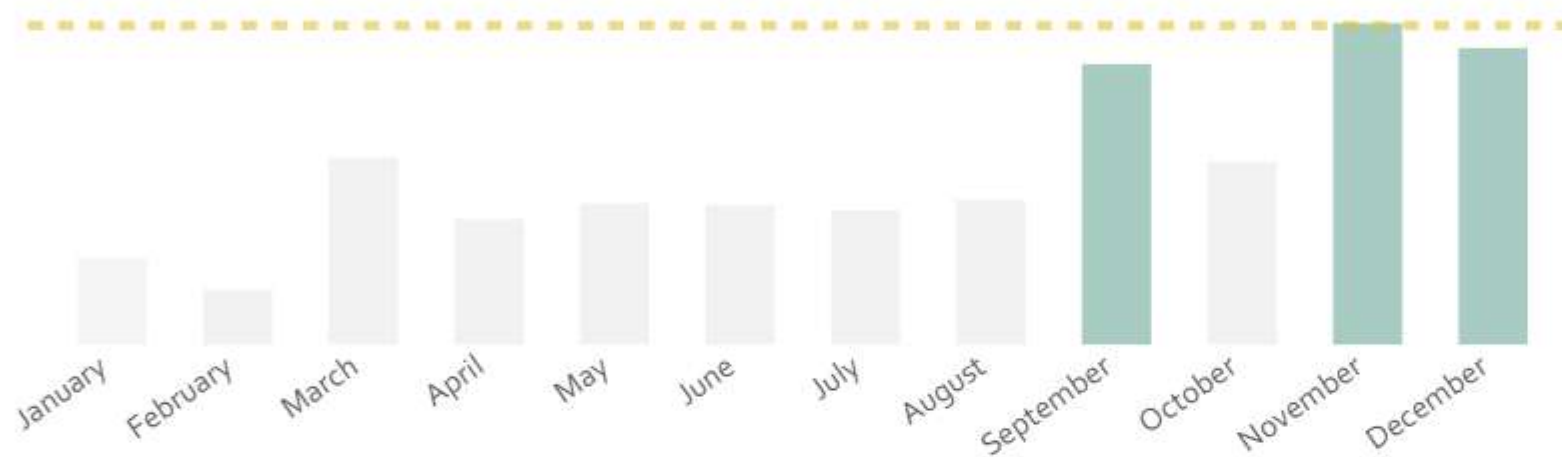


Customer



Logout

Analytics



Year over year growth

2.30M

Total sales

38K

Total quantity



15.62%

AVG Discount

286.40K

Total profit

UP



UP



Office Supplies

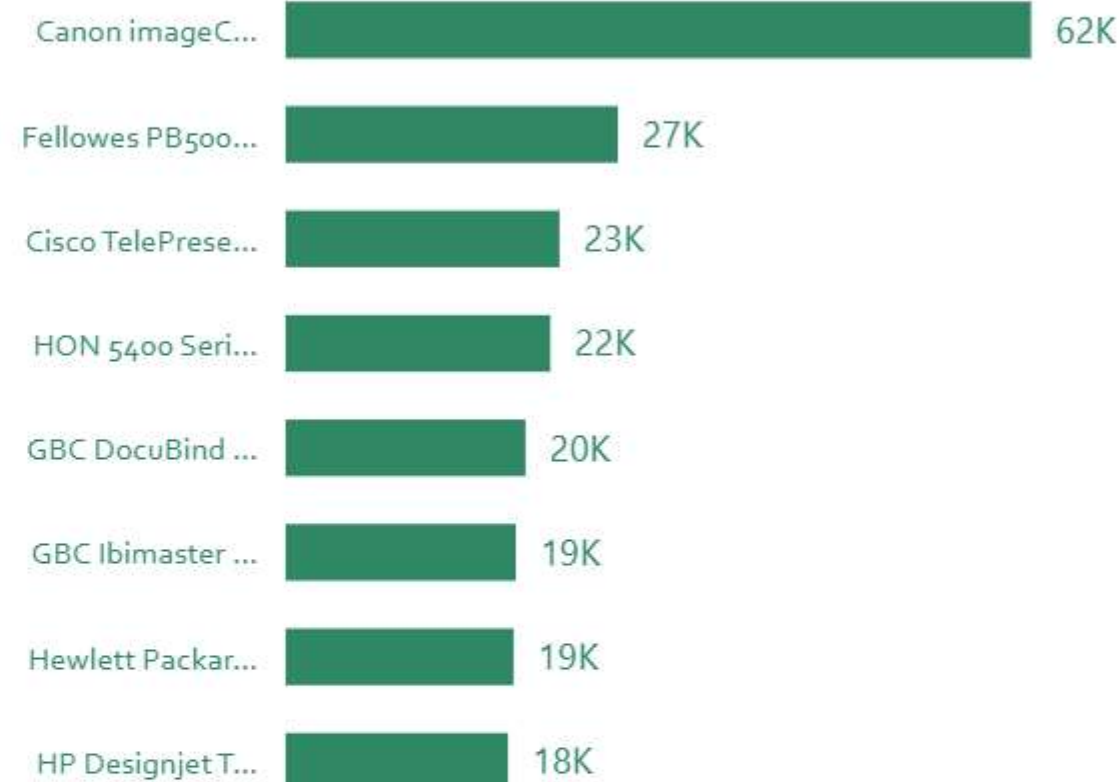


furniture



technology

TOP Products



Category



Technology

836,154.03





Search...



YN


Overview

Category

Customer

Logout

Total sales by Sub-Category



Total sales by City




Year over year growth

2.30M

Total sales

38K

Total quantity



15.62%

AVG Discount

286.40K

Total profit

UP



UP




Sales by Segment



Late

On Time

SubCategory Profit





Search...



YN

Overview

Category

Customer

Logout

On-Time or Late by Region



Year over year growth

2.30M

Total sales

38K

Total quantity



15.62%

AVG Discount

286.40K

Total profit

UP



UP



Sales by Segment



Consumer

Corporate

Home Office

order by Ship Mode

Standard Class

3.0K

Second Class

1.0K

First Class

0.8K

Same Day

0.3K

Sales by Customer Location (City / State)

