

FREELANCER MARKETPLACE AND PROJECT MANAGEMENT

CSE-326: INTERNET PROGRAMMING LABORATORY

SUBMITTED BY:

1.NAME: YATIN

REISTRATION NO:12306893

2. NAME: VASHNAVI

REGISTRATION NO: 12315170

3. NAME: SARTHAK KUMAR SAINI

REGISTRATION NO: 12324603

SUBMITTED TO:

NIDHI ARORA



L LOVELY
P ROFESSIONAL
U NIVERSITY

Transforming Education Transforming India

LOVELY PROFESSIONAL UNIVERSTY

PHAGWARA, PUNJAB

INDEX

SERIAL NUMBER	CONTETN	PAGE NUMBER
01	INTRODUCTION	03-04
02	TECHNOLOGY USED	05-07
03	SITE CODE	08-44
04	SITE SNAPSHOT	45-53
05	REFERENCE	54

INTRODUCTION

A freelancer marketplace is an online platform that connects freelancers (independent contractors) with clients or businesses looking to hire for specific tasks or projects. These platforms serve as a bridge between those seeking to outsource work.

Types of Freelancers Marketplaces:

- **General Freelancer Platforms:** These platforms cover a wide range of skills and services, including writing, graphic design, programming, marketing and more. Examples include Upwork, Freelancer and Guru.
- **Specialized Platforms:** Some platforms focus on specific industries or skills. For instance, Toptal is known for connecting businesses with top software developers, while 99designs specializes in graphic design.

Working:

- **Registration:** Freelancers create profiles showcasing their skills, experience, and portfolios. Clients also register and post their job requirements.
- **Job posting:** Clients also post projects with details such as the scope of work, budget, and timeline.
- **Bidding/proposal:** Freelancers submit proposals or bids, outlining how they would approach the project, their relevant experience, and their proposed pricing.
- **Selection:** Clients review proposals and select a freelancer based on factors like skills, experience, and cost.
- **Payment:** Many platforms offer secure payment systems. Once the project is completed, the client releases payment, which is held in escrow during the project.

Features of freelancer Marketplaces:

- **Profiles:** Detailed freelancer profiles with information on skills, experience, and previous work.
- **Rating and Reviews:** Clients can leave feedback ratings for freelancers based on their performance.
- **Messaging Services:** A secure communication system to discuss project details.
- **Escrow Services:** Secure payment systems that hold funds until the project, including the sharing, milestone tracking, and communication features.

- **Project Management Tools:** Some platforms offer tools to manage projects, including for sharing, milestone tracking, and communication features.

Benefits:

- **Access to Talent:** Clients can access a global pool of talent without geographical constraints.
- **Flexibility:** Freelancers have the flexibility to choose projects that match their skills and interest.
- **Cost-Effective:** Clients can often find competitive rates compared to hiring full-time employees.
- **Scalability:** Businesses can scale their workforce up or down based on project needs.

Challenges:

- **Competition:** Freelancers may face stiff competition for projects.
- **Communication Challenges:** Differences in time zones and language barriers can sometimes lead to communication challenges.
- **Quality Assurance:** Ensuring the quality of work can be a concern, especially when working with freelancers for the first time.

Popular Freelancer Marketplaces:

- **Upwork:** Offers a wide range of freelancers across various categories.
- **Freelancer:** Similar to Upwork, connecting clients with freelancers offers “gigs” or small services at a fixed price.
- **Toptal:** Specializes in connecting clients with top-tier freelancer in software development, design, and finance.
- **Guru:** A Platform for finding freelancers across different industries.

Remember that while freelancer marketplaces offer valuable opportunities, both clients and freelancers should approach them with care, ensuring clear communication, defined project scope, and adherence to the platform’s terms and conditions.

TECHNOLOGY USED

HTML

Html Tags:

- HTML documents consist of a series of HTML tags, which are enclosed in angle brackets (< >).
- Tags define the structure and elements of a web page.

Head Section:

- The <head> section contains meta-information about the document, such as the page title, character set, and linked stylesheets.
- The <title> tag sets the title of the webpage, which appears in the browser's title bar or tab.

Body Section:

- The <body> section contains the content of the webpage, such as text, images, links, and other elements.

Text Elements:

- <p>: Defines a paragraph.
- <h1> to <h6>: Define headings (from the largest <h1> to the smallest <h6>).
- <a>: Creates hyperlinks (anchors) to other pages or resources.
- and : Defines strong and emphasized text, respectively.

Lists:

- : Defines an unordered (bulleted) list.
- : Defines an ordered (numbered) list.
- : Defines list items within or .

Images:

- : Embeds images in the webpage. It requires a src attribute pointing to the image file.
- **Links:**
- <a>: Creates hyperlinks. The href attribute specifies the URL of the linked resource.

Tables:

- `<table>`: Defines a table.
- `<tr>`: Defines a table row.
- `<td>`: Defines a table cell (data).
- `<th>`: Defines a table header cell.

Forms:

- `<form>`: Creates an HTML form for user input.
- `<input>`: Defines an input field within a form.
- `<textarea>`: Defines a multiline text input field.
- `<button>`: Defines a clickable button.

Semantic HTML5 Elements:

- HTML5 introduces semantic elements to provide more meaning to the structure of a page.
- Examples include `<header>`, `<nav>`, `<article>`, `<section>`, `<footer>`, and `<aside>`.

CSS**CSS TAGS USED:****Selectors:**

- Selectors target HTML elements to which styles will be applied.
- Examples include element selectors (e.g., `p` for paragraphs), class selectors (e.g., `.my-class`), and ID selectors (e.g., `#my-id`).

Properties:

- Properties define the style aspects of selected elements.
- Examples include `color`, `font-size`, `margin`, `padding`, `border`, `background-color`, and more.

Values:

- Values specify the settings for CSS properties.
- For example, `color: red;`, where "red" is the value for the color property.

Declaration:

- A declaration consists of a property and its associated value.
- Multiple declarations are grouped together within curly braces { } to form a CSS rule.

CSS Rule:

- A CSS rule is a combination of selectors and declarations that define the styles for specific elements.

Box Model:

- The box model describes how HTML elements are represented as boxes with content, padding, borders, and margins.
- Properties like width, height, margin, padding, and border are used to control the box model.

Layout:

- CSS provides tools for controlling the layout of a webpage, including the positioning of elements.
- Flexbox and Grid are layout models that offer more advanced and responsive layout options.

Responsive Design:

- Media queries are used to apply different styles based on the characteristics of the device, such as screen width or device orientation.

LOGIN PAGE

```
<!DOCTYPE html>

<html lang="en">

<head>

  <meta charset="UTF-8">

  <meta name="viewport" content="width=device-width, initial-scale=1.0">

  <link rel="stylesheet" href="styles.css">

  <title>Login Page</title>

  <style>

    body {

      font-family: 'Arial', sans-serif;

      margin: 0;

      display: flex;

      align-items: center;

      justify-content: center;

      height: 100vh;

      background-color: #f9f9f9;

    }

    .container {

      background-color: #fff;

      padding: 30px;

      border-radius: 8px;

      box-shadow: 0 0 20px rgba(0, 0, 0, 0.1);

      text-align: center;
```

```
    width: 300px;
}

form {
    display: flex;
    flex-direction: column;
}

h2 {
    color: #333;
    margin-bottom: 20px;
}

.input-group {
    margin-bottom: 15px;
}

label {
    font-weight: bold;
    margin-bottom: 5px;
    display: block;
}

input {
    padding: 10px;
    border: 1px solid #ccc;
    border-radius: 4px;
    width: 100%;
    box-sizing: border-box;
```

```
}  
  
button {  
  
    padding: 12px;  
  
    background-color: #4CAF50;  
  
    color: #fff;  
  
    border: none;  
  
    border-radius: 4px;  
  
    cursor: pointer;  
  
    transition: background-color 0.3s ease-in-out;  
  
}  
  
button:hover {  
  
    background-color: #007BFF;  
  
}  
  
#error-message {  
  
    color: #ff6347;  
  
    font-size: 14px;  
  
    margin-top: 10px;  
  
}  
  
body{  
  
    background-image: "photo.png";  
  
}  
  
</style>  
  
</head>  
  
<body background="photo.png">
```

```
<div class="container">

  <form id="loginForm">

    <h2>Login</h2>

    <div class="input-group">

      <label for="username">Username:</label>

      <input type="text" id="username" name="username" required>

    </div>

    <div class="input-group">

      <label for="password">Password:</label>

      <input type="password" id="password" name="password" required>

    </div>

    <a href="index.html">

      <button type="button">Login</button></a>

    </form>

    <p id="error-message"></p>

  </div>

</body>

</html>
```

HOME PAGE

```
<!DOCTYPE html>

<html lang="en">

<head>

  <meta charset="UTF-8">

  <meta name="viewport" content="width=device-width, initial-scale=1.0">

  <title>Freelancer Marketplace</title>

  <style>

< body >

.form-button {

  background-color: #007BFF;

  color: #fff;

  padding: 0.5rem 1rem;

  border: none;

  cursor: pointer;

  font-size: 1rem;

  border-radius: 5p

{

  .form-input, .form-textarea {

    font-size: 1rem;

  }

.slider {

  width: 100%;

  overflow: hidden;
```

```
    position: relative;
}
```

```
.slide {
    display: none;
    width: 100%;
}
```

```
.slide img {
    width: 100%;
    height: auto;
}
```

```
<ul>
```

```
<nav>
```

```
<header>
```

```
<li><a class="nav-link" href="index.html">Home</a></li>
```

```
<li><a class="nav-link" href="jobs.html">Browse Jobs</a></li>
```

```
<li><a class="nav-link" href="testomnial.html">Testimonials</a></li>
```

```
<li><a class="nav-link" href="contact.html">Contact</a></li>
```

```
<li><a class="nav-link" href="faq.html">FAQ</a></li>
```

```
<li><a class="nav-link" href="team.html">Our Team</a></li>
```

```
<li><a class="nav-link" href="se">Services</a></li>
```

```
<li><a class="nav-link" href="#clients-section">Clients</a></li>
```

```
</ul>
```

```

    </nav>

</header>

<main>

    <section id="hero" class="smooth-scroll">

        <h1>Welcome to the Freelancer Marketplace</h1>

    </section>

    <section class="slider">

        <div class="slide">

        </div>

        <div class="slide">

        </div>

        <div class="slide">

        </div>

        <div style="text-align: center; margin: auto;">

            <a href="jobs.html"><button style="background-color: #007BFF; width: 100px; font-size: 20px; border-radius: 10px; padding: 5px;">Next</button></a></div>

    </section>

</html>

```

BROWSE JOBS

```
<!DOCTYPE html>

<html lang="en">

<head>

  <meta charset="UTF-8">

  <meta name="viewport" content="width=device-width, initial-scale=1.0">

  <title>Freelancer Marketplace</title>

  <style>

    {

      margin: 0;

      padding: 0;

      box-sizing: border-box;

    }

    body {

      padding: 2rem;

      background-color: #fff;

    }

    {

      font-size: 2rem;

      margin-bottom: 1rem;

      color: #007BFF;

    }

    {

      background-color: #f4f4f4;

      padding: 1rem;
```



```

border: 1px solid #ddd;

margin-bottom: 1rem;
}

{
font-size: 1.6rem;

margin-bottom: 0.5rem;

color: #333;
{
font-size: 1.2rem;

color: #666;
}
.

</style>

</head>

<body>

<section id="job-listings" class="smooth-scroll">

<h2>Featured Jobs</h2>

<div class="job-listing">

<h3>Front-End Web Developer</h3>

<p>Looking for an experienced front-end web developer proficient in HTML, CSS,
and JavaScript for a website redesign project.</p>

<p>Posted by: Company XYZ</p>

<p>Budget: $2,000 - $2,500</p>

<button>Apply Now</button>

</div>

```

```
<div class="job-listing">
```

```
<h3>Full-Stack Developer</h3>
```

```
<p>We're seeking a full-stack developer to build a custom web application using  
HTML, CSS, JavaScript, and Python.</p>
```

```
<p>Posted by: ABC Solutions</p>
```

```
<p>Budget: $3,000 - $4,000</p>
```

```
<button>Apply Now</button>
```

```
</div>
```

```
<div class="job-listing">
```

```
<h3>UI/UX Designer</h3>
```

```
<p>Looking for a talented UI/UX designer to create stunning web and mobile  
interfaces for our clients.</p>
```

```
<p>Posted by: Design Studio Inc.</p>
```

```
<p>Budget: $1,500 - $2,000</p>
```

```
<button>Apply Now</button>
```

```
</div>
```

```
<div class="job-listing">
```

```
<h3>Backend Developer</h3>
```

```
<p>We need a backend developer with expertise in database design and server-side  
programming for a web application project.</p>
```

```
<p>Posted by: Tech Innovators Ltd.</p>
```

```
<p>Budget: $2,500 - $3,000</p>
```

```
<button>Apply Now</button>
```

```
</div>
```

```
<div style="text-align: center; margin: auto;">

    <a href="testomnial.html"><button style="background-color: #007BFF; width:
100px; font-size: 20px; border-radius: 10px; padding: 5px;">Next</button></a></div>

    <!-- Add more job listings here -->

</section>

</body>

</html>
```

TESTIMONIALS

```
<!DOCTYPE html>

<html lang="en">

<head>

  <meta charset="UTF-8">

  <meta name="viewport" content="width=device-width, initial-scale=1.0">

  <title>Freelancer Marketplace</title>

  <style>

    {

      margin: 0;

      padding: 0;

      box-sizing: border-box;

    }

    body {

      font-family: 'Arial', sans-serif;

      line-height: 1.6;

      background-color: #f9f9f9;

      color: #333;

    }

    header {

      background-color: #007BFF;

      color: #fff;

      padding: 1rem;

      position: sticky;
```

```
    top: 0;

    z-index: 100;
}

header ul {

    list-style: none;

    display: flex;

    justify-content: center;
}

header li {

    margin-right: 1rem;
}

header a {

    text-decoration: none;

    color: #fff;

    font-weight: bold;
}

.testimonials {

    padding: 2rem;

    background-color: #fff;
}
```

```
.testimonial {  
  
    background-color: #f4f4f4;  
  
    padding: 1rem;  
  
    border: 1px solid #ddd;  
  
    margin-bottom: 1rem;  
  
}
```

```
.testimonial p {  
  
    font-size: 1.2rem;  
  
    color: #666;  
}  
    .testimonials {  
  
        padding: 2rem;  
  
        background-color: #fff;  
  
    }
```

```
.testimonial {  
  
    background-color: #f4f4f4;  
  
    padding: 1rem;  
  
    border: 1px solid #ddd;  
  
    margin-bottom: 1rem;  
  
}
```

```
.testimonial p {  
  
    font-size: 1.2rem;
```

```
        color: #666;

    }

<section id="testimonials" class="smooth-scroll">

    <h2>Testimonials</h2>

    <div class="testimonial">

        <p>"I found the perfect HTML developer for my project through Freelancer
Marketplace. The process was easy and efficient."</p>

    </div>

    <div class="testimonial">

        <p>"The quality of work I received from freelancers on this platform exceeded my
expectations. I'm thrilled with the results!"</p>

    </div>

    <div class="testimonial">

        <p>"Freelancer Marketplace made it simple to manage my projects and payments
securely. I highly recommend it to clients and freelancers alike."</p>

    </div>

    <div class="testimonial">

        <p>"I've been a freelance developer for years, and this is one of the best platforms
I've worked on. The variety of projects is fantastic."</p>

    </div>

    <div class="testimonial">

        <p>"The responsive support team at Freelancer Marketplace is a game-changer. They
resolve issues quickly and make the platform even better."</p>

    </div>

    <!-- Add more testimonials here -->
```

```
</section>
```

```
<div style="text-align: center; margin: auto;">
```

```
  <a href="contact.html"><button style="background-color: #007BFF; width: 100px;  
font-size: 20px; border-radius: 10px; padding: 5px;">Next</button></a></div>
```

```
</body>
```

```
</html>
```


CONTACT

```
<!DOCTYPE html>
```

```
<html lang="en">
```

```
<head>
```

```
  <meta charset="UTF-8">
```

```
  <meta name="viewport" content="width=device-width, initial-scale=1.0">
```

```
  <title>Freelancer Marketplace</title> m
```

```
<style>
```

```
  * {
```

```
    margin: 0;
```

```
    padding: 0;
```

```
    box-sizing: border-box;
```

```
  }
```

```
  body {
```

```
    font-family: 'Arial', sans-serif;
```

```
    line-height: 1.6;
```

```
    background-color: #f9f9f9;
```

```
    color: #333;
```

```
  }
```

```
  header {
```

```
    background-color: #007BFF;
```

```
    color: #fff;
```

```
    padding: 1rem;
```

```
    position: sticky;
```

```
    top: 0;

    z-index: 100;

}
```

```
header ul {

    list-style: none;

    display: flex;

    justify-content: center;

}
```

```
header li {

    margin-right: 1rem;

}
```

```
header a {

    text-decoration: none;

    color: #fff;

    font-weight: bold;

}
```

```
/* Navigation links styles */
```

```
a.nav-link {

    color: #fff;

    text-decoration: none;
```

```

        margin: 0 1rem;

        transition: color 0.3s;

    }

<section class="contact-form" id="contact-form" class="smooth-scroll">

    <h2>Contact Us</h2>

    <form>

        <input type="text" placeholder="Your Name" class="form-input">

        <input type="email" placeholder="Your Email" class="form-input">

        <textarea placeholder="Your Message" class="form-textarea"></textarea>

        <button class="form-button">Submit</button>

    </form>

</section>


<div style="text-align: center; margin: auto;">

    <a href="faq.html"><button style="background-color: #007BFF; width: 100px; font-
size: 20px; border-radius: 10px; padding: 5px;">Next</button></a></div>

</body>

</html>

```

```
<!DOCTYPE html>

<html lang="en">

<head>

  <meta charset="UTF-8">

  <meta name="viewport" content="width=device-width, initial-scale=1.0">

  <title>Freelancer Marketplace</title>

  <style>

    * {

      margin: 0;

      padding: 0;

      box-sizing: border-box;

    }

    body {

      font-family: 'Arial', sans-serif;

      line-height: 1.6;

      background-color: #f9f9f9;

      color: #333;

    }

    .faq-section {

      padding: 2rem;

      background-color: #f4f4f4;

    }
```

```
.faq-section h2 {  
  font-size: 2rem;  
  margin-bottom: 1rem;  
  color: #333;  
}
```

```
.faq {  
  margin-bottom: 1rem;  
}
```

```
.faq h3 {  
  font-size: 1.4rem;  
  margin-bottom: 0.5rem;  
  color: #007BFF;  
}
```

```
.faq p {  
  font-size: 1.2rem;  
  color: #666;  
}
```

```
<section id="faq-section" class="smooth-scroll">  
  <h2>FAQ</h2>  
  <div class="faq">
```

```
<h3>How do I post a job?</h3>
```

```
<p>Posting a job is easy. Click on the "Post a Job" link in the navigation, fill out the  
job details, and submit it.</p>
```

```
</div>
```

```
<div style="text-align: center; margin: auto;">
```

```
<a href="team.html"><button style="background-color: #007BFF; width: 100px;  
font-size: 20px; border-radius: 10px; padding: 5px;">Next</button></a></div>
```

```
<!-- Add more FAQs here -->
```

```
</section>
```

```
</body>
```

```
</html>
```

OUR TEAM

```
<!DOCTYPE html>

<html lang="en">

<head>

  <meta charset="UTF-8">

  <meta name="viewport" content="width=device-width, initial-scale=1.0">

  <title>Freelancer Marketplace</title>

  <style>

{

    margin: 0;

    padding: 0;

    box-sizing: border-box;

}

/* Global styles */

body {

    font-family: 'Arial', sans-serif;

    line-height: 1.6;

    background-color: #f9f9f9;

    color: #333;

}

/* Header styles */

header {
```

```
background-color: #007BFF;

color: #fff;

padding: 1rem;

position: sticky;

top: 0;

z-index: 100;

}

.our-team {

padding: 2rem;

background-color: #fff;

}

.team-member {

background-color: #f4f4f4;

padding: 1rem;

border: 1px solid #ddd;

margin-bottom: 1rem;

}

.team-member h3 {

font-size: 1.6rem;

margin-bottom: 0.5rem;

color: #333;

}
```



```
.team-member p {  
    font-size: 1.2rem;  
    color: #666;  
}  
  
{  
    font-size: 2rem;  
    margin-bottom: 1rem;  
    color: #333;  
}  
  
.team-member {  
    margin-bottom: 1.5rem;  
    padding: 1.5rem;  
    border: 1px solid #333;  
    border-radius: 5px;  
}  
  
.team-member h3 {  
    font-size: 1.5rem;  
    color: #007BFF;  
    margin-bottom: 0.5rem;  
}
```

```
.team-member p {  
    font-size: 1rem;  
    color: #555;  
}
```

```
<section id="our-team-section" class="smooth-scroll">
```

```
    <h2>Our Team</h2>
```

```
    <div class="team-member">
```

```
        <h3>Harsh</h3>
```

```
        <p>Lead Designer</p>
```

```
    </div>
```

```
    <div class="team-member">
```

```
        <h3>Piyush</h3>
```

```
        <p>Marketing Specialist</p>
```

```
    </div>
```

```
    <div class="team-member">
```

```
        <h3>Nidhi</h3>
```

```
        <p>Customer Support Manager</p>
```

```
    </div>
```

```
    <div class="team-member">
```

```
        <h3>Aman</h3>
```

```
        <p>Product Manager</p>
```

```
    </div>
```

```
    <div class="team-member">
```

```

        <h3>Arpit</h3>

        <p>Content Writer</p>
    </div>

    <div class="team-member">

        <h3>

            Shubham

        </h3>

        <p>Lead Developer</p>
    </div>

    <div class="team-member">

        <h3>Vikash</h3>

        <p>Quality Assurance Analyst</p>
    </div>

    <!-- Add more team members here -->

</section>


<div style="text-align: center; margin: auto;">

    <a href="service.html"><button style="background-color: #007BFF; width: 100px;
font-size: 20px; border-radius: 10px; padding: 5px;">Next</button></a></div>


</body>

</html>

```

SERVICES

```
<!DOCTYPE html>

<html lang="en">

<head>

  <meta charset="UTF-8">

  <meta name="viewport" content="width=device-width, initial-scale=1.0">

  <title>Freelancer Marketplace</title>

  <style>

    /* Reset some default styles */

    * {

      margin: 0;

      padding: 0;

      box-sizing: border-box;

    }


    header ul {

      list-style: none;

      display: flex;

      justify-content: center;

    }

    {

      text-decoration: none;

      color: #fff;

      font-weight: bold;

    }

  </style>


```

```
    }  
  
    services {  
        padding: 2rem;  
        background-color: #fff;  
    }  
  
    .service {  
        background-color: #f4f4f4;  
        padding: 1rem;  
        border: 1px solid #ddd;  
        margin-bottom: 1rem;  
    }  
  
    .service h3 {  
        font-size: 1.6rem;  
        margin-bottom: 0.5rem;  
        color: #333;  
    }  
  
    .service p {  
        font-size: 1.2rem;  
        color: #666;  
    }
```

```
<section id="services" class="smooth-scroll">
```

```
<h2>Our Services</h2>
```

```
<div class="service">
```

```
<h3>SEO Optimization</h3>
```

```
<p>Improve your website's visibility on search engines and increase organic traffic  
with our SEO optimization services.</p>
```

```
</div>
```

```
<div class="service">
```

```
<h3>Social Media Marketing</h3>
```

```
<p>Boost your brand's presence on social media platforms and engage with your  
target audience effectively through our social media marketing strategies.</p>
```

```
</div>
```

```
<div class="service">
```

```
<h3>Content Creation</h3>
```

```
<p>Create compelling and relevant content for your website or marketing campaigns  
with our professional content creation services.</p>
```

```
</div>
```

```
<div class="service">
```

```
<h3>Graphic Design</h3>
```

```
<p>Elevate your branding with eye-catching graphic design services, including logos,  
brochures, and visual content.</p>
```

```
</div>
```

```
<div class="service">
```

```
<h3>Mobile App Development</h3>
```

```
<p>Transform your innovative app idea into reality with our expert mobile app  
development services for iOS and Android platforms.</p>
```

</div>

<div class="service">

<h3>E-commerce Solutions</h3>

<p>Enhance your online business with our e-commerce solutions, including online store development, payment integration, and more.</p>

</div>

<div class="service">

<h3>Video Production</h3>

<p>Create engaging video content for your marketing campaigns or brand promotion with our professional video production services.</p>

</div>

<!-- Add more services here -->

</section>

<div style="text-align: center; margin: auto;">

<button style="background-color: #007BFF; width: 100px; font-size: 20px; border-radius: 10px; padding: 5px;">Next</button></div>

</body>

</html>

CLIENTS

```
<!DOCTYPE html>

<html lang="en">

<head>

  <meta charset="UTF-8">

  <meta name="viewport" content="width=device-width, initial-scale=1.0">

  <title>Freelancer Marketplace</title>

  <style>

    /* Reset some default styles */

    * {

      margin: 0;

      padding: 0;

      box-sizing: border-box;

    }

    body {

      font-family: 'Arial', sans-serif;

      line-height: 1.6;

      background-color: #f9f9f9;

      color: #333;

    }

    /* Header styles */

    header {

      background-color: #007BFF;

      color: #fff;
```



```
padding: 1rem;

position: sticky;

top: 0;

z-index: 100;

}
```

```
header ul {

    list-style: none;

    display: flex;

    justify-content: center;

}F
```

```
header li {

    margin-right: 1rem;

}
```

```
header a {

    text-decoration: none;

    color: #fff;

    font-weight: bold;

}
```

```
/* Navigation links styles */

a.nav-link {
```

```
    color: #fff;

    text-decoration: none;

    margin: 0 1rem;

    transition: color 0.3s;
}

a.nav-link:hover {

    color: #4CAF50;
}

/* Hero section styles */

#hero {

    background-image: url('hero-image.jpg');

    background-size: cover;

    text-align: center;

    padding: 4rem 0;

    color: #fff;
}

#hero h1 {

    font-size: 3rem;

    margin-bottom: 1rem;

    text-shadow: 2px 2px 4px rgba(0, 0, 0, 0.5);
}
```

```
#hero p {  
  
    font-size: 1.4rem;  
  
    text-shadow: 2px 2px 4px rgba(0, 0, 0, 0.5);  
  
}
```

```
<section id="clients-section" class="smooth-scroll">
```

```
<h2>Our Clients</h2>
```

```
<div class="clients">
```

```
<div class="client">
```

```

```

```
<div style="display: inline;"><p style="display: inline; font-size: 50px; text-align:  
center;">Yatin</p></div>
```

```
</div>
```

```
<div class="client">
```

```

```

```
<div style="display: inline;"><p style="display: inline; font-size: 30px; text-align:  
center; margin-top: -30px;">Aman</p></div>
```

```
</div>
```

```
<div class="client">
```

```

```

```
<div style="display: inline;"><p style="display: inline; font-size: 30px; text-align:  
center; margin-top: -30px;">Arpit</p></div>
```

```

</div>

<div class="client">

    <div style="display: inline;"><p style="display: inline; font-size: 30px; text-align:
center; margin-top: -30px;">Rishi</p></div>

</div>

<div class="client">

    <div style="display: inline;"><p style="display: inline; font-size: 30px; text-align:
center; margin-top: -30px;">Priyanshu</p></div>


<div style="text-align: center; margin: auto;">

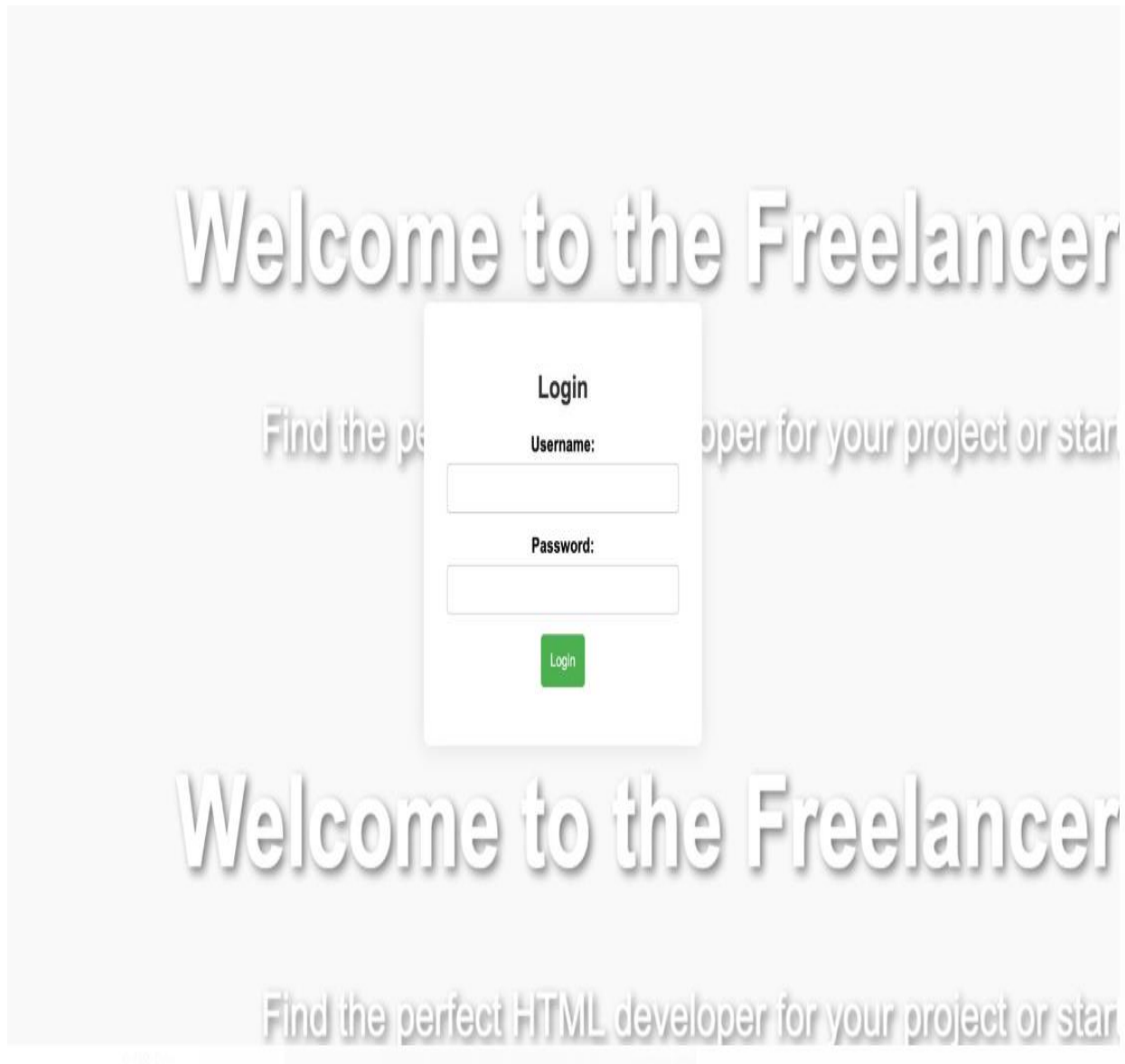
    <a href="index.html"><button style="background-color: #007BFF; width: 100px; font-
size: 20px; border-radius: 10px; padding: 5px; margin: 10px;">Next</button></a></div>

</body>

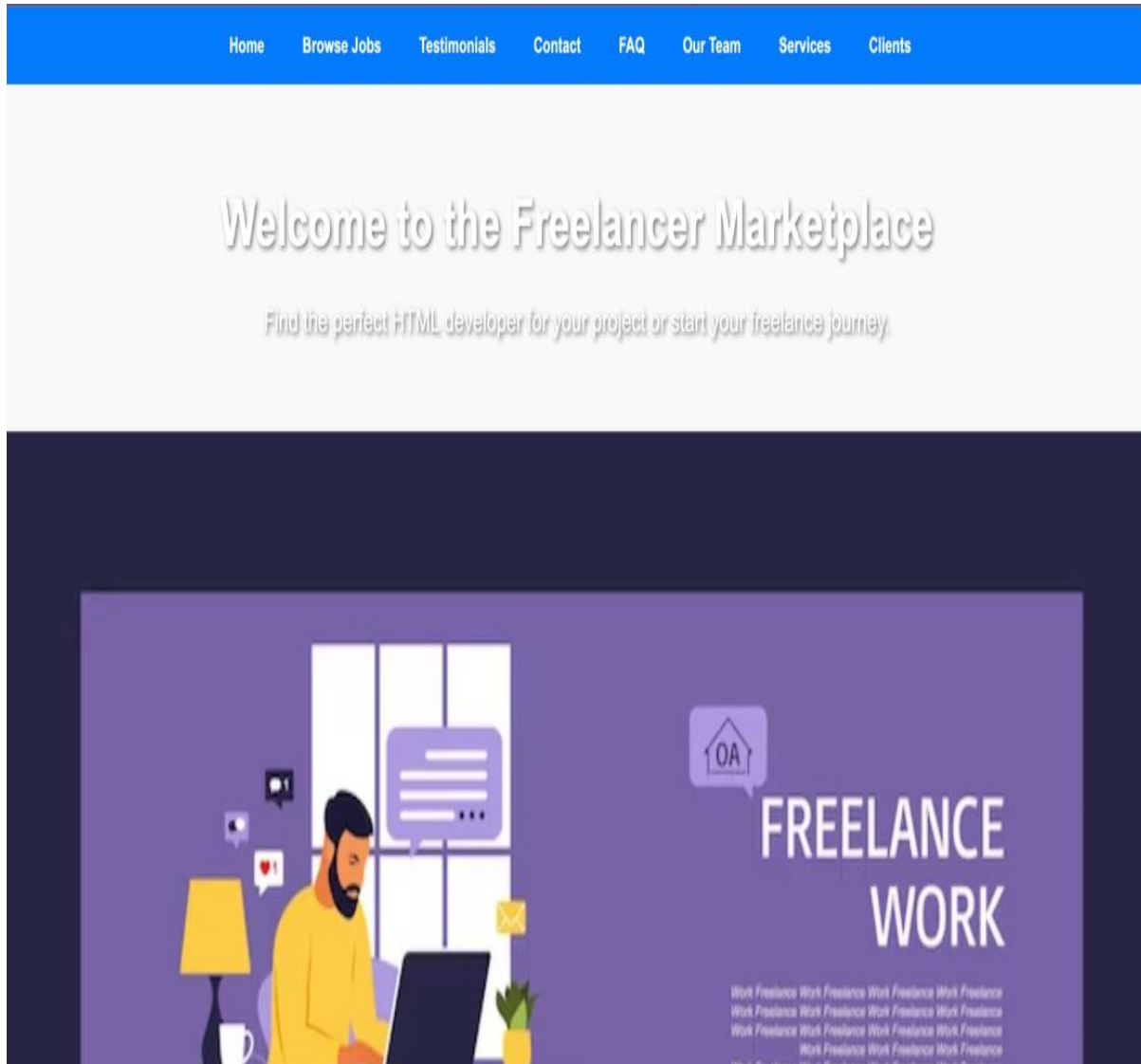
</html>

```

LOGIN



HOME PAGE



BROWSE JOBS

[Home](#) [Browse Jobs](#) [Testimonials](#) [Contact](#) [FAQ](#) [Our Team](#) [Services](#) [Clients](#)

Featured Jobs

Front-End Web Developer

Looking for an experienced front-end web developer proficient in HTML, CSS, and JavaScript for a website redesign project.

Posted by: Company XYZ

Budget: \$2,000 - \$2,500

[Apply Now](#)

Full-Stack Developer

We're seeking a full-stack developer to build a custom web application using HTML, CSS, JavaScript, and Python.

Posted by: ABC Solutions

Budget: \$3,000 - \$4,000

[Apply Now](#)

UI/UX Designer

Looking for a talented UI/UX designer to create stunning web and mobile interfaces for our clients.

Posted by: Design Studio Inc.

Budget: \$1,500 - \$2,000

[Apply Now](#)

TESTIMONIALS

[Home](#) [Browse Jobs](#) [Testimonials](#) [Contact](#) [FAQ](#) [Our Team](#) [Services](#) [Clients](#)

Testimonials

"I found the perfect HTML developer for my project through Freelancer Marketplace. The process was easy and efficient."

"The quality of work I received from freelancers on this platform exceeded my expectations. I'm thrilled with the results!"

"Freelancer Marketplace made it simple to manage my projects and payments securely. I highly recommend it to clients and freelancers alike."

"I've been a freelance developer for years, and this is one of the best platforms I've worked on. The variety of projects is fantastic."

"The responsive support team at Freelancer Marketplace is a game-changer. They resolve issues quickly and make the platform even better."

Next

CONTACT

[Home](#) [Browse Jobs](#) [Testimonials](#) [Contact](#) [FAQ](#) [Our Team](#) [Services](#) [Clients](#)

Why Choose Us?

1

Wide Range of HTML
Experts

2

Secure Payment Processing

3

Project Management Tools

4

Transparent Communication

Contact Us

Your Name

Your Email

Your Message

Submit

Next

FAQ

[Home](#)[Browse Jobs](#)[Testimonials](#)[Contact](#)[FAQ](#)[Our Team](#)[Services](#)[Clients](#)

FAQ

How do I post a job?

Posting a job is easy. Click on the "Post a Job" link in the navigation, fill out the job details, and submit it.

[Next](#)

OUR TEAM

[Home](#)[Browse Jobs](#)[Testimonials](#)[Contact](#)[FAQ](#)[Our Team](#)[Services](#)[Clients](#)

Our Team

Harsh

Lead Designer

Piyush

Marketing Specialist

Nidhi

Customer Support Manager

Aman

Product Manager

51

SERVICES

Our Services

SEO Optimization

Improve your website's visibility on search engines and increase organic traffic with our SEO optimization services.

Social Media Marketing

Boost your brand's presence on social media platforms and engage with your target audience effectively through our social media marketing strategies.

Content Creation

Create compelling and relevant content for your website or marketing campaigns with our professional content creation services.

Graphic Design

Elevate your branding with eye-catching graphic design services, including logos, brochures, and visual content.


Mobile App Development

Transform your innovative app idea into reality with our expert mobile app development services for iOS and Android platforms.


CLIENTS

[Home](#) [Browse Jobs](#) [Testimonials](#) [Contact](#) [FAQ](#) [Our Team](#) [Services](#) [Clients](#)


Our Clients




Yatin




Aman



Arpit



Rishi



REFERENCES

BOOKS:

- 1.HTML 5 BLACK BOOK BY DT EDITORIAL SERVICES
- 2.MASTERING HTML,CSS & JAVA SCRIPT WEB PUBLISHING BY LAURA LE MAY.

WEBSITE USED:

1. [W3Schools Online Web Tutorials](#)
2. [GeeksforGeeks | A computer science portal for geeks](#)

YOUTUBE CHANNEL:

1. CODE WITH HARRY
2. APNA COLLEGE
3. CODE HELP