



Rivaldo Ferby Aquarel

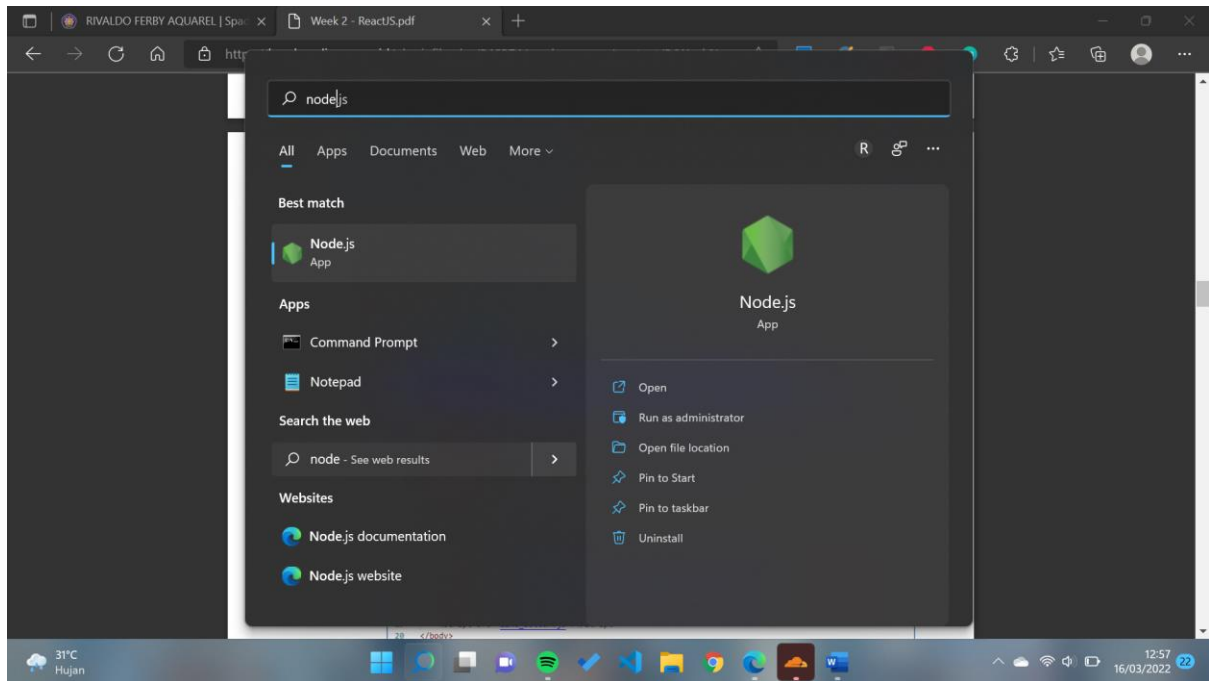
TI-3H/20

1941720089

Pemrograman Berbasis Framework

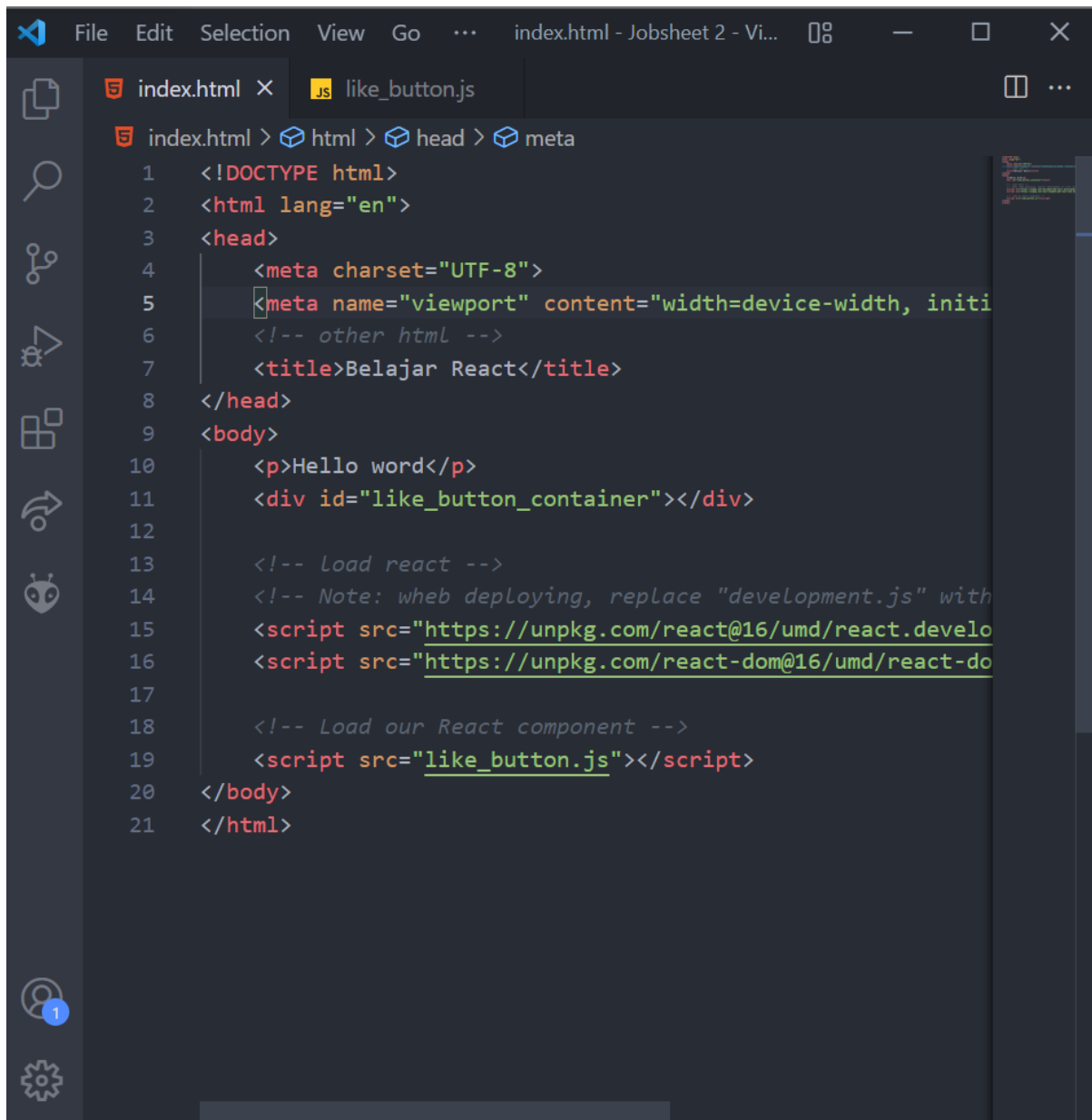
a.

I already install the node js



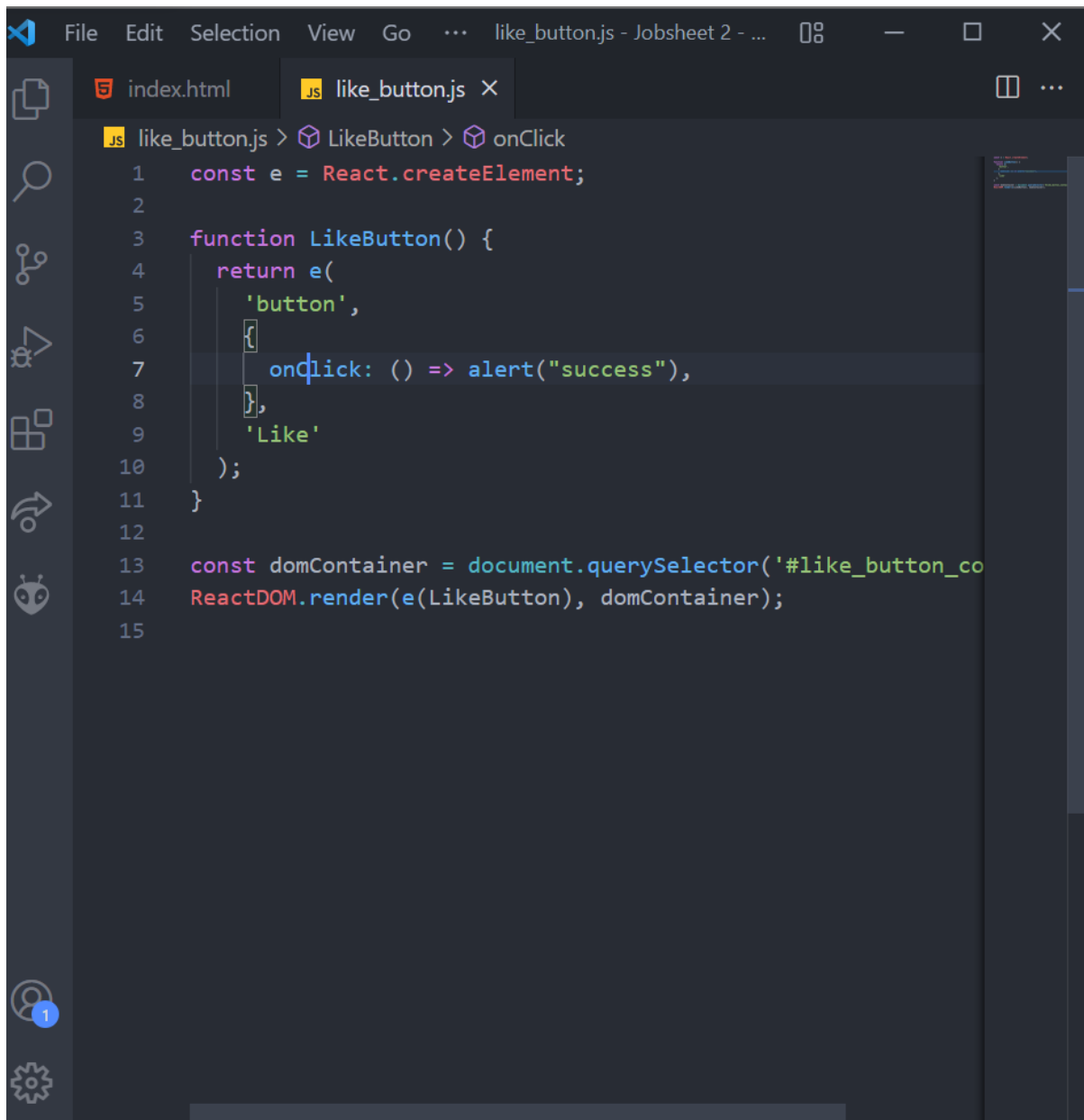
b.

index.html

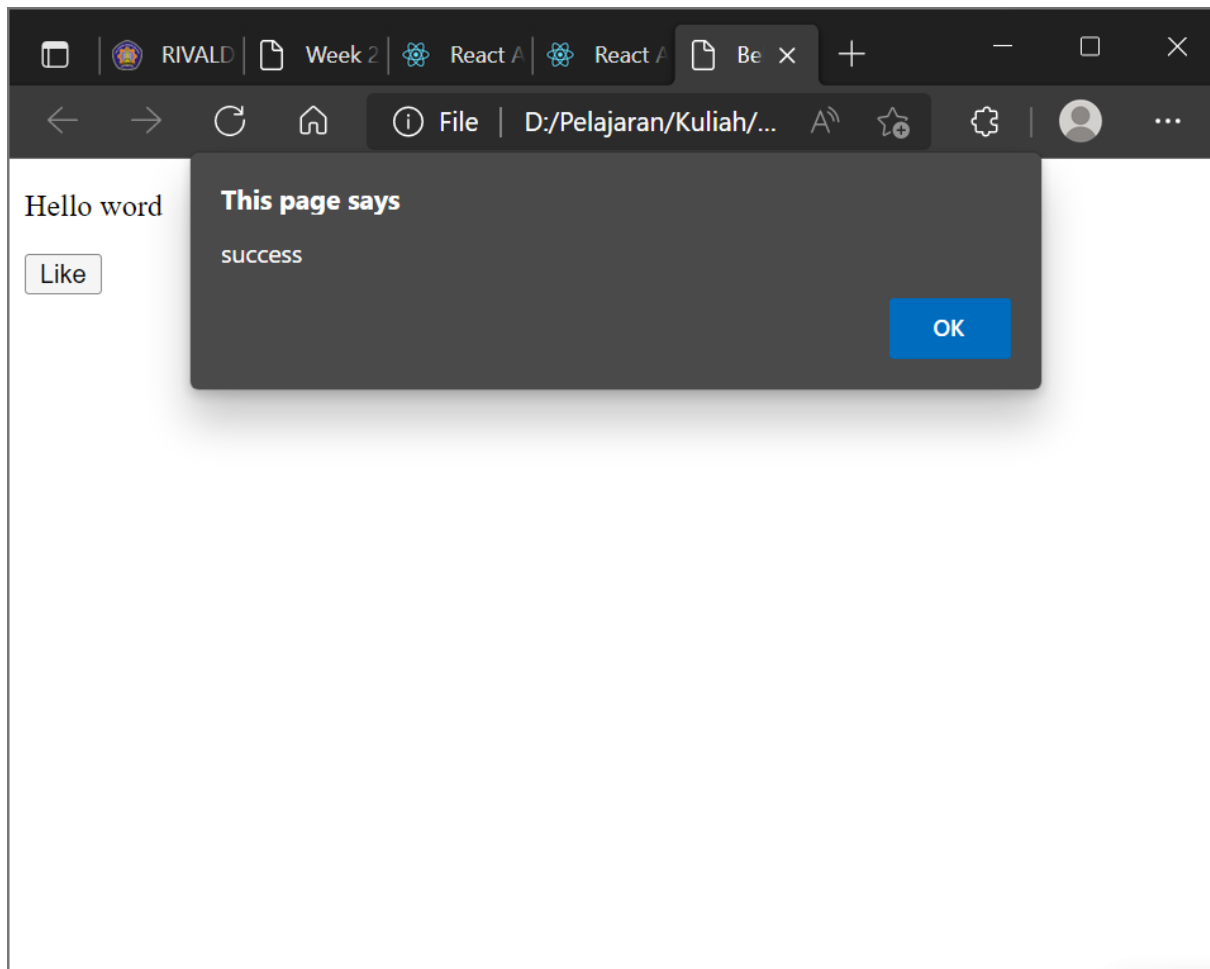


```
index.html > html > head > meta
1 <!DOCTYPE html>
2 <html lang="en">
3 <head>
4   <meta charset="UTF-8">
5   <meta name="viewport" content="width=device-width, initi
6   <!-- other html -->
7   <title>Belajar React</title>
8 </head>
9 <body>
10  <p>Hello word</p>
11  <div id="like_button_container"></div>
12
13  <!-- Load react -->
14  <!-- Note: wheb deploying, replace "development.js" with
15  <script src="https://unpkg.com/react@16/umd/react.develo
16  <script src="https://unpkg.com/react-dom@16/umd/react-do
17
18  <!-- Load our React component -->
19  <script src="like_button.js"></script>
20 </body>
21 </html>
```

Like_button.js



```
File Edit Selection View Go ... like_button.js - Jobsheet 2 - ...
index.html like_button.js X
like_button.js > LikeButton > onClick
1  const e = React.createElement;
2
3  function LikeButton() {
4    return e(
5      'button',
6      {
7        onClick: () => alert("success"),
8      },
9      'Like'
10   );
11 }
12
13 const domContainer = document.querySelector('#like_button_co
14 ReactDOM.render(e(LikeButton), domContainer);
15
```



c.

```
C:\WINDOWS\system32\cmd.exe
Microsoft Windows [Version 10.0.22000.556]
(c) Microsoft Corporation. All rights reserved.

C:\react>npm install -g create-react-app
npm WARN deprecated tar@2.2.2: This version of tar is no longer supported, and will
not receive security updates. Please upgrade asap.

added 67 packages, and audited 68 packages in 3s

4 packages are looking for funding
  run `npm fund` for details

3 high severity vulnerabilities

To address all issues, run:
  npm audit fix

Run `npm audit` for details.

C:\react>create-react-app --version
5.0.0

C:\react>
```

C:\WINDOWS\system32\cmd.exe

C:\react>create-react-app web-reactku

Creating a new React app in C:\react\web-reactku.

Installing packages. This might take a couple of minutes.

Installing react, react-dom, and react-scripts with cra-template...

added 1366 packages in 41s

169 packages are looking for funding

run `npm fund` for details

Initialized a git repository.

Installing template dependencies using npm...

npm WARN deprecated source-map-resolve@0.6.0: See <https://github.com/lydell/source-map-resolve#deprecated>

added 38 packages in 4s

169 packages are looking for funding

run `npm fund` for details

Removing template package using npm...

removed 1 package, and audited 1404 packages in 2s

169 packages are looking for funding

run `npm fund` for details

6 moderate severity vulnerabilities

To address all issues (including breaking changes), run:

npm audit fix --force

Run `npm audit` for details.

Created git commit.

C:\ Windows PowerShell

Starts the development server.

`npm run build`

Bundles the app into static files for production.

`npm test`

Starts the test runner.

`npm run eject`

Removes this tool and copies build dependencies, configuration files and scripts into the app directory. If you do this, you can't go back!

We suggest that you begin by typing:

`cd web-reactku`

`npm start`

Happy hacking!

C:\react>cd web-reactku

C:\react\web-reactku>npm start

> web-reactku@0.1.0 start

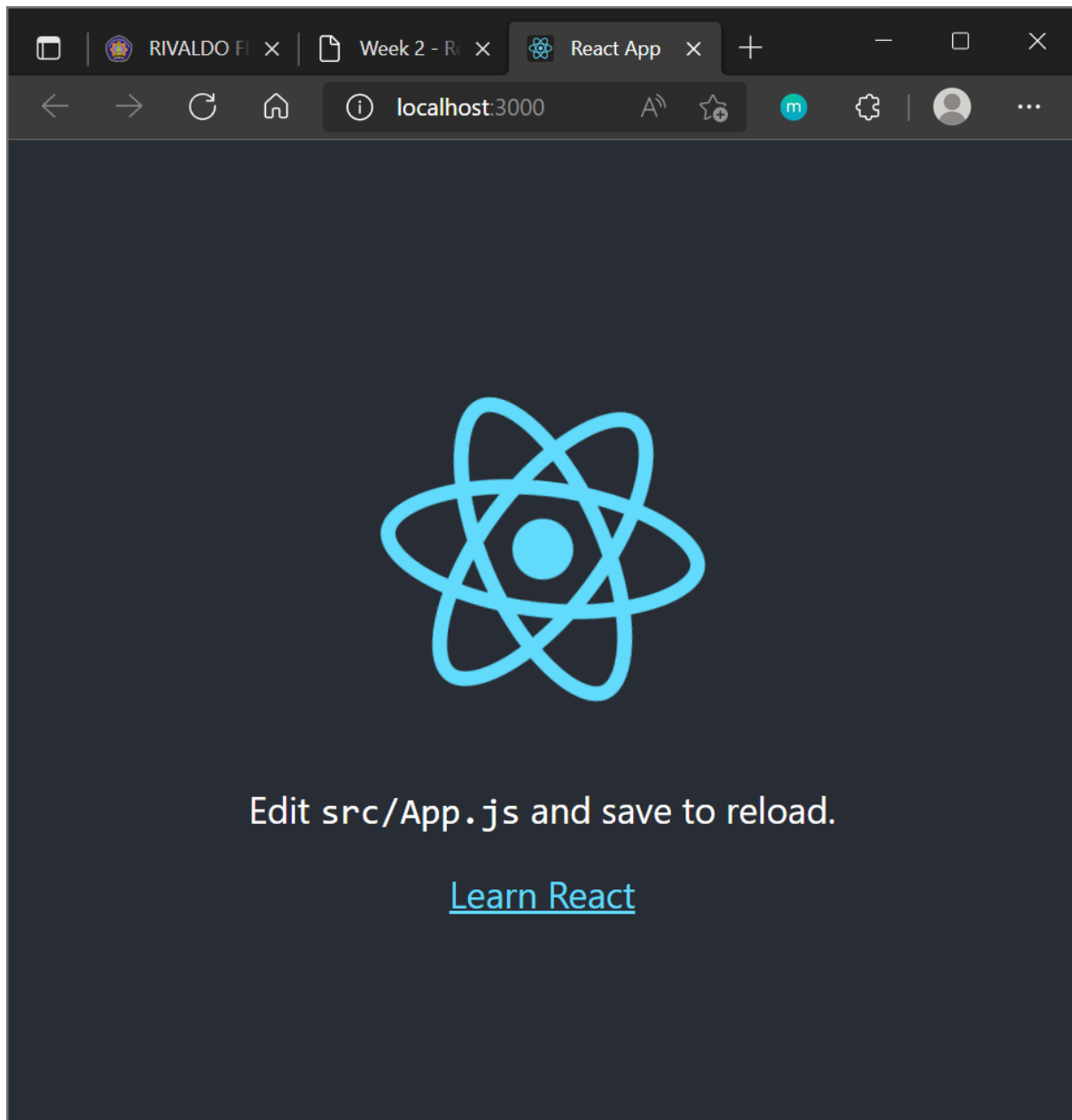
> react-scripts start

(node:15244) [DEP_WEBPACK_DEV_SERVER_ON_AFTER_SETUP_MIDDLEWARE] DeprecationWarning: 'onAfterSetupMiddleware' option is deprecated. Please use the 'setupMiddlewares' option.

(Use `node --trace-deprecation ...` to show where the warning was created)

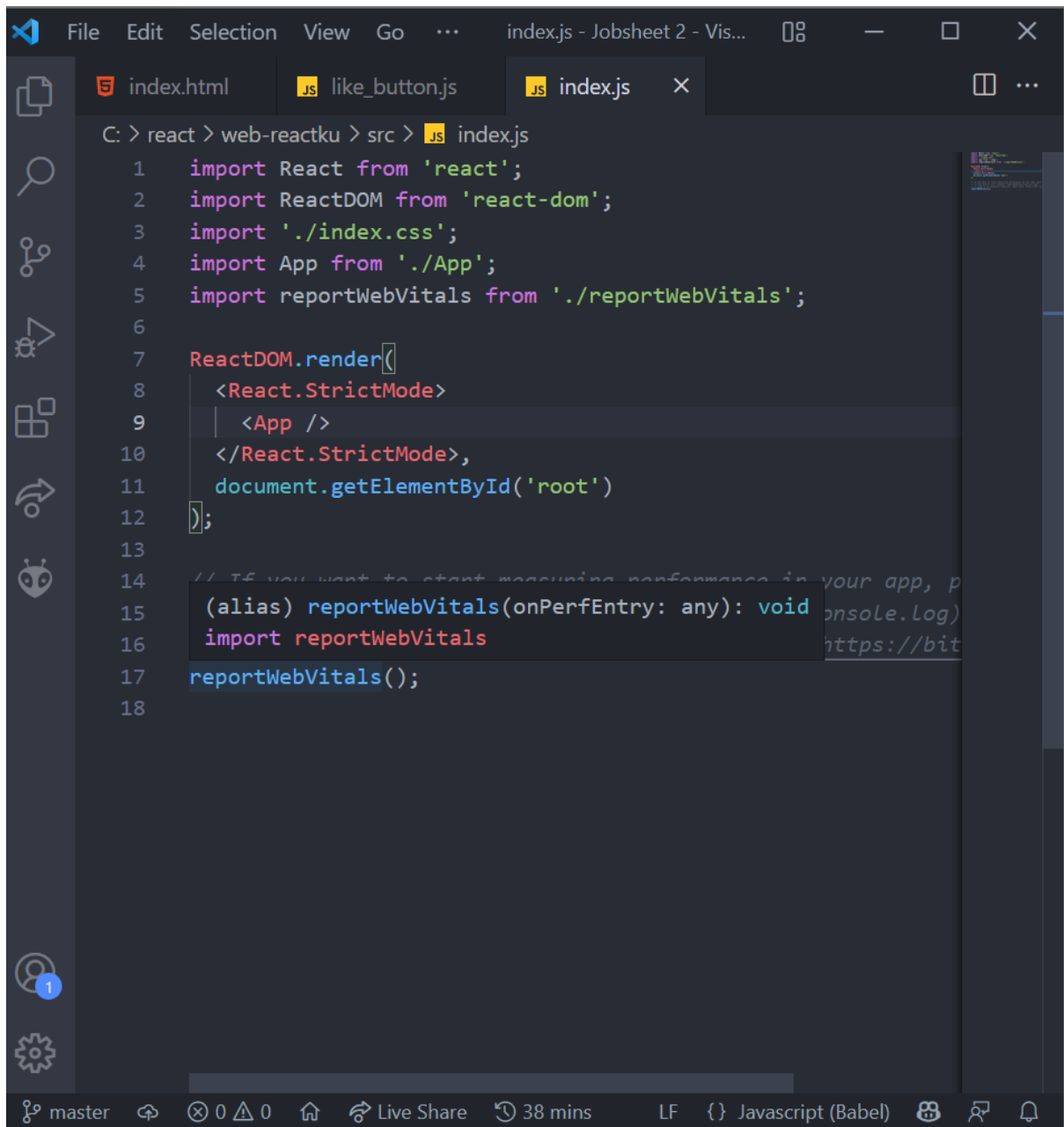
(node:15244) [DEP_WEBPACK_DEV_SERVER_ON_BEFORE_SETUP_MIDDLEWARE] DeprecationWarning: 'onBeforeSetupMiddleware' option is deprecated. Please use the 'setupMiddlewares' option.

Starting the development server...



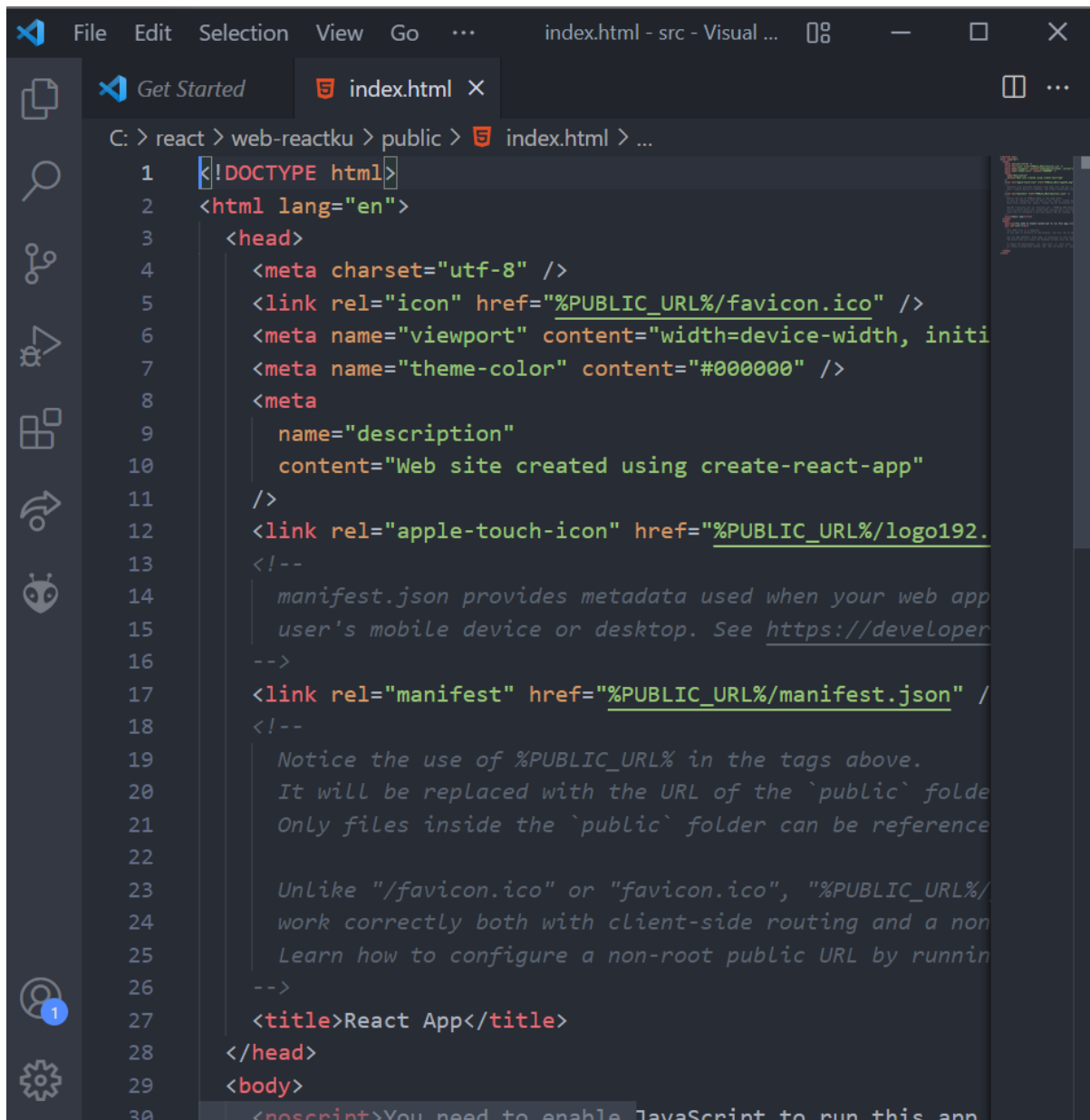
d.

index.js



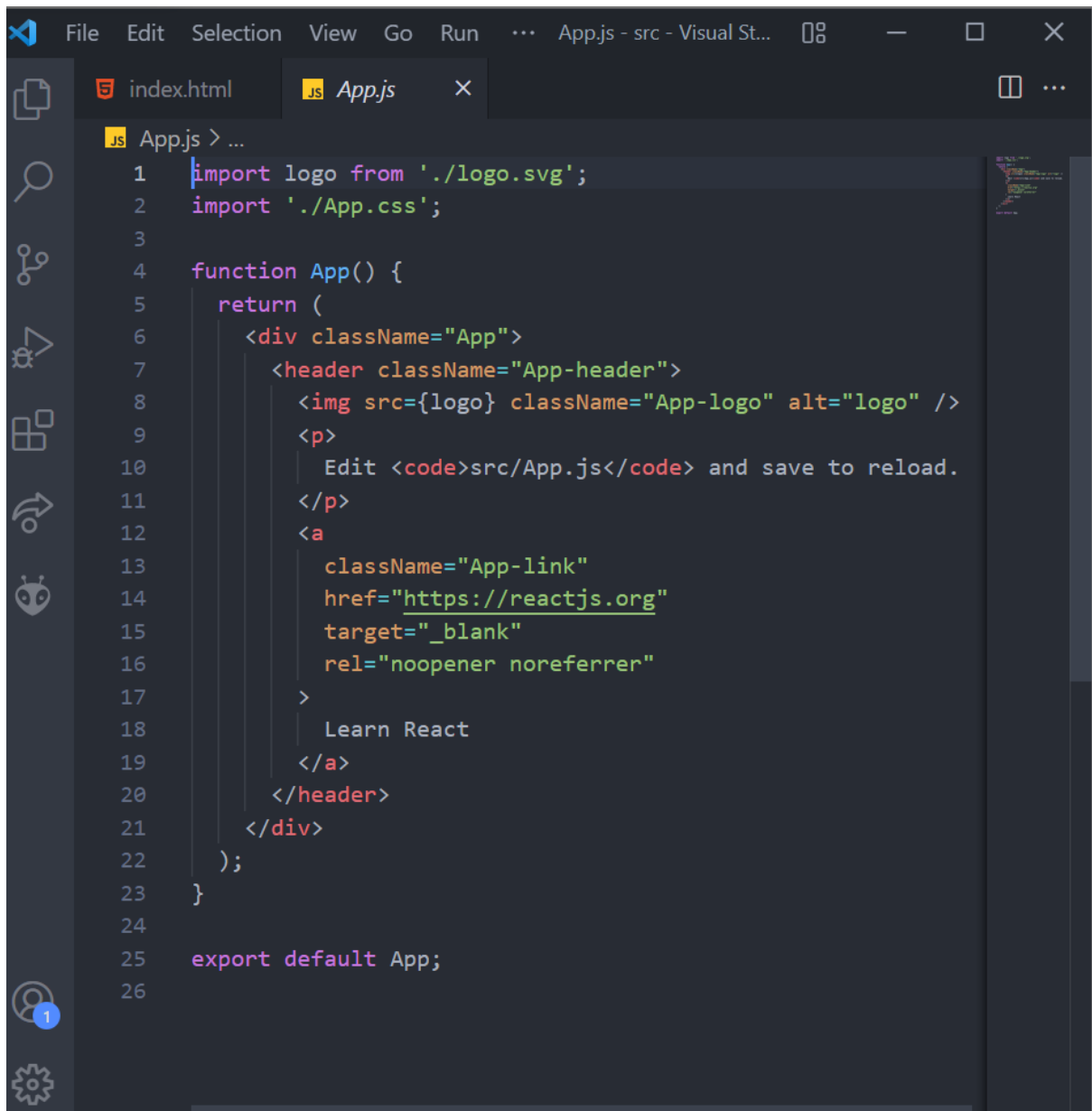
```
C: > react > web-reactku > src > JS index.js
1  import React from 'react';
2  import ReactDOM from 'react-dom';
3  import './index.css';
4  import App from './App';
5  import reportWebVitals from './reportWebVitals';
6
7  ReactDOM.render([
8    <React.StrictMode>
9      <App />
10    </React.StrictMode>,
11    document.getElementById('root')
12  ]);
13
14  // If you want to start measuring performance in your app, p
15  (alias) reportWebVitals(onPerfEntry: any): void console.log)
16  import reportWebVitals https://bit
17  reportWebVitals();
18
```

Index.html



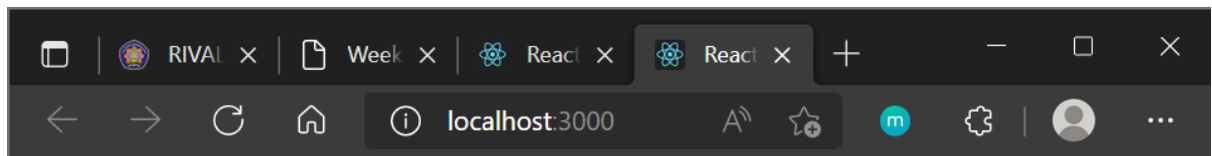
```
1 <!DOCTYPE html>
2 <html lang="en">
3   <head>
4     <meta charset="utf-8" />
5     <link rel="icon" href="%PUBLIC_URL%/favicon.ico" />
6     <meta name="viewport" content="width=device-width, initial-scale=1" />
7     <meta name="theme-color" content="#000000" />
8     <meta
9       name="description"
10      content="Web site created using create-react-app"
11    />
12    <link rel="apple-touch-icon" href="%PUBLIC_URL%/logo192.png" />
13    <!--
14      manifest.json provides metadata used when your web app is added to a
15      user's mobile device or desktop. See https://developer.mozilla.org/en-US/docs/Web/Manifest
16    -->
17    <link rel="manifest" href="%PUBLIC_URL%/manifest.json" />
18    <!--
19      Notice the use of %PUBLIC_URL% in the tags above.
20      It will be replaced with the URL of the `public` folder when the app is
21      built. Only files inside the `public` folder can be referenced from the
22      HTML.
23
24      Unlike "/favicon.ico" or "favicon.ico", "%PUBLIC_URL%/favicon.ico" will
25      work correctly both with client-side routing and a non-root public URL.
26      Learn how to configure a non-root public URL by running `npm run build`.
27    -->
28    <title>React App</title>
29  </head>
30  <body>
31    <noscript>You need to enable JavaScript to run this app.</noscript>
```

App.js



```
1 import logo from './logo.svg';
2 import './App.css';
3
4 function App() {
5   return (
6     <div className="App">
7       <header className="App-header">
8         <img src={logo} className="App-logo" alt="logo" />
9         <p>
10           Edit <code>src/App.js</code> and save to reload.
11         </p>
12         <a
13           className="App-link"
14           href="https://reactjs.org"
15           target="_blank"
16           rel="noopener noreferrer"
17         >
18           Learn React
19         </a>
20       </header>
21     </div>
22   );
23 }
24
25 export default App;
26
```

e.



Hello, world!