



Wisdom Pets Business Performance Dashboard

select Year

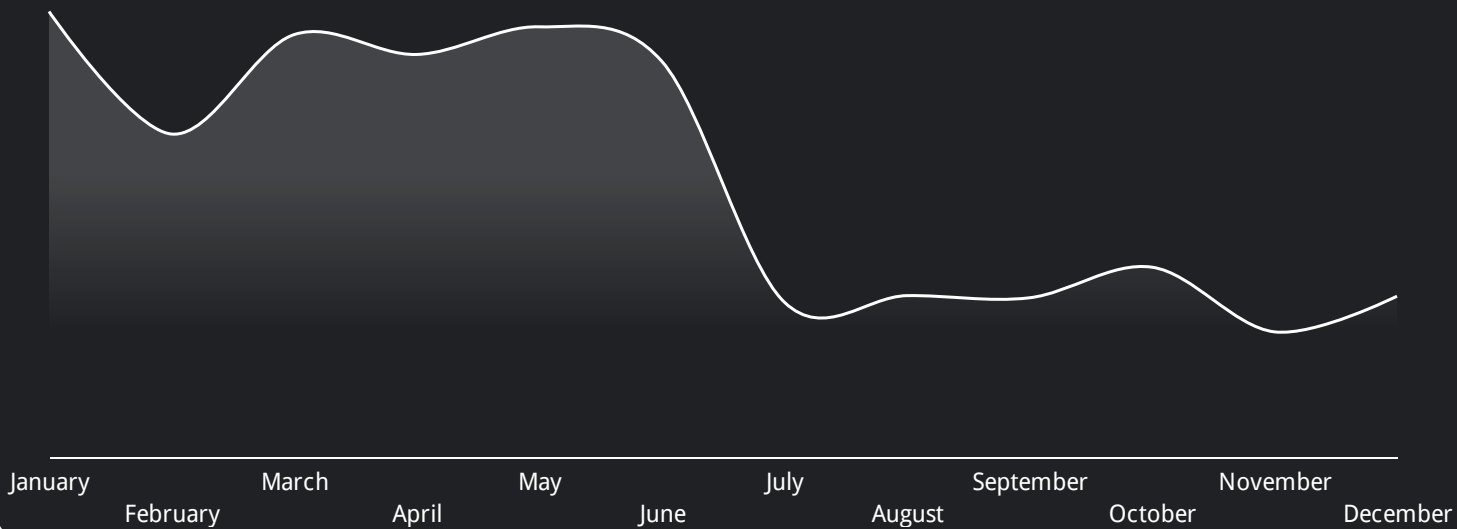
▼

Total Revenue
\$367,192,094

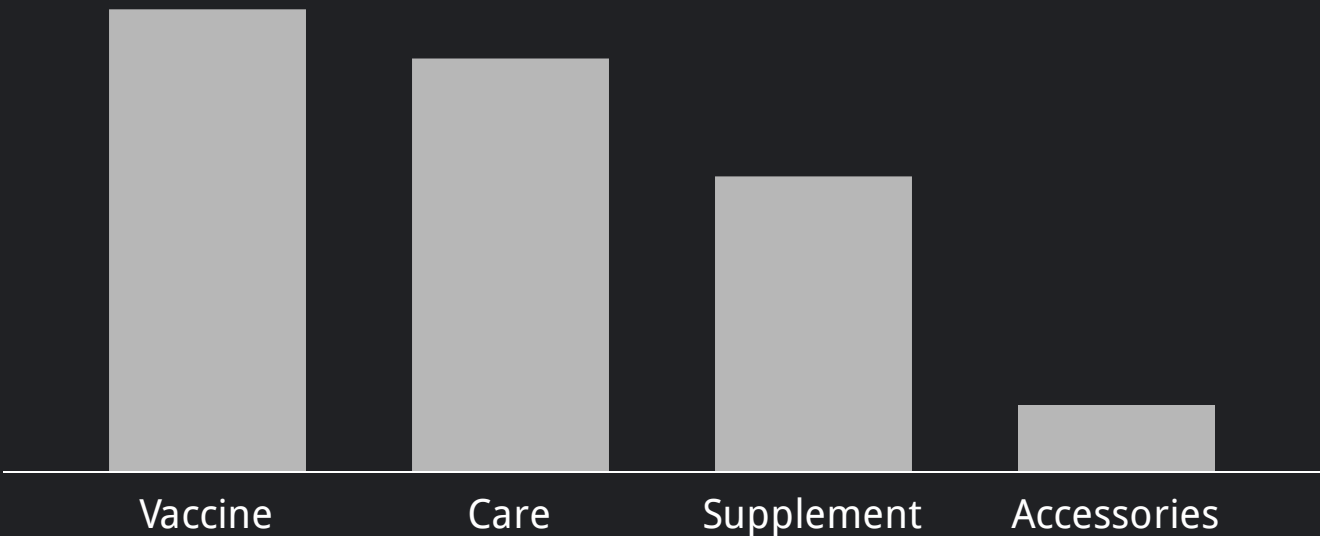
Peak Month Sales
2019-February 185,850

Lowest Month Sales
2019-February 185,850

Monthly Revenue Trend



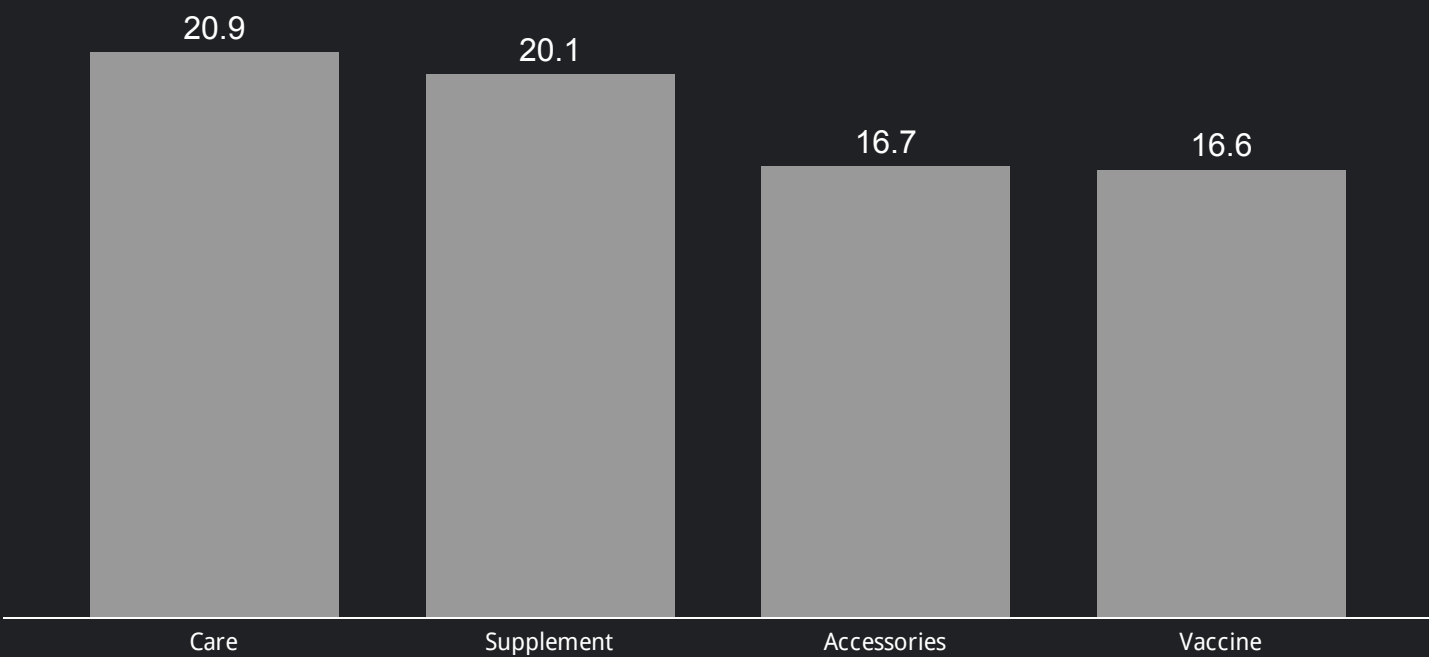
Revenue by Product Category



product_name	category_name	total_amount ▼	quantity	rating
Dog Vaccination Package	Vaccine	75,323,690	1,442,006	null
Parasite Treatment Package	Care	69,854,325	1,318,661	null
Cat Vaccination Package	Vaccine	53,649,090	1,080,718	null
Rabies 1 or 3 year Vaccination	Vaccine	19,664,820	1,359,550	null
Calm Cat Anxiety Relief Spray	Care	15,479,176.96	2,031,544	4
Advance Pet Oral Care Toothbrush and Toothpaste	Care	12,713,026.85	1,894,067	4.5
Probiotic Dog Treats	Supplement	12,557,516.16	1,566,484	4.5
Large Hypoallergenic Pet Bowl	Accessories	11,468,836.72	1,563,108	3.5
Healthy Coat Dog Supplement	Supplement	11,357,031.44	1,689,244	4
Medicated Dog Shampoo	Care	11,222,310.24	1,601,268	4.5
Senior Dog Vitamin Chews	Supplement	10,422,260.94	1,529,269	4.5
Healthy Coat Cat Supplement	Supplement	10,149,060.04	1,748,861	4.5
Kidney Support Liquid Dietary Supplement	Supplement	8,921,348.16	1,386,218	4
Here Kitty Kitty Organic Catnip	Accessories	8,555,783	1,373,192	5
Cat Hairball Remedy Gel	Care	8,294,166	1,964,001	5
Strong Joints Cat Supplement	Supplement	7,278,243.14	1,639,418	5
Small Hypoallergenic Pet Bowl	Accessories	6,569,171.85	1,248,747	4.5
Probiotic Cat Treats	Supplement	6,074,605.68	852,732	4.5
Strong Joints Dog Supplement	Supplement	5,161,966.47	1,094,121	5
Basic Teeth Cleaning and Exam	Care	2,177,300	21,773	null
Microchip Service	Care	298,365	19,891	null

1 - 21 / 21 < >

Avg. Discount by Category



Revenue Share (VIP vs Non-VIP)

