

Credit Card Transaction Report

F

M

Week_Start_Date

All

Total Revenue

55M

Total Intrest

7.84M

Sum of Transaction

45M

Volume of Transaction

656K

Silver

Blue

Gold

Platinum

Q4

Q3

Q2

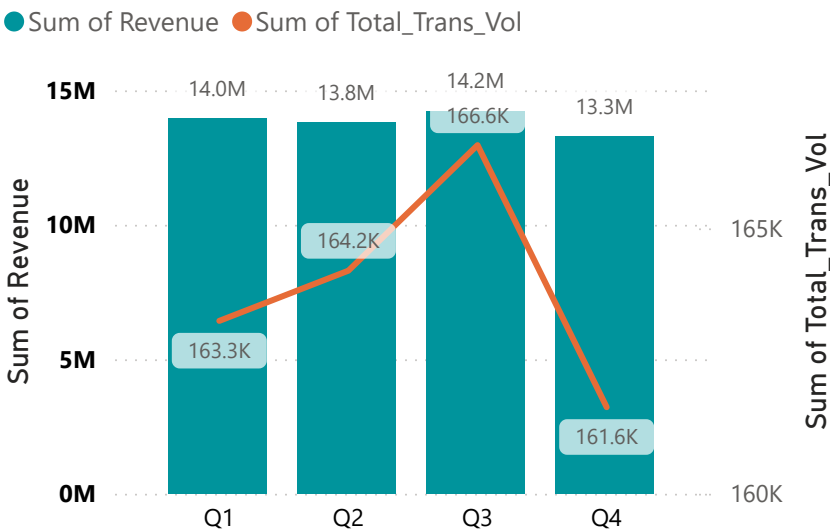
Q1

Low

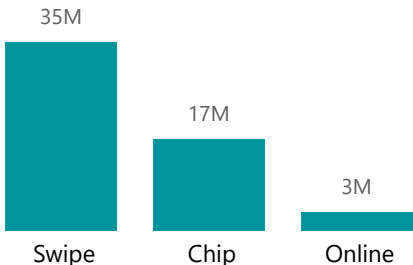
Med

High

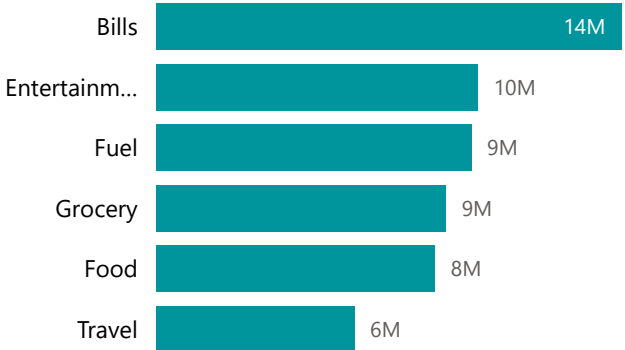
QTR Revenue and total transaction count



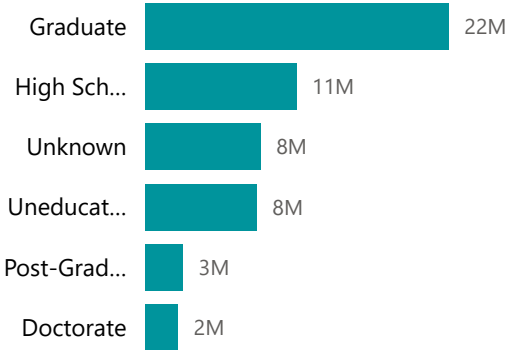
Revenue by Expenditure Type



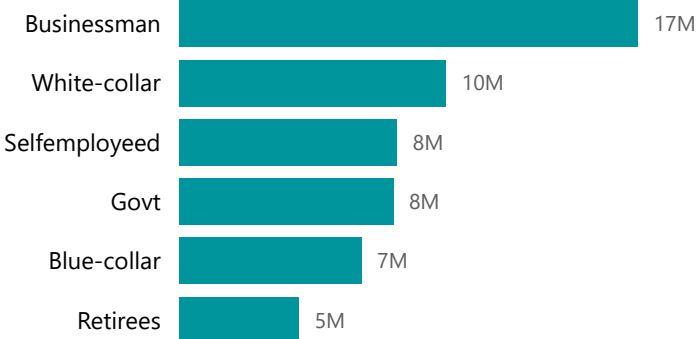
Revenue by Expenditure Type



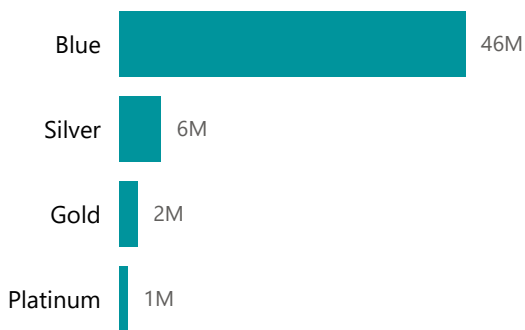
Revenue by Education Type



Revenue by Customer job



Revenue by Card Category



Card_Category	Sum of Revenue	Sum of Total_Trans_Amt	Sum of Interest_Earned
Blue	46139398	36957875	64,95,887.74
Silver	5586332	4586746	8,12,081.28
Gold	2454072	2024078	3,73,784.16
Platinum	1135608	953314	1,61,629.05
Total	55315410	44522013	78,43,382.23