



Total Orders

21K

AVG Order Per Day

59.64

AVG Order Per Quarter

5.34K

Total Revenue

\$817.86K

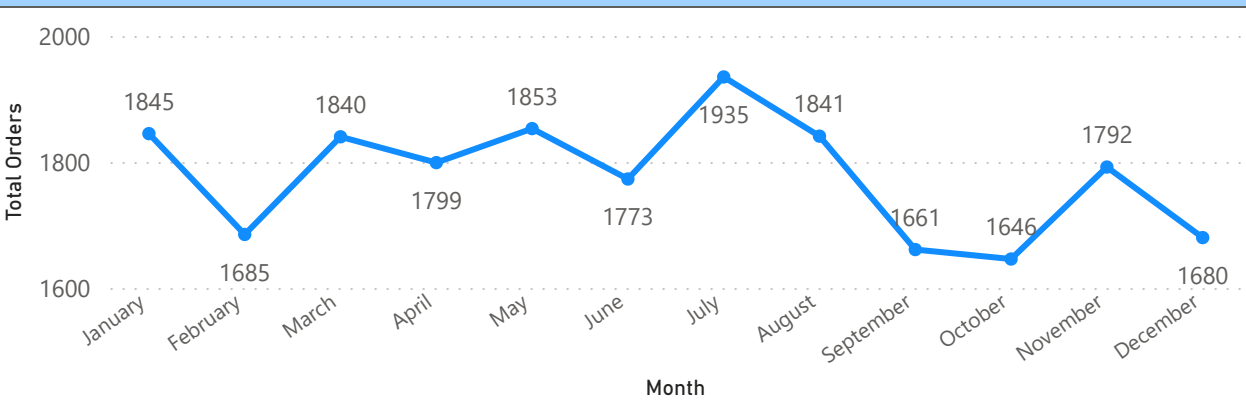
AVG Revenue Per Order

\$38.31

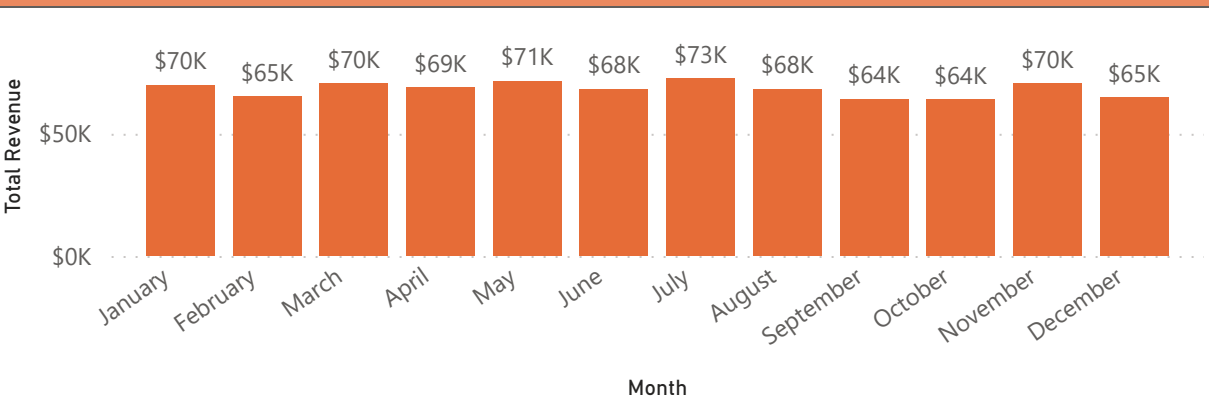
AVG Revenue Per Day

2.28K

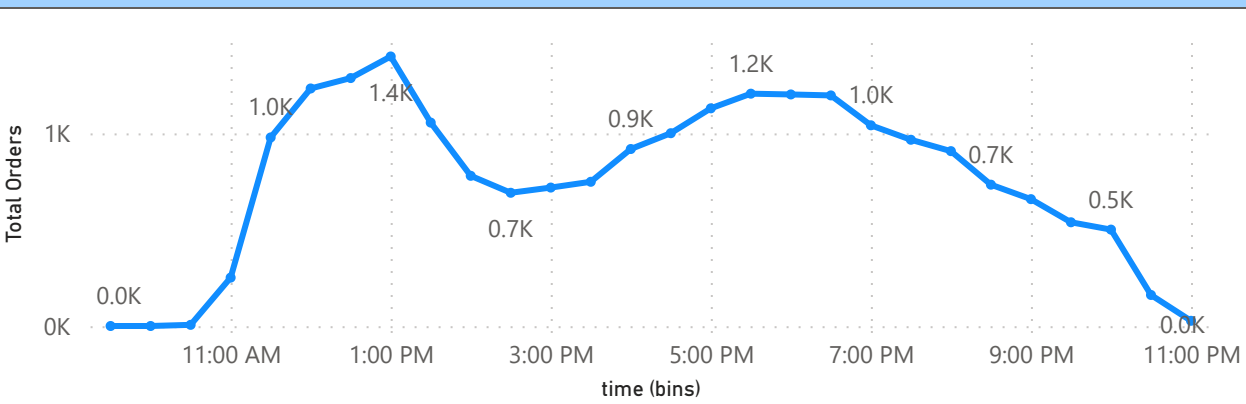
Total Orders by Month



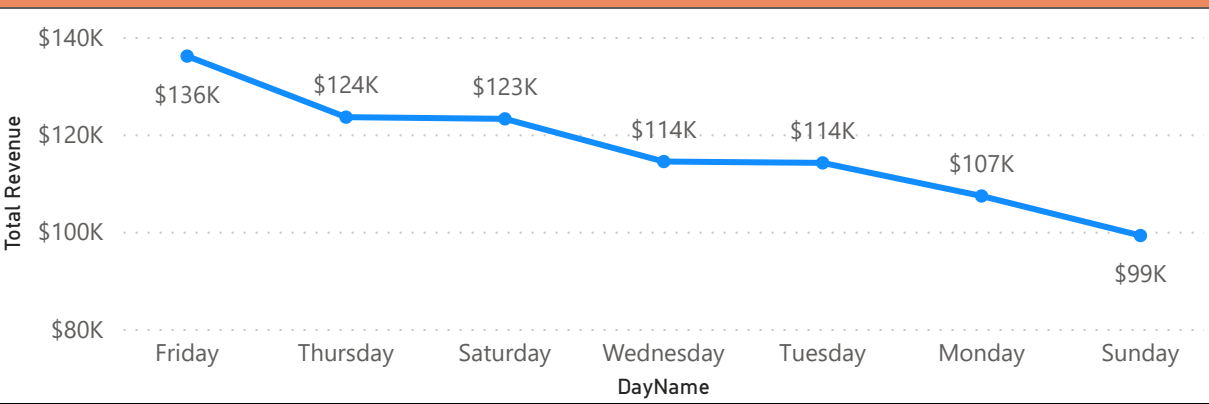
Total Revenue by Month



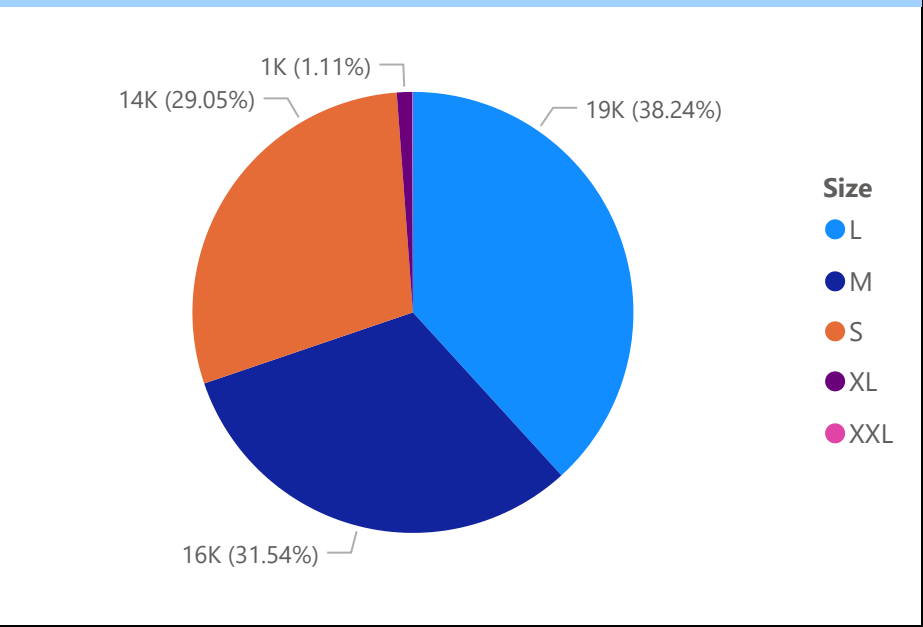
Total Orders by Time



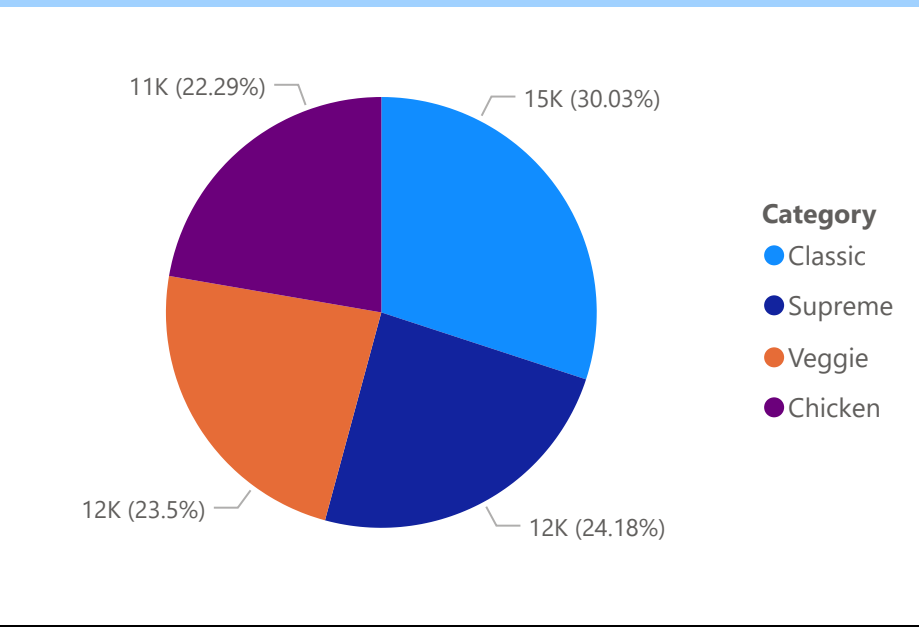
Total Revenue Per Weekday



Total Pizza Quantity by Size



Total Pizza Quantity by Category



Date

1/1/2015



12/31/2015



Most popular pizza

The Classic Deluxe Pizza

Best Seller by Revenue

The Thai Chicken Pizza

Worst Seller by Quantity

The Brie Carre Pizza

Worst Seller by Revenue

The Barbecue Chicken Pizza

- July has the highest number of pizzas had been sold which is contributing to our Revenue.
- Around 1pm is the busiest time.
- Friday has recorded of selling highest number of pizzas in a week which is contributing to the Revenue.
- Size L was sold the most among 5 sizes.
- Classic Pizza is the most popular one.

| Name                              | Total Orders |
|-----------------------------------|--------------|
| The Vegetables + Vegetables Pizza | 1463         |
| The Thai Chicken Pizza            | 2225         |
| The Spinach Supreme Pizza         | 918          |
| The Spinach Pesto Pizza           | 945          |
| Total                             | 21350        |

| Name                         | Total Revenue |
|------------------------------|---------------|
| The Thai Chicken Pizza       | \$43,434.25   |
| The Barbecue Chicken Pizza   | \$42,768      |
| The California Chicken Pizza | \$41,409.5    |
| The Classic Deluxe Pizza     | \$38,180.5    |
| Total                        | \$817,860.05  |