





Name	:	Yeo Ling
Matric No	:	A24CS0314
Section	:	08
Lecturer Name	:	Dr. Suriati binti sadimon
Marks	:	6/16 6/6

1. Please label the given image below:

i.		ii.	
	Ans: Screwdriver		Ans: Hard disk
iii.		iv.	
	Ans: RAM		Ans: Power supplier

2 marks

2. Describe briefly step by step (CORRECT SEQUENCE) on how to **ASSEMBLE** a computer hardware based on PC Assemble Workshop that you practice.

i.	Use the screwdriver to screw the processor (fan)
ii.	Use the screwdriver to screw the hard disk
iii.	Put the RAM in the correct way
iv.	Screw back the power supplier
v.	Put back all the cabel into the correct place
vi.	Push the cover of the PC back
vii.	Test the PC to make sure it is working switch on
viii.	Screw back the cover tightly.

4 marks

4
~~6/16~~