


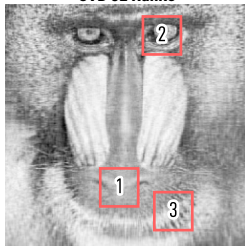
SVD 32 Ranks



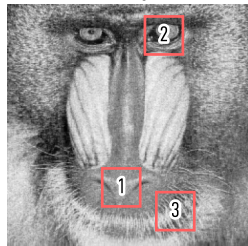
RBF 32 Components



SVD 32 Ranks



RBF 32 Components



32 Components

64 Components

Original

SVD Loss  
 $3.9 \times 10^{-3}$ RBF Loss  
 $3.4 \times 10^{-3}$ SVD Loss  
 $1.3 \times 10^{-3}$ RBF Loss  
 $1.2 \times 10^{-3}$ 

32 Components

64 Components

Original

SVD Loss  
 $3.4 \times 10^{-3}$ RBF Loss  
 $2.4 \times 10^{-3}$ SVD Loss  
 $1.6 \times 10^{-3}$ RBF Loss  
 $6.4 \times 10^{-4}$ 