


Admin



[Assessment](#)
[Construction](#)
[Audits](#)
[Tools](#)
[Settings](#)

Allocation

Characterization

From

To

11 priority levels

11 priority levels

0

Construction Highway

Construction Highway

0

Feeder Highway

Feeder Highway

0

Connection Road

Connection Road

0

Open to Public Date

Open to Public Date

0

Report Period

Report Period

1

year

You are interested

You are interested

0

Add New Assessment Year

Evaluations

Name

Allocation

Add new row

Apply Assessment

Admin Click on Apply Assessment

[illegible]

Admin Click on Approve Assessment

MYGHI

Assessment Assessment Item Auditors Admin Settings

Add New Assessment Year

Abbreviation		
Characteristics Identifier	From	To
Highway Length		
Farming Highways		
Construction Highway		
Farming Highway		
Conversion Road Order		
Cover Construction Code		
Open to Public Date		
Report Period	1	year
Type of assessment		

[Add New Assessment Year](#)

Evaluators

Name	Az2Bz-Id
Add new row	

[Save](#)

Consessionnaire Click on Submit Assessment

MYGHI

[Assessment](#)
[Considerable](#)
[Auditors](#)
[Admins](#)
[Settings](#)

Addition	
Change/Kilometer	From <input type="text"/> To <input type="text"/>
Hillway / angle	<input type="text"/>
Terracing Highway	<input type="text"/>
Construction Highway	<input type="text"/>
Furrowing Highway	<input type="text"/>
Excavation Road Pad	<input type="text"/>
Crook Construction Code	<input type="text"/>
Open to Public Date	<input type="text"/>
Report Period	<input type="text"/> year
Type of assessment	<input type="text"/>

Add New Assessment Year

Evaluations

Name	Acquaint
Add new row	

[Save](#)

Auditor Click on Submit Score

MYGHI

[Dashboard](#)
[Conceptor Role](#)
[Auditors](#)
[Admins](#)
[Settings](#)

Add or edit all	
Change/Kilometer	From To
Highway Length	
Tarmack Highway	0
Construction Highway	0
Paving Highway	0
Overseas Fee - Road Rate	
Cost - Construction Road	
Open to Public Date	
Report Period	1 year
Year of assessment	

[Add New Assessment Type](#)


Evaluations

Items	Assessment
Add new row	

[Done](#)

Powered by Winmate Technology Malaysia Sdn Bhd.

Concesionaire



Assessment

Compendium

Audits

Admin

Settings

Administration

Characterization

Highway Length

Planning Highway

Construction Highway

Finishing Highway

Crews/Item Stock Date

Costs/Completion Date

Open to Public Date

Report Period

Year of assessment

From

To

0

0

0

0

1

Year

Add New Assessment Year

Evaluations

Items

Assessors

Add new row

Apply Assessment

Conssioniare Click on Apply Assessment

MYGHI

[Assessment](#)
[Compendium](#)
[Activities](#)
[Modules](#)
[Settings](#)

Administration	
Characterization	From To
Legacy single	
Farming Methods	D
Construction Highway	B
Farming Highway	D
Crescent River Road Rule	
Cost Construction Unit	
Open to Public Date	
Report Period	1 Year
Year of construction	
<button>Add New Assessment Item</button>	

Evaluations

Items	Acquired
<button>Add new row</button>	

Admin Click on Approve Assessment

MYGHI

Assessment Auditors Information Settings

Altimeter		
Change/diameter	From	To
Height length		
Turning Highway	<input type="text"/>	
Construction Highway	<input type="text"/>	
Paving Highway	<input type="text"/>	
Cross-section Road Data	<input type="text"/>	
Cost - Completion Date	<input type="text"/>	
Open to Public Date	<input type="text"/>	
Report Period	1	year
Variety of systems	<input type="text"/>	

[Add New Assessment Year](#)

Evaluators

Name	Action
	Add new row

[Done](#)
[Store as Draft](#)
[Submit Assessment](#)
[Start Calculation](#)

Consessionnaire Click on Submit Assessment

MYGHI

[Assessment](#)
[Concessions](#)
[Auctions](#)
[Admin](#)
[Settings](#)

Address
 Change Kilometer
 Highway length
 Starting Mileage
 Construction Highway
 Paving Highway
 Conversion Start Date
 Local Completion Date
 Open to Public Date
 Report Interval
 Unit of Assessment

From To

 Year

Add New Assessment Type

Evaluations

Bidder	Auctioneer
Add new row	

Add

Auditor Click on Submit Score

MYGHI

Assessment Assessment Auditors Admin Settings

Add New Assessment Year

Addressation		
Change Addresser	From	To
Lighting Length		
Fencing Mileage	0	
Construction Highway	0	
Fencing Highway	0	
Construction Road		
Cover Construction		
Open to Public Date		
Region Period	1	year
You left assessment		

Evaluations


History	Auditor
Add new row	

Save

Auditor

[illegible]

Admin/Conssioniare Click on Apply Assessment


MYGHI

[Dashboard](#)
[Conceder date](#)
[Audits](#)
[Fiches](#)
[Settings](#)

Add criterion

Char (page) criterion

From
To

Highway length

Forming highway
0

Construction highway
0

Forming highway
0

Construction Speed Rule

Color, completion date

Open to Public Date

Report Period
1Year

Year of construction

Add new Assessment Type

Evaluators

Names
Appraisal

Add new one

Admin Click on Approve Assessment

MYGHI

Assessment Auctions Additions Settings

Add New Assessment Year

Abbreviation		
Change Kickstarter	From	To
Duration / length		
Funding Methods		
Construction Highway		
Fairing Highway		
Cumulative Seed Fund		
Cost: Competition Date		
Open to Public Date		
Report Period	1	year
You're assessing:		

[Add New Assessment Year](#)

Evaluations

Name	Auction
Add new row	

Consessionnaire Click on Submit Assessment

[illegible]

Auditor Click on Submit Score

[illegible]