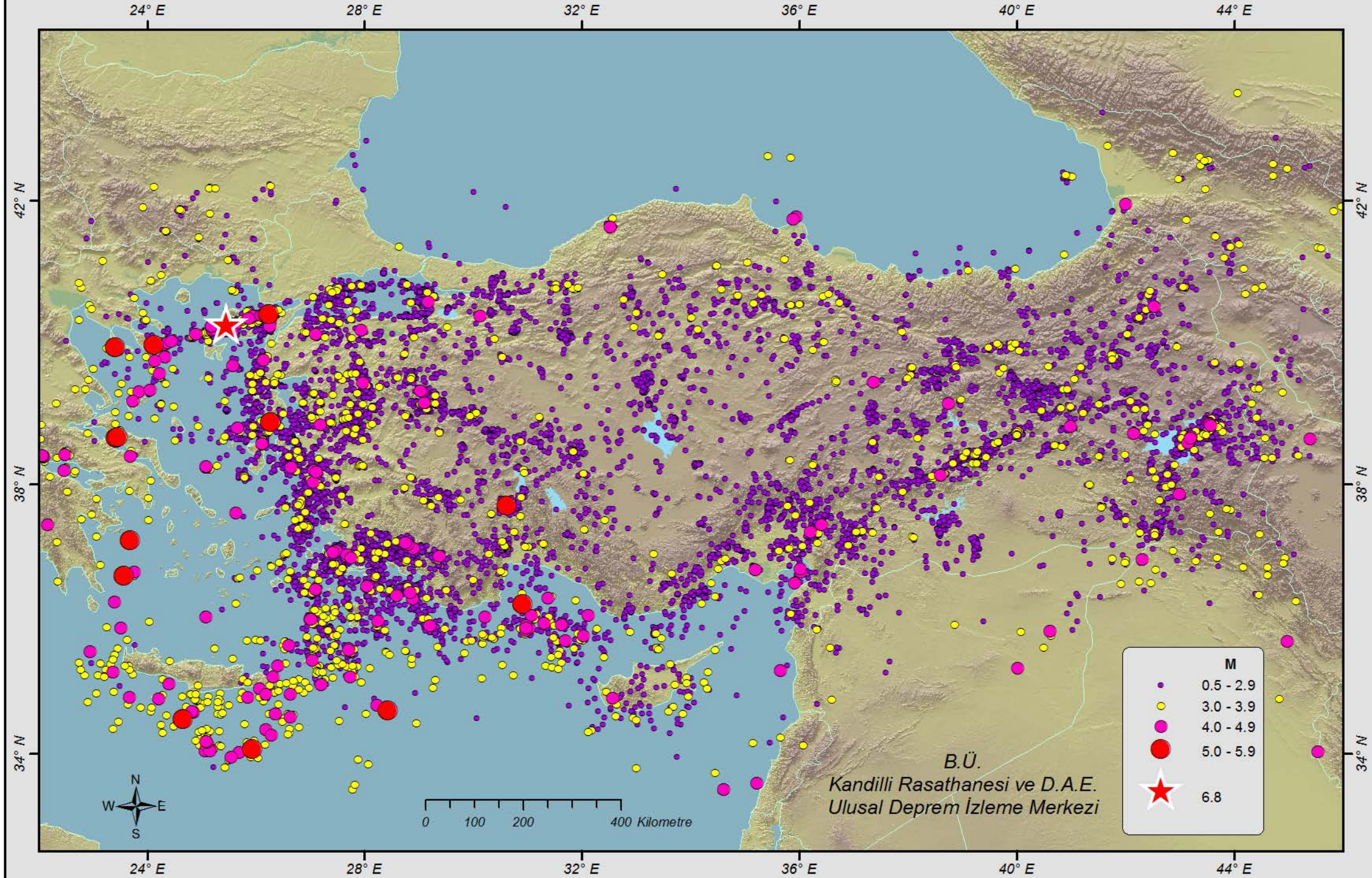


# 2014 YILI TÜRKİYE VE YAKIN ÇEVRESİ DEPREM ETKİNLİĞİ (Toplam : 14830 Adet)





# 2014 YILI TÜRKİYE ve YAKIN ÇEVRESİ DEPREM ETKİNLİĞİ

AYLAR	GÜN SAYISI	OLAN DEPREM SAYISI $M > 0.5$	ORTALAMA ADET/GÜN
OCAK	31	1102	36
ŞUBAT	28	1026	37
MART	31	1128	36
NİSAN	30	1092	36
MAYIS	31	1919	62
HAZİRAN	30	1290	43
TEMMUZ	31	1148	37
AĞUSTOS	31	1447	47
EYLÜL	30	1090	36
EKİM	31	1055	34
KASIM	30	1225	41
ARALIK	31	1308	42

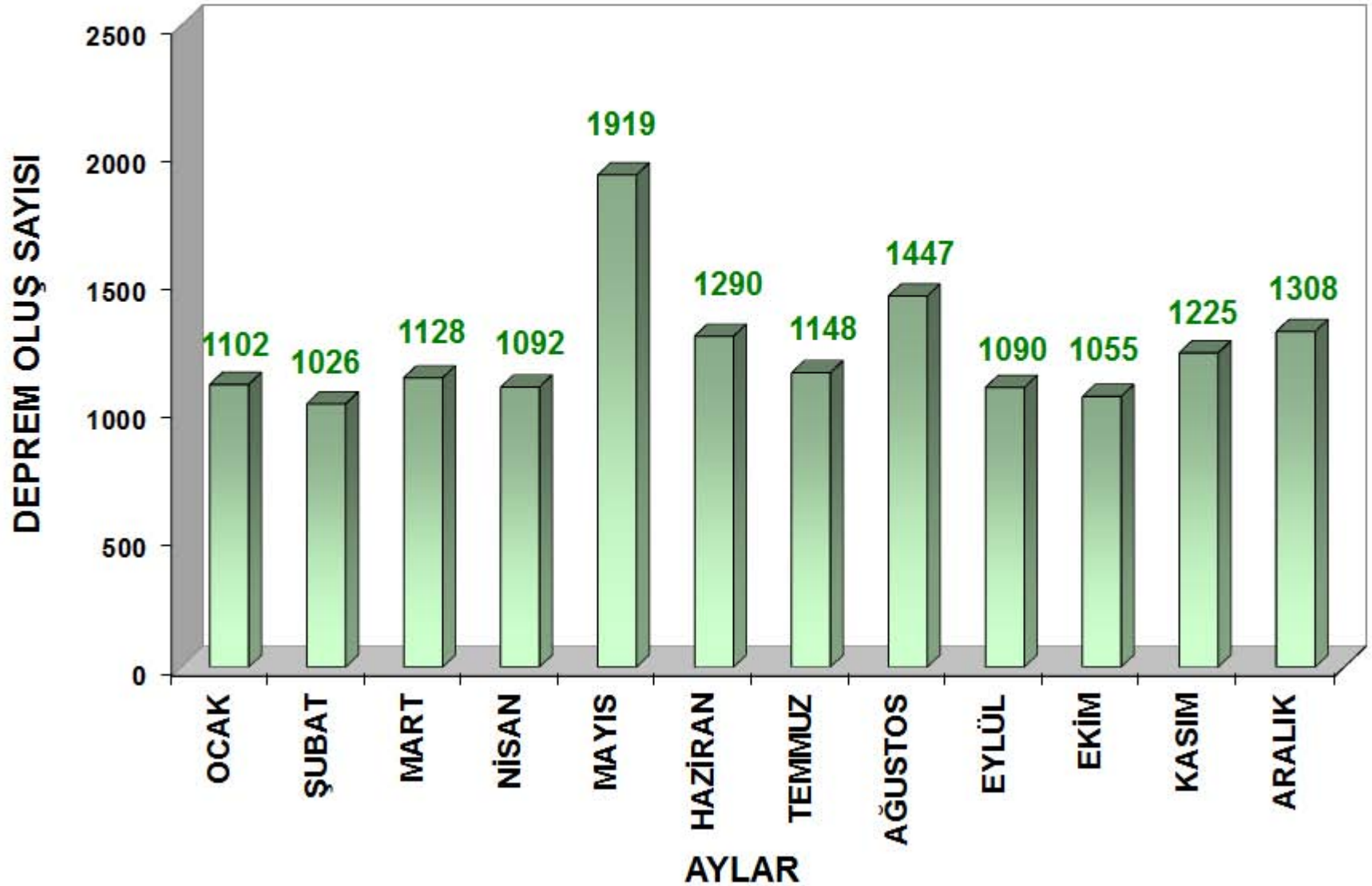
$M > 0.5$

YILLIK	TOPLAM GÜN	TOPLAM YILLIK OLAN DEPREM	YILLIK ORT. ADET/GÜN
	365	14830	41

$M \geq 0.5$ ve $M \leq 1.9$ ADET	$M \geq 2.0$ ve $M \leq 2.9$ ADET	$M \geq 3.0$ ve $M \leq 3.9$ ADET	$M \geq 4.0$ ve $M \leq 4.9$ ADET	$M \geq 5.0$ ve $M \leq 5.9$ ADET	$M \geq 6.0$ ve $M \leq 6.9$ ADET	$M \geq 7.0$ ve $M \leq 7.9$ ADET	AYLIK TOPLAM
392	618	85	7	—	—	—	1102
362	599	61	4	—	—	—	1026
365	659	94	10	—	—	—	1128
380	606	96	8	2	—	—	1092
747	937	199	34	1	1	—	1919
479	687	108	14	2	—	—	1290
335	686	110	17	—	—	—	1148
511	805	114	14	3	—	—	1447
348	631	93	17	1	—	—	1090
432	531	75	17	—	—	—	1055
431	661	121	10	2	—	—	1225
448	740	108	10	2	—	—	1308

5230	8160	1264	162	13	1	0	176
$M \geq 0.5$ ve $M \leq 1.9$ ADET	$M \geq 2.0$ ve $M \leq 2.9$ ADET	$M \geq 3.0$ ve $M \leq 3.9$ ADET	$M \geq 4.0$ ve $M \leq 4.9$ ADET	$M \geq 5.0$ ve $M \leq 5.9$ ADET	$M \geq 6.0$ ve $M \leq 6.9$ ADET	$M \geq 7.0$ ve $M \leq 7.9$ ADET	$M \geq 4.0$ ve $M \leq 7.9$ ADET

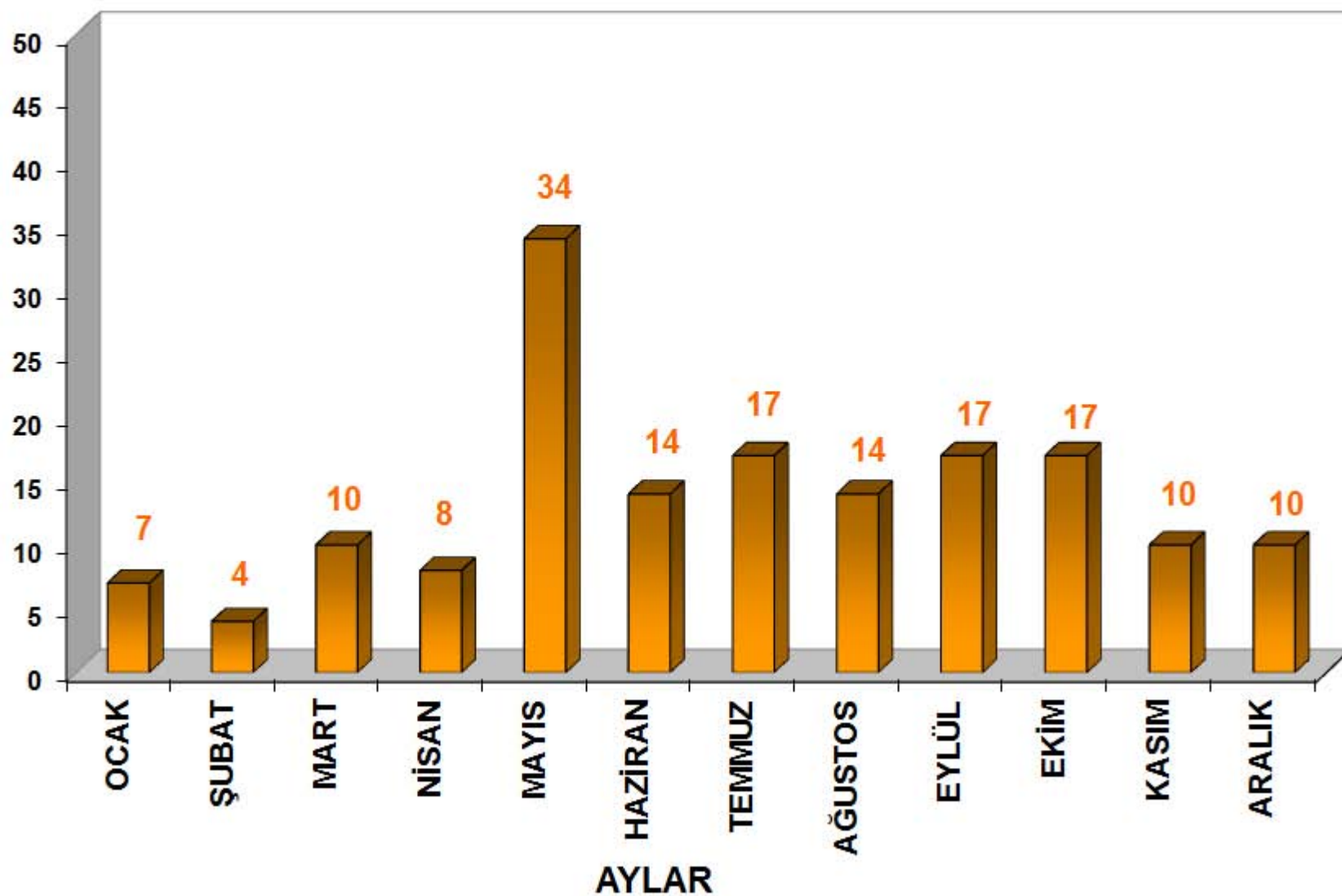
## 2014 YILI TÜRKİYE ve YAKINÇEVRESİ DEPREM ETKİNLİĞİ ( $M \geq 0.5$ )



# 2014 YILI TÜRKİYE ve YAKIN ÇEVRESİ DEPREM ETKİNLİĞİ

(  $M \geq 4.0$  -  $M < 5.0$  )

DEPREM OLUŞ SAYISI  
(  $M \geq 4.0$  -  $M < 5.0$  )



# 2014 YILI TÜRKİYE ve YAKIN ÇEVRESİ DEPREM ETKİNLİĞİ ( $M \geq 5.0$ - $M < 6.0$ )

