






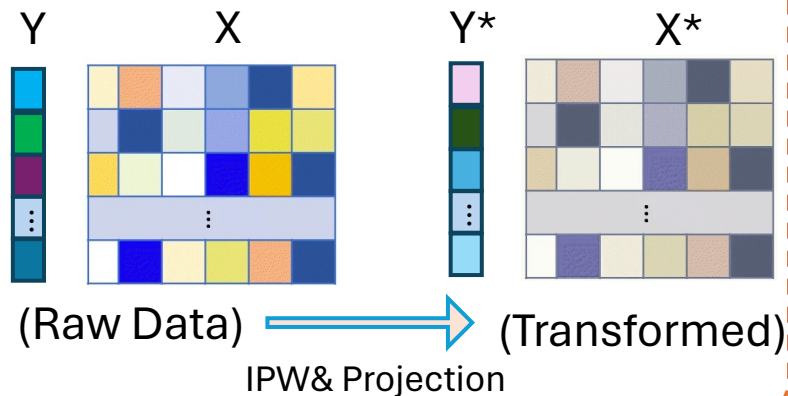
## Step 1: Model missingness

Post-discharge	Month 1	Month 2	Month 3	Month 4	Month 5	Month 6
	8	30	6	0	2	Dropout
	4	30	30	30	30	30
	9	30	19			Dropout
	0	0	28	29	30	29
	18	30	30	21		Dropout

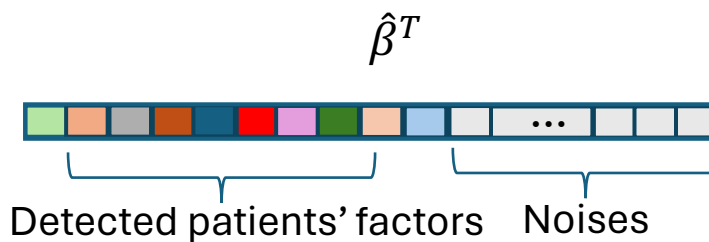
JLNet

Observation indicator  $\hat{\pi}$   
( $R = 1 | \text{All observed factors}$ )

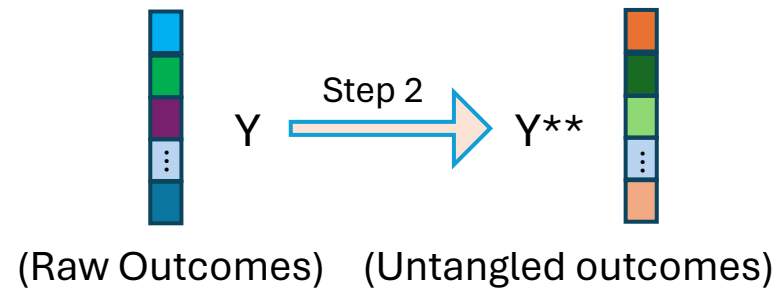
## Step 2: Untangle patient-level effects



Learning



## Step 3: Decipher facility-level clusters



WLS

SGMM

