

# Web UI Design Guidelines

Note: Please do not change any of the primary, secondary colors, color themes, typography or font type

## Color Scheme


Primary Color:

#2196F3



Secondary Color:

#E3F2FD



Ok Button Color:

#26A69A



Action Button Color:

#FFA726



Cancel Button Color:

#EF5350



Status Chip

Completed:

#43A047



Status Chip

Uncompleted:

#E53935

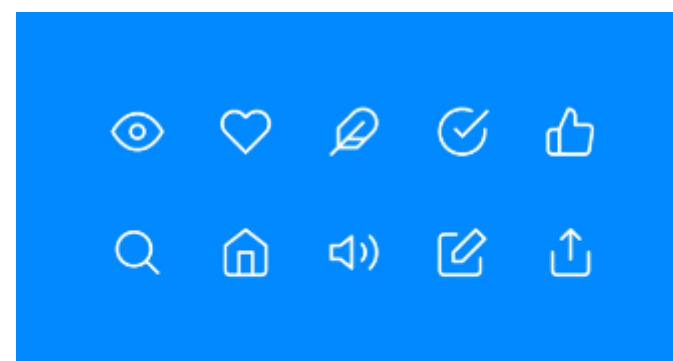


Status Chip Pending:

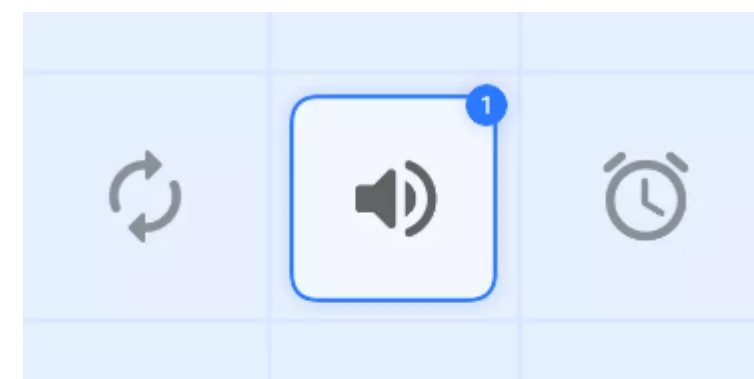
#FB8C00



## Icons Pack



**Feather - Simply beautiful open source icons**  
Feather is a collection of simply beautiful open source icons. Each icon is designed on a 24x24 grid with an emphasis on simplicity, consistency and readability.  
[feathericons.com](https://feathericons.com)



**Material Icons**  
Get Material Icons  
Material Design

## Buttons



Primary Color

Action Button Color

Ok Button Color

Cancel Button Color

Note: Refer to SLS-M00-Core's Web UI Design Wiki Page for codes

## Chips



Note: Refer to SLS-M00-Core's Web UI Design Wiki Page for codes

## Breadcrumbs

Each page needs to have a breadcrumb and a divider below the breadcrumb, when you create a new page, remember to have a breadcrumb for the user to navigate back. Do refer to each sample views **BreadCrumb.js** for more information.

## Navigation & Side Bar

For the navigation top bar and side bar, refer to layouts > DashboardLayout ONLY. To edit the top bar, refer to TopBar.js To add more new navigation links to the fixed side bar refer to NavBar > index.js

The web design template is found in the CoreApp.Web folder on Github  
<https://github.com/UGS-CS/SLS-M00-Core/wiki/Web-UI-Design>