



## Transaction Analysis

Product Category

All

Product Subcategory

All



61K

Transactions



214K

Quantity



\$73M

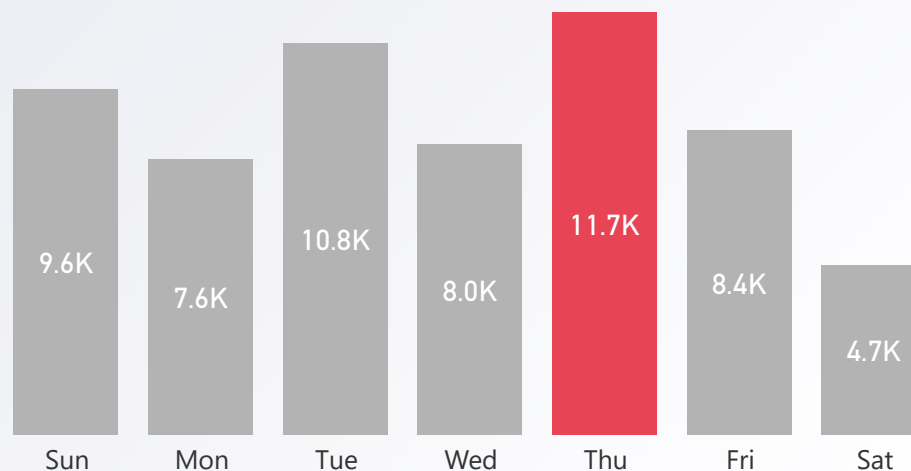
Net Sales



\$48M

Gross Profit

### Weekday Transactions



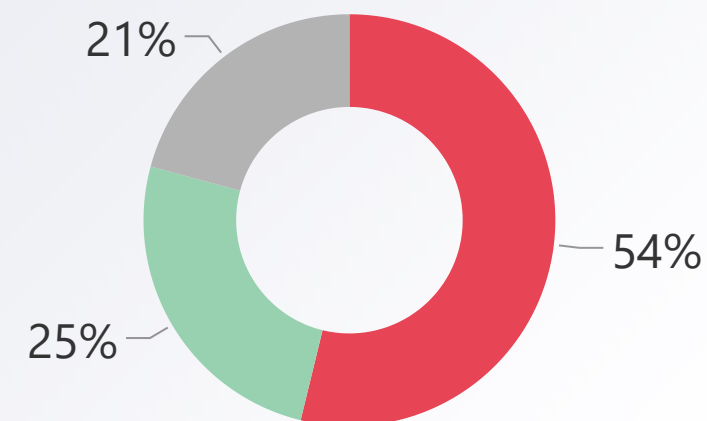
Weekday

Monthly

Quarterly

Yearly

### Customer Transactions Activity



● High ● Moderate ● Light



## Transaction Analysis

Product Category

All

Product Subcategory

All



61K

Transactions



214K

Quantity



\$73M

Net Sales



\$48M

Gross Profit

### Monthly Transactions



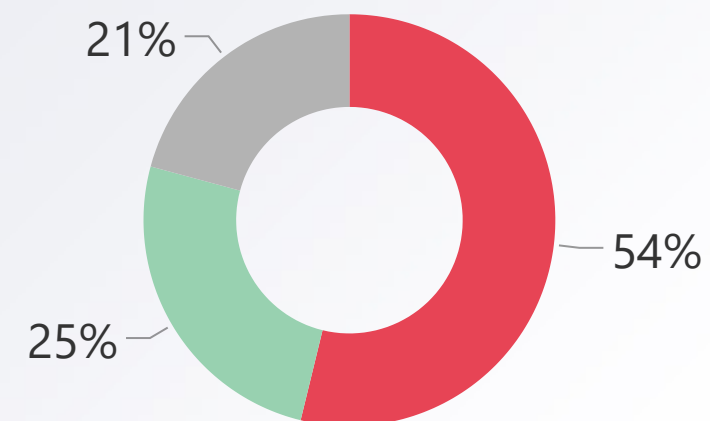
Weekday

Monthly

Quarterly

Yearly

### Customer Transactions Activity



● High ● Moderate ● Light



## Transaction Analysis

Product Category



All



Product Subcategory



All



61K

Transactions



214K

Quantity



\$73M

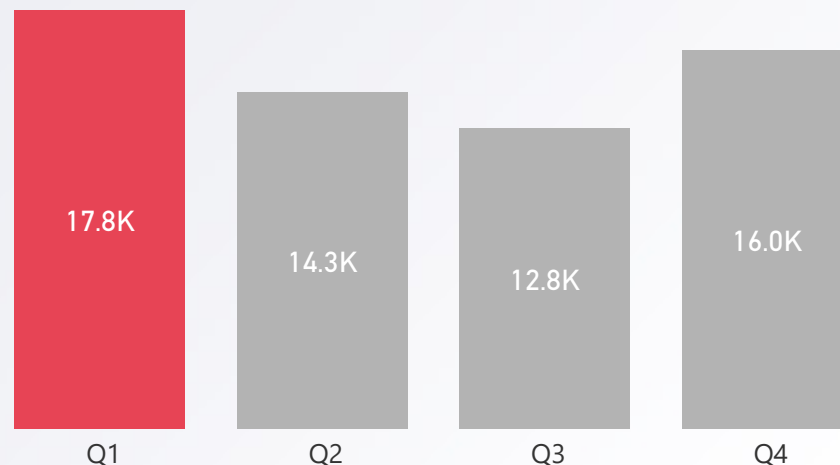
Net Sales



\$48M

Gross Profit

### Quarterly Transactions



Q1

Q2

Q3

Q4

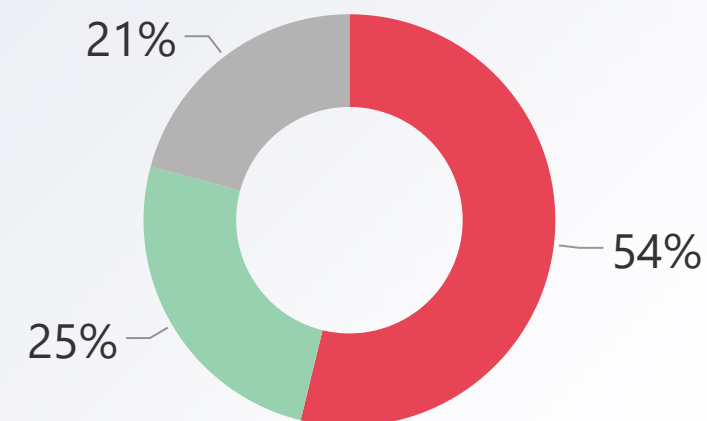
Weekday

Monthly

Quarterly

Yearly

### Customer Transactions Activity



High Moderate Light



## Transaction Analysis

Product Category

All

Product Subcategory

All



61K

Transactions



214K

Quantity



\$73M

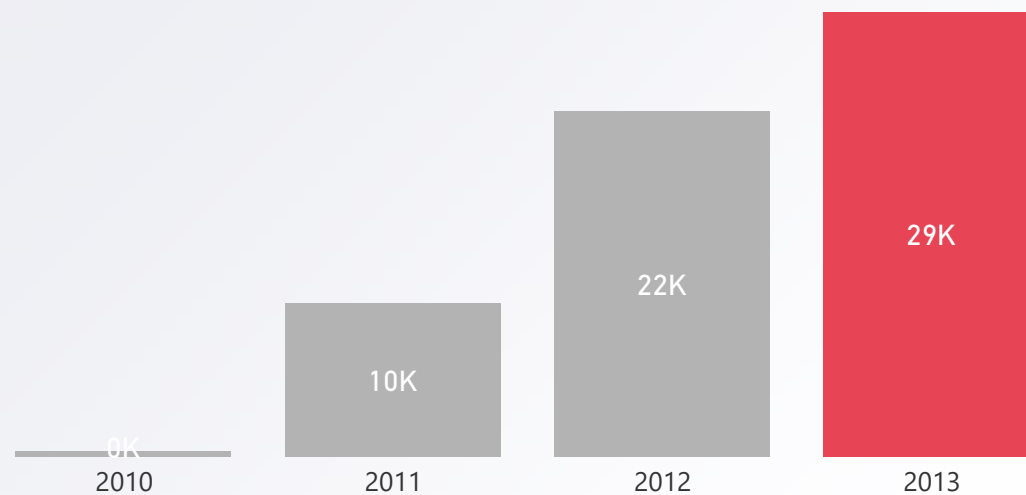
Net Sales



\$48M

Gross Profit

### Yearly Transactions



Weekday

Monthly

Quarterly

Yearly

### Customer Transactions Activity

