

Date

1/5/2024

10/20/2024

Product Name

All

Type

All

Customer Name

All

Clear All

\$46.9K

Total Revenue


1000

Total Quantity

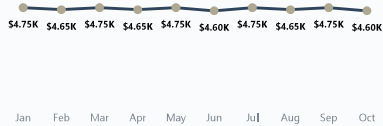
50

Transactions

Quarterly Revenue

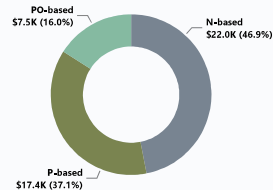


Monthly Revenue

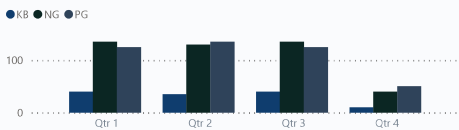


Products

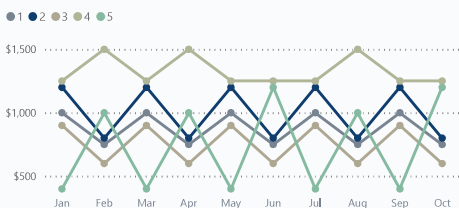
Revenue Distribution by Product Type



Quarterly Product Quantity Distribution

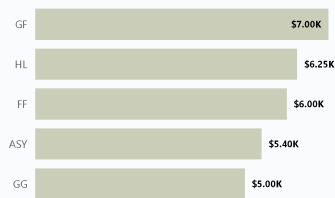


Product Revenue by Month

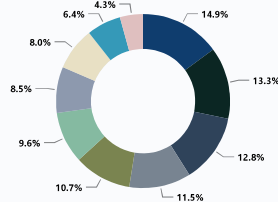


Customers

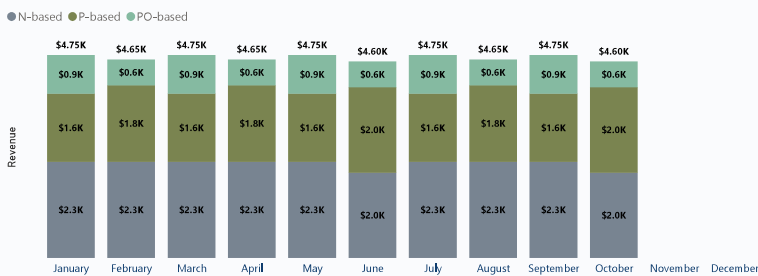
Top 5 Customers by Revenue



Revenue Distribution by Customer



Monthly Revenue Distribution by Customer



All Products

5

Product ID	Name	Type	Unit Price
1	NG	N-based	50
2	PG	P-based	40
3	KB	PO-based	60
4	NG	N-based	50
5	PG	P-based	40

All Customers

10

Customer ID	Name
101	GG
102	FF
103	AS
104	HL
105	GA
106	SF
107	FFs
108	NB
109	GF
110	ASY
111	GG
112	FF

All Transactions

50

Transaction ID	Customer ID	Product ID	Quantity	Total Price
1	101	1	20	\$1,000
2	102	2	30	\$1,200
3	103	3	15	\$900
4	104	4	25	\$1,250
5	105	5	10	\$400
6	106	1	15	\$750
7	107	2	20	\$800
8	108	3	10	\$600
9	109	4	30	\$1,500
10	110	5	25	\$1,000
11	111	1	20	\$1,000
12	112	2	30	\$1,200
13	113	3	15	\$900
14	114	4	25	\$1,250
15	115	5	10	\$400
16	116	1	15	\$750
17	117	2	20	\$800
18	118	3	10	\$600
19	119	4	30	\$1,500
20	120	5	25	\$1,000
Total			1000	\$46,900