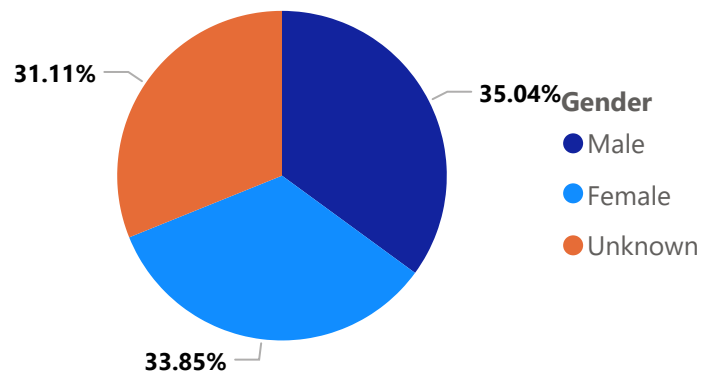
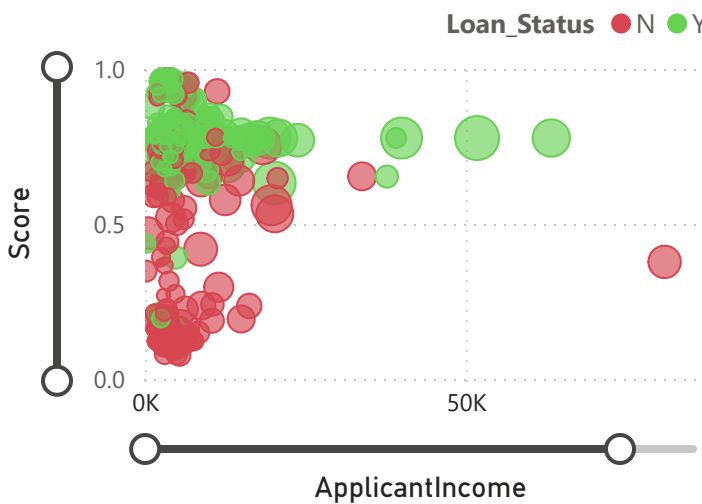


Taux d'acceptation par genre

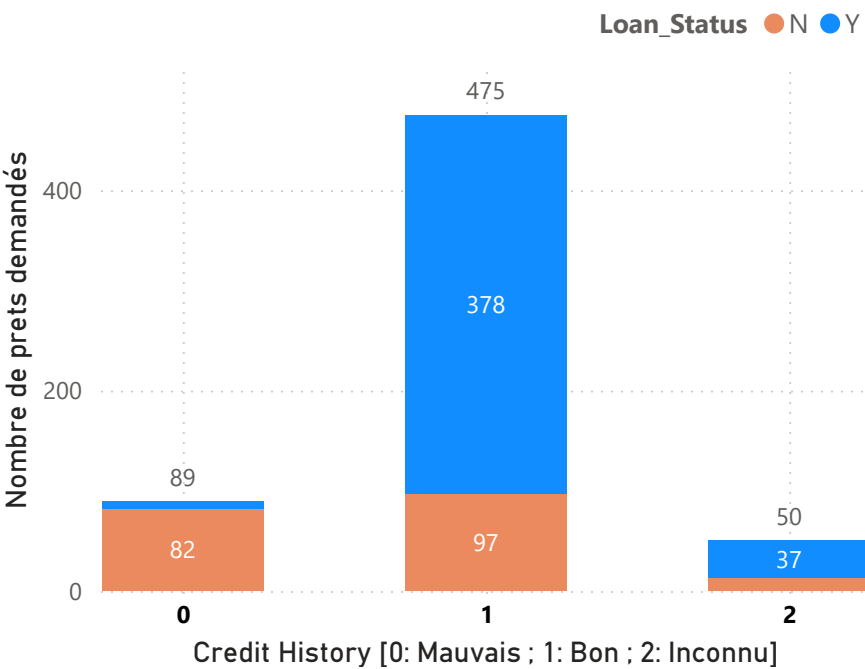


Relation entre revenus et probabilité d'acceptation



Loan_ID	Gender	Married	Dependents	Education	Property_Area	Credit_History	Score	Risk_Level	Loan_Recommendation
LP001114	Male	No	0	Graduate	Urban	1	0.76	Faible	Approuver
LP001116	Male	No	0	Not Graduate	Semiurban	1	0.80	Faible	Approuver
LP001119	Male	No	0	Graduate	Urban	1	0.78	Faible	Approuver
LP001120	Male	No	0	Graduate	Urban	1	0.78	Faible	Approuver
LP001123	Male	Yes	0	Graduate	Urban	2	0.96	Faible	Approuver
LP001131	Male	Yes	0	Graduate	Semiurban	1	0.80	Faible	Approuver
LP001136	Male	Yes	0	Not Graduate	Urban	1	0.74	Faible	Approuver
LP001137	Female	No	0	Graduate	Urban	1	0.77	Faible	Approuver
LP001138	Male	Yes	1	Graduate	Urban	1	0.79	Faible	Approuver
LP001144	Male	Yes	0	Graduate	Urban	1	0.78	Faible	Approuver
LP001146	Female	Yes	0	Graduate	Urban	0	0.13	Élevé	Refuser
LP001151	Female	No	0	Graduate	Semiurban	1	0.79	Faible	Approuver
LP001155	Female	Yes	0	Not Graduate	Semiurban	1	0.83	Faible	Approuver

Influence de Credit\_History sur la décision d'acceptation du pret



Impact de l'éducation sur la recommandation du pret

