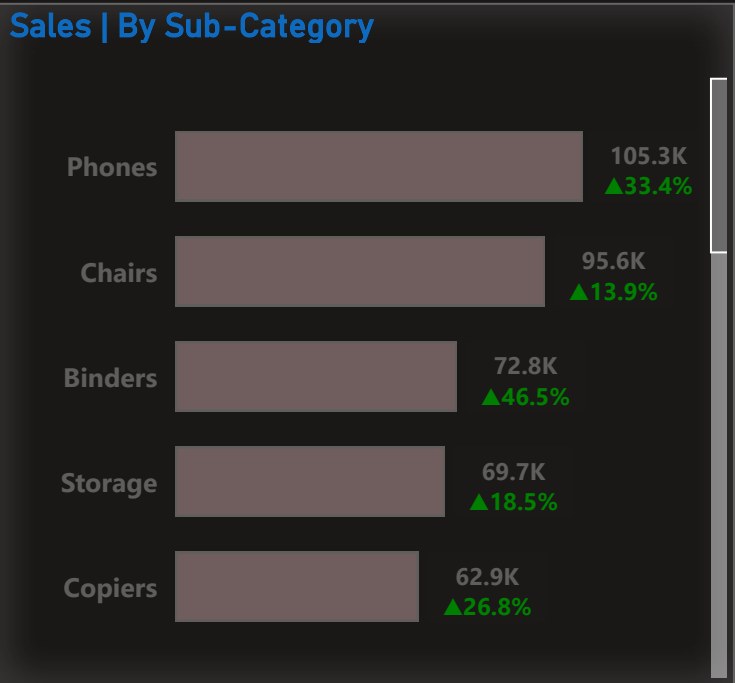
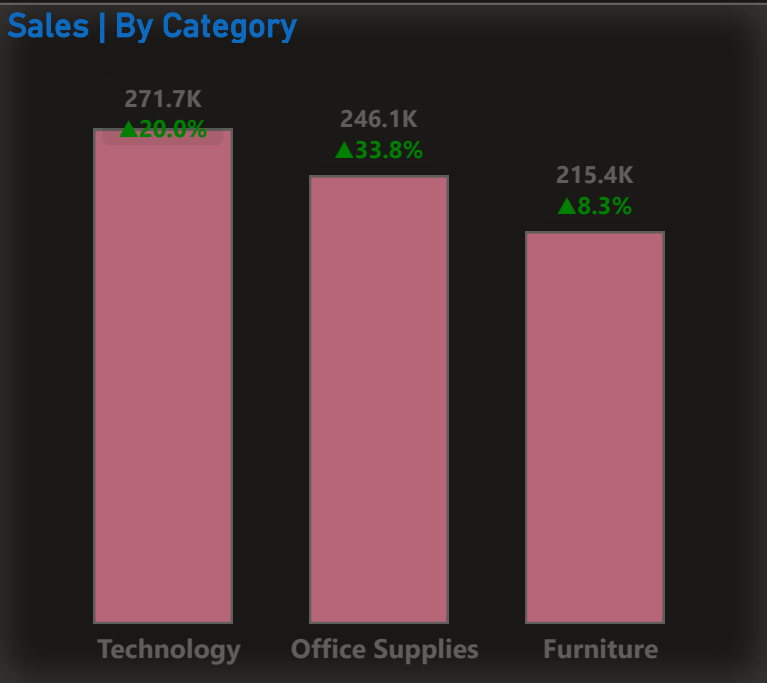
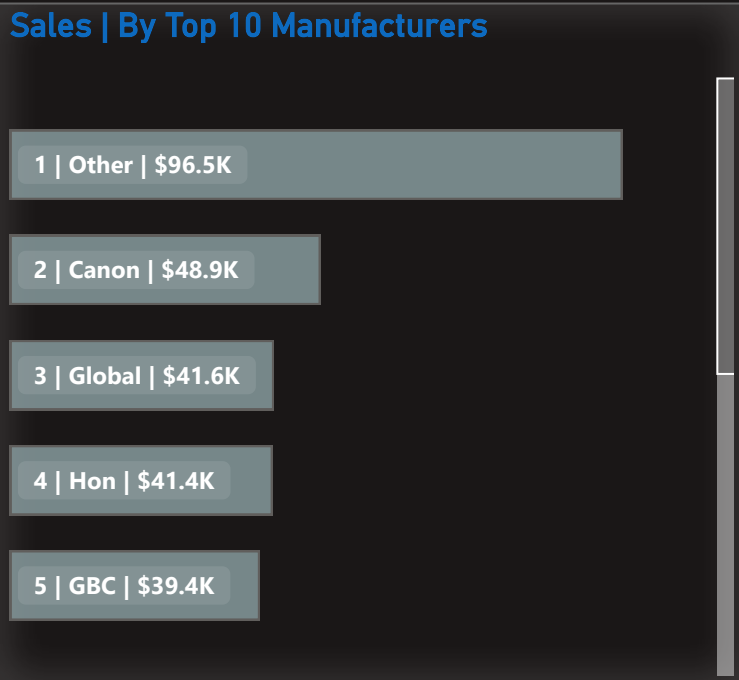
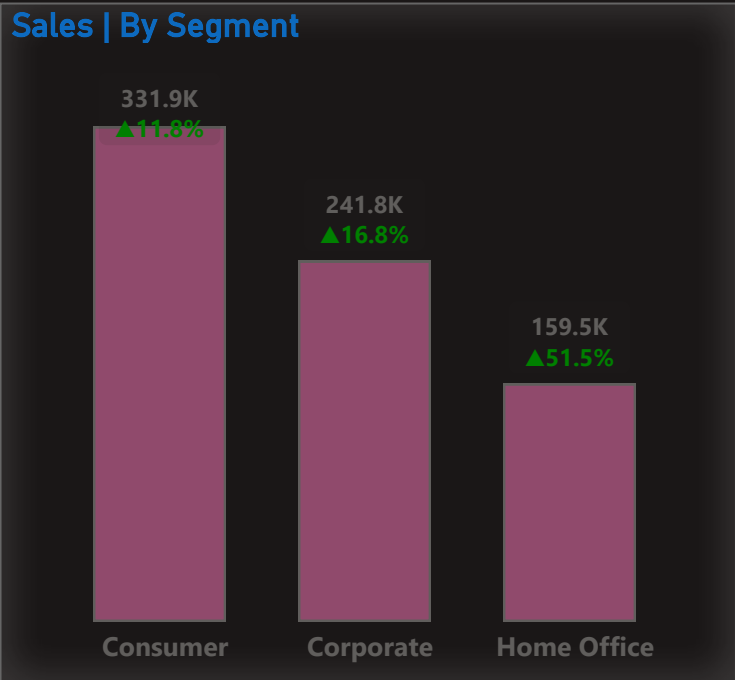
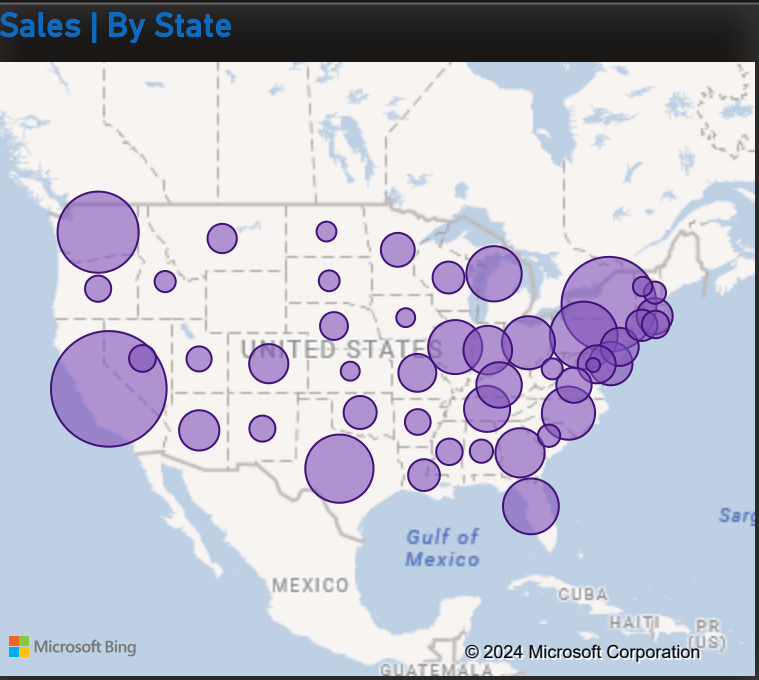


# Superstore Dashboard

01-01-2022 31-12-2022

Sales Profit Orders



# Order Details

01-01-2019

31-12-2022

SALES

\$2,297.2K

PROFIT RATIO

12.5%

QUANTITY

37,873

Order Id	Order Date	Ship Date	Customer	Segment	Region	State	City	Quantity	Sales	Profit	Profit Margin
US-2020-145317	18-03-2019	23-03-2019	Sean Miller	Home Office	South	Florida	Jacksonville	25	\$23,661.23	-1,790	-7.6%
US-2022-118689	10-02-2021	10-09-2021	Tamara Chand	Corporate	Central	Indiana	Lafayette	18	\$18,336.74	8,763	47.8%
US-2023-140151	23-03-2022	25-03-2022	Raymond Buch	Consumer	West	Washington	Seattle	9	\$14,052.48	6,735	47.9%
US-2023-127180	22-10-2022	24-10-2022	Tom Ashbrook	Home Office	East	New York	New York City	18	\$13,716.46	4,598	33.5%
US-2020-139892	09-08-2019	09-12-2019	Becky Martin	Consumer	Central	Texas	San Antonio	37	\$10,539.90	-1,879	-17.8%
US-2023-166709	17-11-2022	22-11-2022	Hunter Lopez	Consumer	East	Delaware	Newark	3	\$10,499.97	5,040	48.0%
US-2020-116904	23-09-2019	28-09-2019	Sanjit Chand	Consumer	Central	Minnesota	Minneapolis	17	\$9,900.19	4,668	47.2%
US-2022-117121	17-12-2021	21-12-2021	Adrian Barton	Consumer	Central	Michigan	Detroit	13	\$9,892.74	4,946	50.0%
US-2022-107440	16-04-2021	20-04-2021	Bill Shonely	Corporate	East	New Jersey	Lakewood	14	\$9,135.19	2,381	26.1%
US-2022-158841	02-02-2021	02-04-2021	Sanjit Engle	Consumer	South	Virginia	Arlington	20	\$8,805.04	2,825	32.1%
US-2022-143714	23-05-2021	27-05-2021	Christopher Conant	Consumer	East	Pennsylvania	Philadelphia	10	\$8,539.02	1,096	12.8%
US-2020-143917	25-07-2019	27-07-2019	Ken Lonsdale	Consumer	West	California	San Francisco	17	\$8,319.29	377	4.5%
US-2023-168116	11-04-2022	11-04-2022	Grant Thornton	Corporate	South	North Carolina	Burlington	6	\$8,167.42	-3,825	-46.8%
US-2021-126977	17-09-2020	23-09-2020	Peter Fuller	Consumer	East	New York	New York City	40	\$7,678.23	543	7.1%
US-2023-100111	20-09-2022	26-09-2022	Seth Vernon	Consumer	East	New York	New York City	52	\$7,359.92	1,572	21.4%
US-2020-145541	14-12-2019	21-12-2019	Tom Boeckenhauer	Consumer	East	New York	New York City	4	\$6,999.96	2,240	32.0%
US-2021-145352	16-03-2020	22-03-2020	Christopher Martinez	Consumer	South	Georgia	Atlanta	12	\$6,412.77	3,192	49.8%
US-2020-128209	17-11-2019	22-11-2019	Greg Tran	Consumer	East	New York	Buffalo	13	\$6,160.62	677	11.0%
US-2022-143819	03-01-2021	03-05-2021	Karen Daniels	Consumer	East	New York	Yonkers	18	\$6,125.82	2,253	36.8%
US-2021-114811	11-08-2020	11-08-2020	Keith Dawkins	Corporate	East	New York	New York City	16	\$5,850.51	2,510	42.9%
US-2023-138289	16-01-2022	18-01-2022	Andy Reiter	Consumer	Central	Michigan	Jackson	14	\$5,802.70	2,602	44.8%
US-2020-106992	19-09-2019	21-09-2019	Sean Braxton	Corporate	Central	Texas	Houston	10	\$5,579.94	-762	-13.7%
US-2022-140158	10-04-2021	10-08-2021	Daniel Raglin	Home Office	East	Rhode Island	Providence	13	\$5,549.41	2,641	47.6%
US-2023-143112	10-05-2022	10-09-2022	Todd Sumrall	Corporate	East	New York	New York City	10	\$5,509.14	1,398	25.4%
US-2023-135909	13-10-2022	20-10-2022	Jane Waco	Corporate	West	California	Sacramento	13	\$5,325.88	1,938	36.4%
US-2023-149881	04-01-2022	04-03-2022	Nick Crebassa	Corporate	West	California	San Francisco	10	\$5,282.65	445	8.4%
US-2022-108196	25-11-2021	12-02-2021	Cindy Stewart	Consumer	East	Ohio	Lancaster	10	\$5,016.55	-6,892	-137.4%
US-2022-136301	13-03-2021	15-03-2021	Edward Hooks	Corporate	West	California	San Francisco	5	\$4,940.87	204	4.1%
US-2021-128587	24-12-2020	30-12-2020	Harry Marie	Corporate	Central	Missouri	Springfield	9	\$4,909.61	2,307	47.0%
US-2022-128818	05-07-2021	05-11-2021	Caroline Jumper	Consumer	East	New York	New York City	32	\$4,835.98	1,322	27.3%