



SALES DASHBOARD

SUPERMARKET SHOP

SALE TYPE

All

PAYMENT MODE

Cash

Online

TOTAL PRODUCTS

44

Year

☐ 2021

☐ 2022

TOTAL SALES

202K



TOTAL PROFIT

34K



PROFIT %

20%



TOP PRODUCT

71 Ft
12K



TOP CATEGORY

53K



Month N...

☐ Jan

☐ Feb

☐ Mar

☐ Apr

☐ May

☐ Jun

☐ Jul

☐ Aug

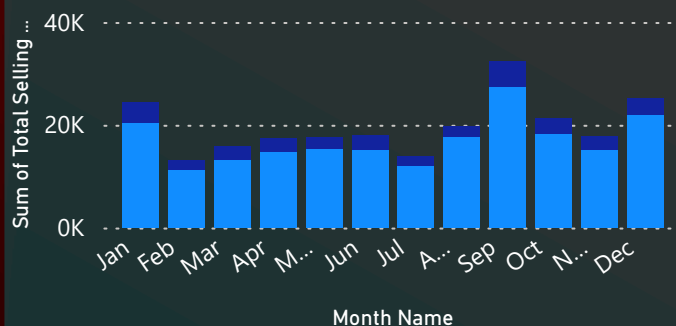
☐ Sep

☐ Oct

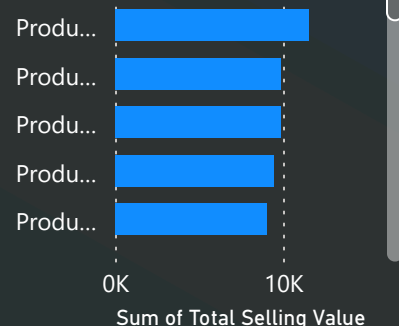


MONTHLY

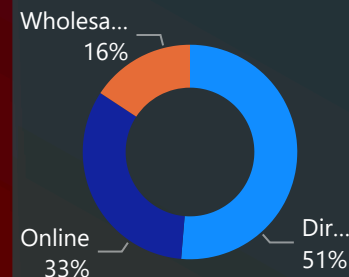
Sum of Total Selling Value Profit



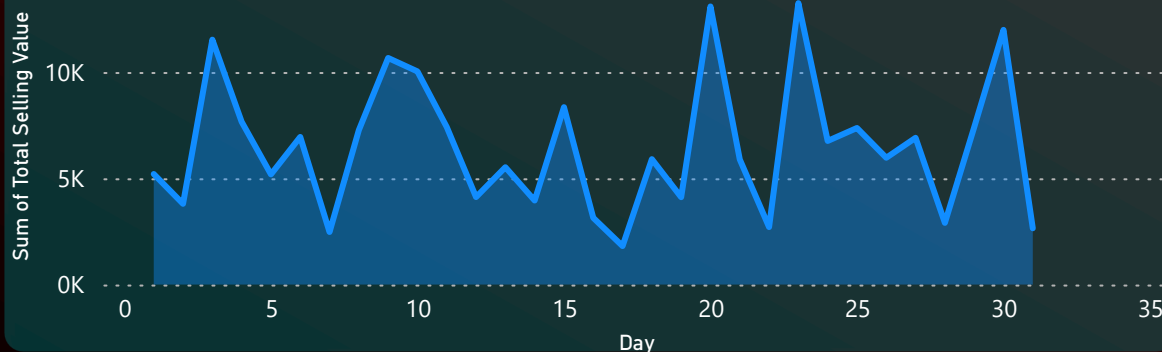
PRODUCT



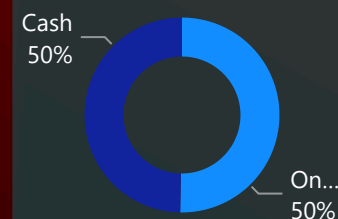
SALES TYPE



DAILY



PAYMENT MODE



CATEGORY

