

Credit Card Transaction Report

REVENUE

55M

TOTAL
INTEREST

8M


AMOUNT

45M

COUNT

656K

Card_Category	Sum of Revenue	Sum of Total_Trans_Amt	Sum of Interest_Earned
Blue	46139398	36957875	6495888
Silver	5586332	4586746	812081
Gold	2454072	2024078	373784
Platinum	1135608	953314	161629
Total	55315410	44522013	7843382



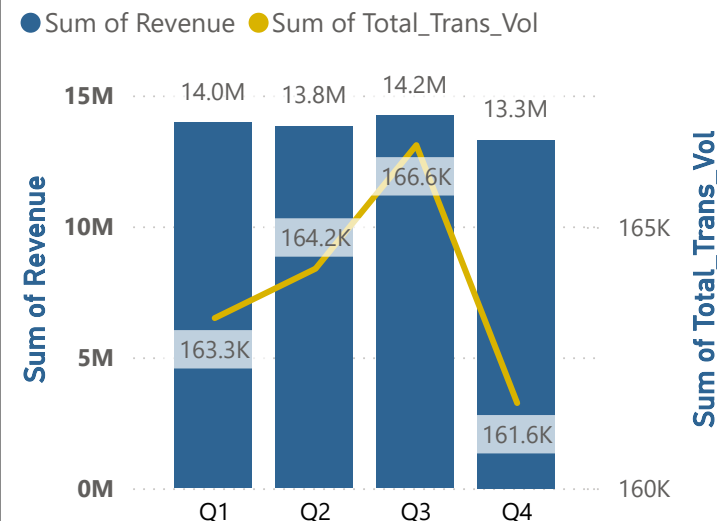
Week_Start_Date

All

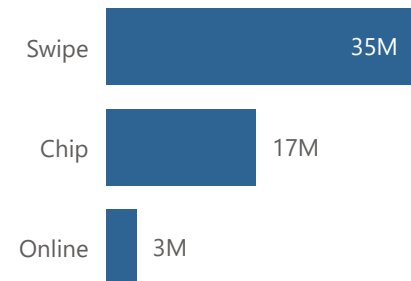
F M

Silver Blue Gold Platin...

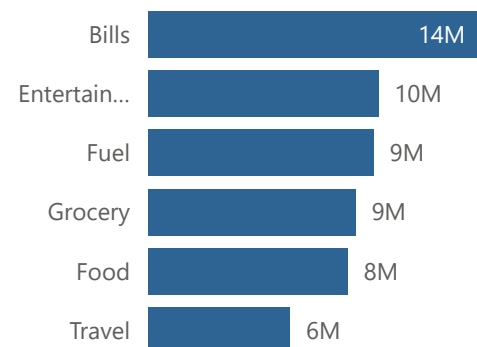
QTR Revenue and Total_Trans count



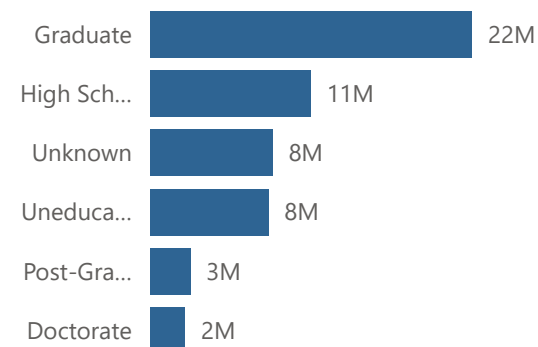
Revenue by Chip



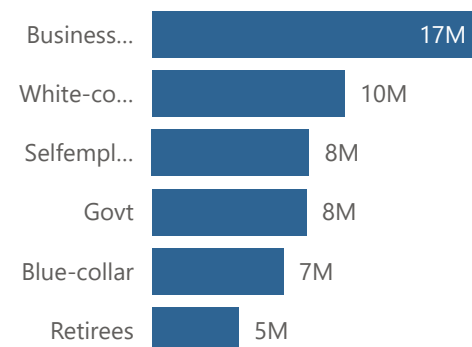
Revenue by Exp Type



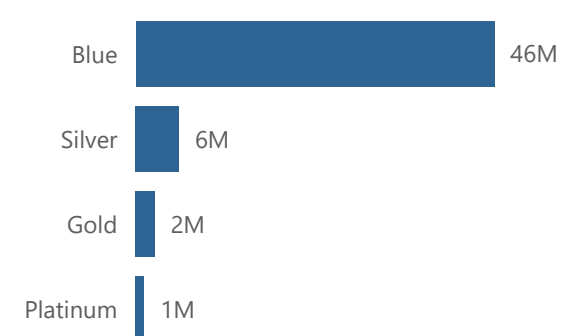
Revenue by Education Level



Revenue by Customer job



Revenue by Card Category



Credit Card Customer Report

REVENUE

55M

TOTAL INTEREST

8M

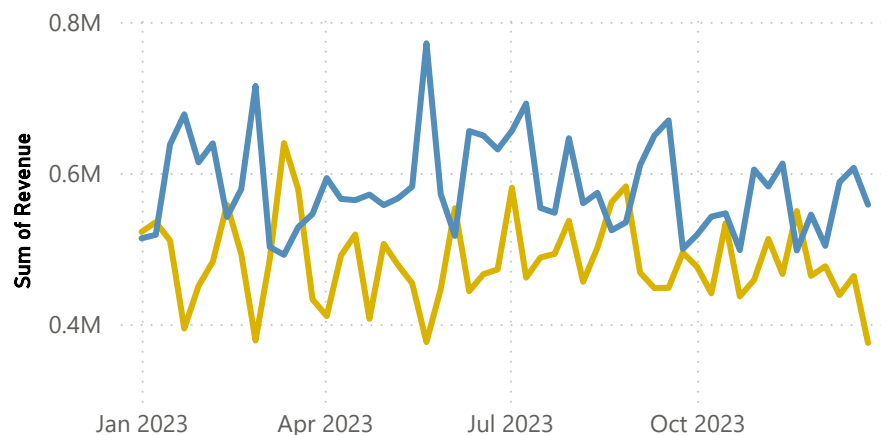
Income

576M

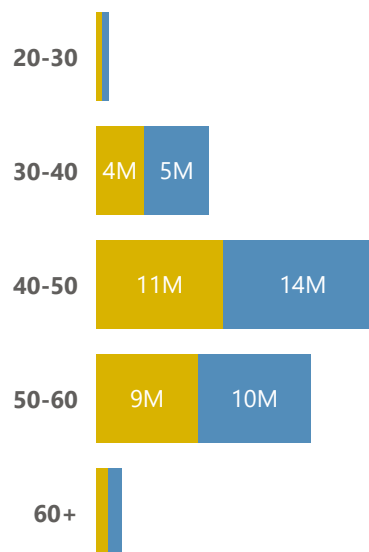
CSS

3.2

Revenue by Week



Revenue by Age Group



Q4

Q3

Q2

Q1

Week_Start_Date

All

M

347M

F

229M

Swipe

Online

Chip

Silver

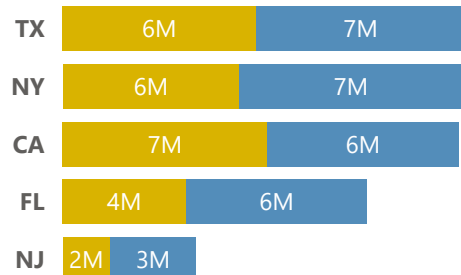
Blue

Gold

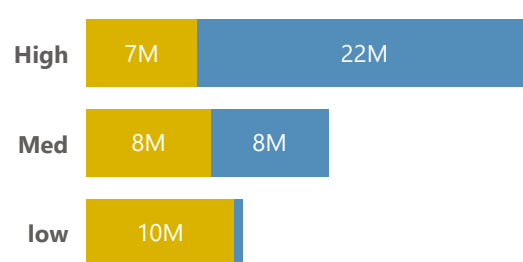
Platinum

Customer_Job	Sum of Revenue	Sum of Income	Sum of Interest_Earned
Blue-collar	6904279	72262158	952801
Businessman	17387832	186959919	2539390
Govt	8111701	88773989	1160016
Selfemployeed	8261758	75313288	1119742
White-collar	10114656	103930055	1441074
Total	50780226	527239409	7213023

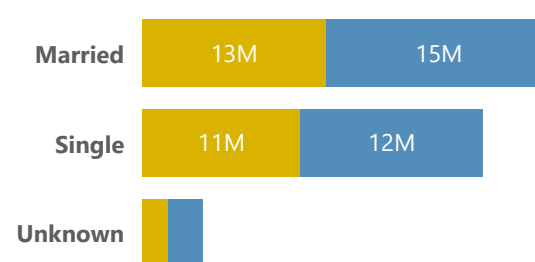
Revenue by Top 5 States



Revenue by Income Group



Revenue by Marital Status



Revenue by Education

