

Selected sources /

50_Startups.csv

Search

Navigation paths

50_Startups.csv

R&D Spend

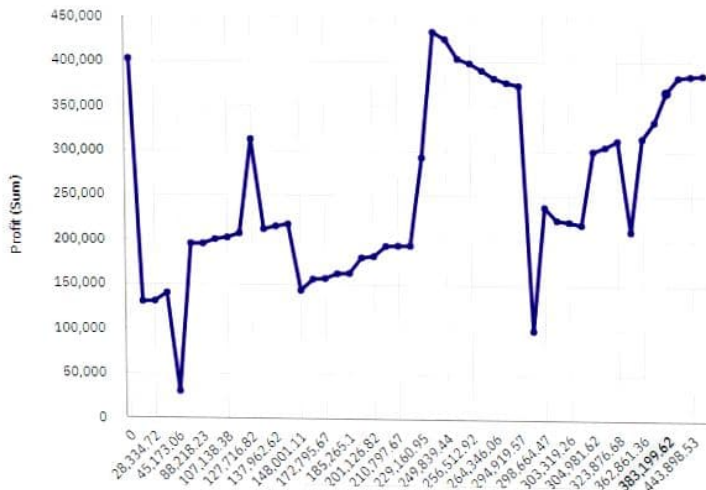
Administration

Marketing Spend

State

Profit

Profit by Marketing Spend



383,199.62

Profit:

365,803.98

x-axis*

Required field

Marketing Spend

Click or drag data here

Color

Click or drag data here

y-axis*

Required field

Profit

Click or drag data here

Repeat (column)

Click or drag data here

Repeat (row)

Click or drag data here

Edit

Analytics

Filters

Fields

Properties

Selected sources /

50_Startups.csv

Search

Navigation paths

50_Startups.csv

R&D Spend

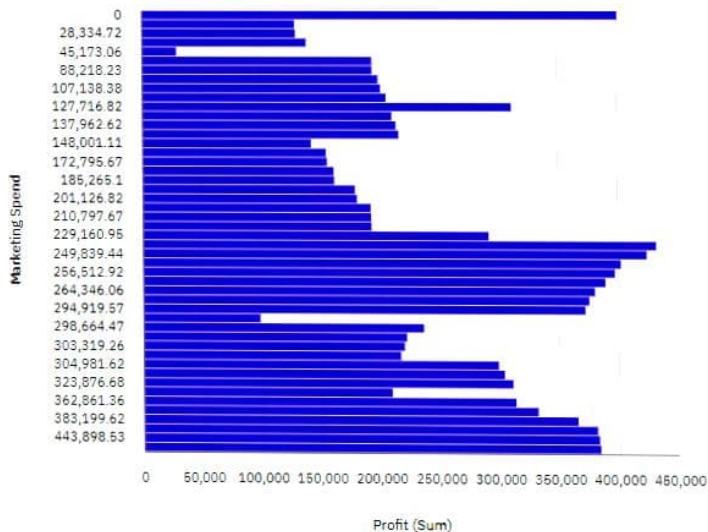
Administration

Marketing Spend

State

Profit

Profit by Marketing Spend



Click or drag data here

Length*

Required field

Profit

Click or drag data here

y-start

Click or drag data here

Target

Click or drag data here

Color

Click or drag data here

Repeat (column)

Click or drag data here

Selected sources /

50_Startups.csv

+ :

Search

Navigation paths

+

50_Startups.csv

R&D Spend

Administration

Marketing Spend

State

Profit

Profit for Marketing Spend and Administration

Profit	0	1,903.93	28,334.72	35,534.17
51,283.14	(no value)	(no value)	(no value)	(no value)
51,743.15	71,346.82	(no value)	(no value)	(no value)
65,947.93	(no value)	(no value)	(no value)	(no value)
82,982.09	(no value)	(no value)	(no value)	(no value)
84,710.77	(no value)	(no value)	(no value)	(no value)
85,047.44	(no value)	(no value)	(no value)	(no value)
91,391.77	(no value)	(no value)	(no value)	(no value)
91,790.61	(no value)	(no value)	(no value)	(no value)
96,189.63	(no value)	(no value)	(no value)	(no value)
99,281.34	(no value)	(no value)	(no value)	(no value)
99,814.71	(no value)	(no value)	(no value)	(no value)
101,145.55	(no value)	(no value)	(no value)	(no value)
103,057.49	(no value)	(no value)	(no value)	(no value)

Columns

Marketing Spend

Click or drag data here

Rows

Administration

Click or drag data here

Values*

Required

Profit

Click or drag data here

Local filters

Click or drag data here



Analytics

Filters

Fields

Properties

Selected sources /

50_Startups.csv



Search

Navigation paths

50_Startups.csv

R&D Spend

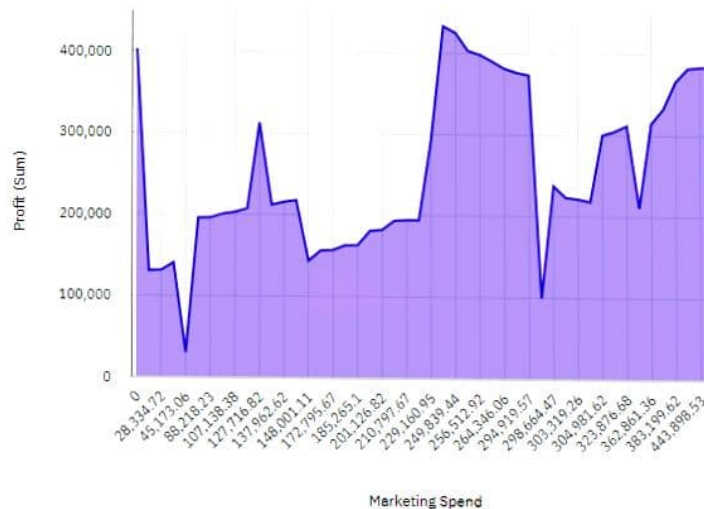
Administration

Marketing Spend

State

Profit

Profit by Marketing Spend



Click or drag data here

y-axis*

Required field

Profit

Click or drag data here

Repeat (column)

Click or drag data here

Repeat (row)

Click or drag data here

Tooltip

Click or drag data here

Local filters

Click or drag data here