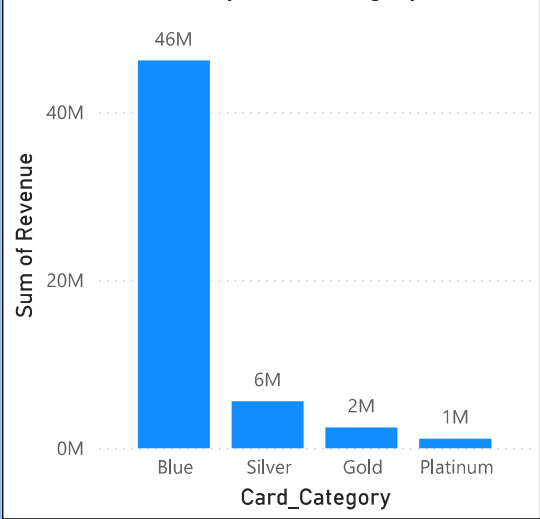


Sum of Revenue by Card_Category

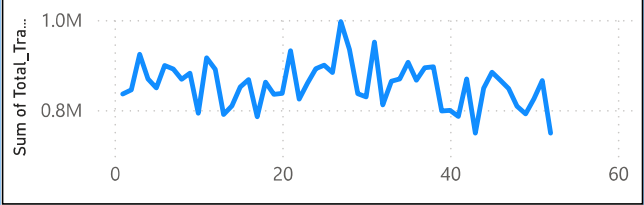


week_num2	Previous_Week_Revenue	Curent_Week_Revenue	WOW_Revenue
52	1070439	933134	-12.8%
51	1026549	1070439	4.3%
50	980152	1026549	4.7%
49	1008777	980152	-2.8%
48	1047120	1008777	-3.7%
47	1078915	1047120	-2.9%
46	1004027	1078915	7.5%

Delinquent_Acc	%GT Count of Delinquent_Acc
0	93.93%
1	6.07%
Total	100.00%

Activation_30_Days	%GT Count of Activation_30_Days
0	42.53%
1	57.47%
Total	100.00%

Sum of Total_Trans_Amt by week_num2




Delinquent_Acc	Blue-collar	Businessman	Govt	Retirees	Selfemployed	White-collar	Total
0	14.76%	17.81%	13.97%	9.15%	23.82%	14.41%	93.93%
1	0.86%	1.00%	1.12%	0.60%	1.65%	0.84%	6.07%
Total	15.62%	18.81%	15.09%	9.75%	25.47%	15.26%	100.00%

Credit Card Transactions Report

Revenue	Transactions	Interest-Tran.	Tran.-Count
55M	45M	8M	656K

Card_Category	Sum of Revenue	Sum of Total_Trans_Amt	Sum of Interest_Earned
Blue	46139398	36957875	6495888
Gold	2454072	2024078	373784
Platinum	1135608	953314	161629
Silver	5586332	4586746	812081
Total	55315410	44522013	7843382

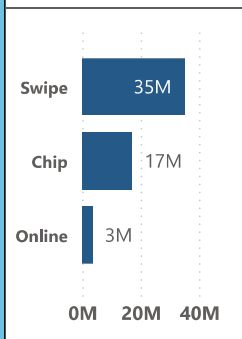


Week_Start_Date

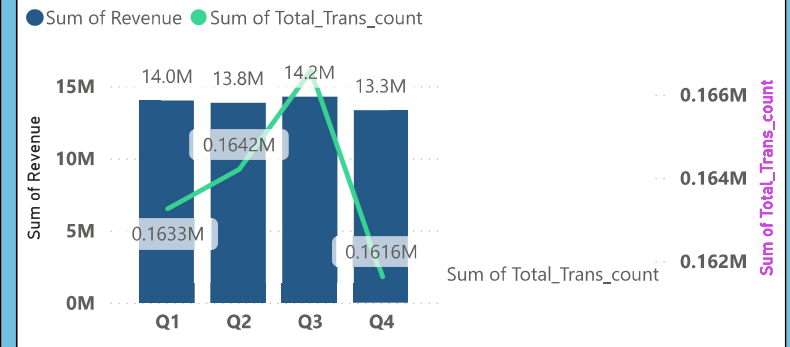
All

F M

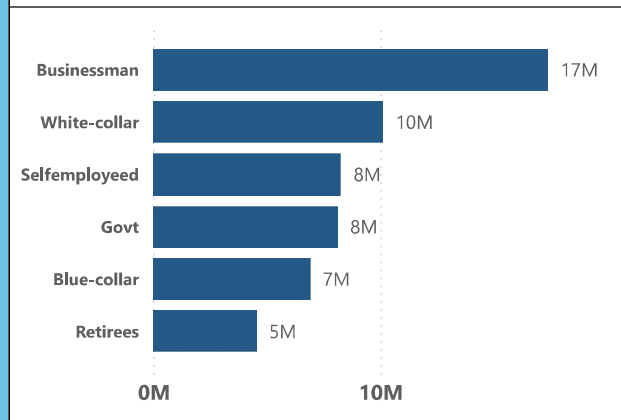
Revenue by Cards Chips



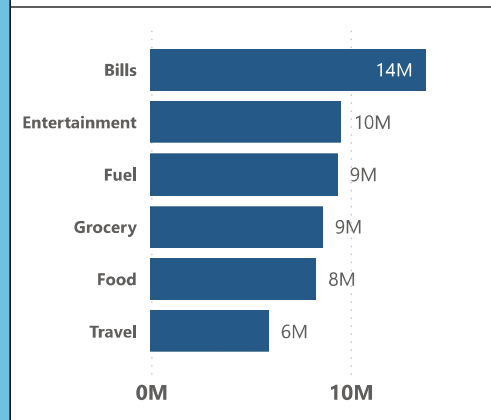
Sum of Revenue and Sum of Total_Trans_Vol by Qtr



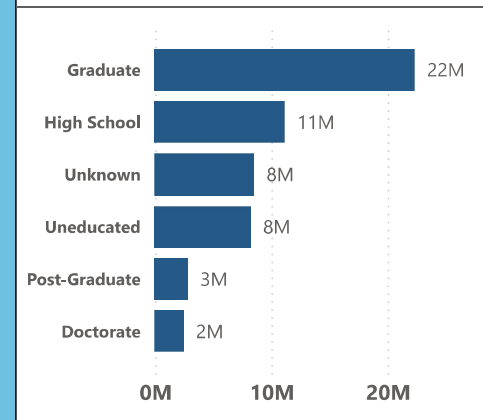
Revenue By Jobs



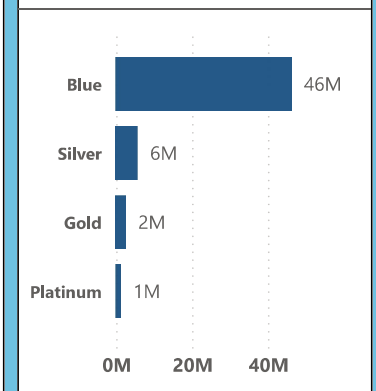
Revenue by Expenditure Type



Revenue Expenditure On Education



Revenue by Cards Categories



Credit Card Customers Report

Q4

Q3

Q2

Q1

Week_Start_Date

All

Revenue

Interest-Tran.

Income

CSS

55M

8M

576M

3.19

Silver

Blue

Gold

Platinum

Swipe

Online

Chip

Sum of Revenue by Gender

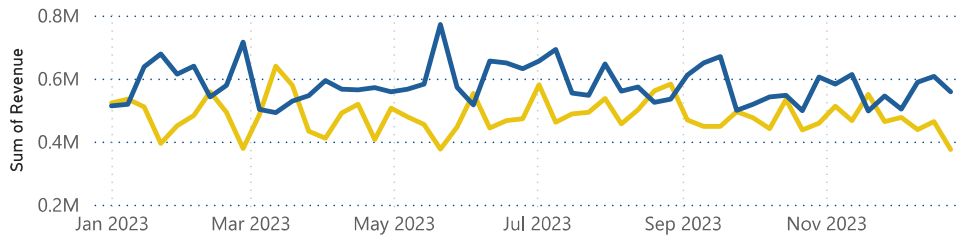
M

30M

F

25M

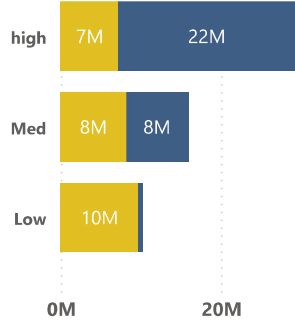
Revenue by Week



Customer_Job	Sum of Revenue	Sum of Interest_Earned	Sum of Income
Retirees	4535184	630359	48675030
Blue-collar	6904279	952801	72262158
Govt	8111701	1160016	88773989
Selfemployeed	8261758	1119742	75313288
Total	55315410	7843382	575914439

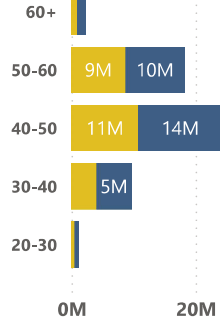
Revenue By Income

Gen... ● F ● M



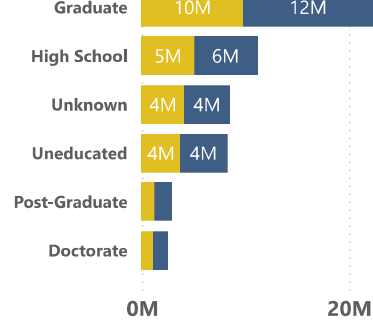
Revenue By Age Group

Ge... ● F ● M



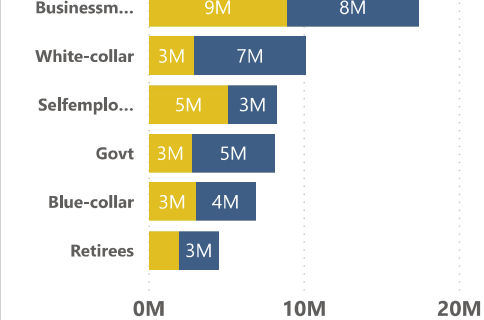
Revenue By Educational

Gender ● F ● M



Revenue By Job

Gender ● F ● M



Revenue of Top 5 States

Ge... ● F ● M

