



## TREND AND KPIs

10.89K

registered users

2M

Bikes rented

MOST FAVOURABLE  
SEASON  
**FALL**

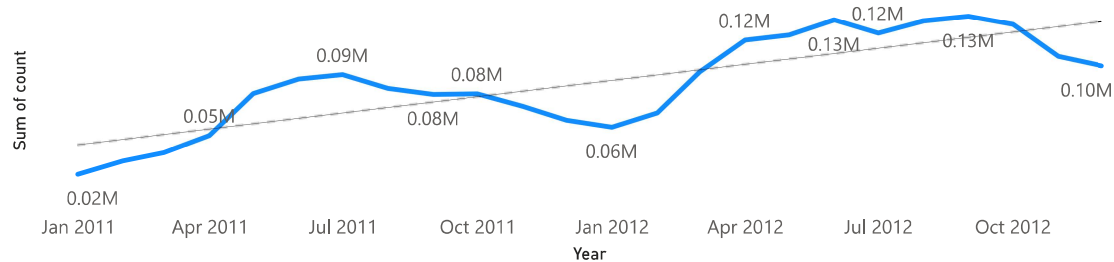
68.60

rides booked on working day(%)

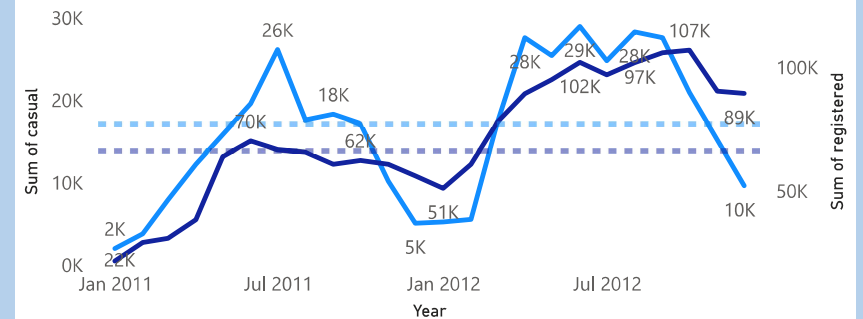
31.40

rides booked on non-working days(%)

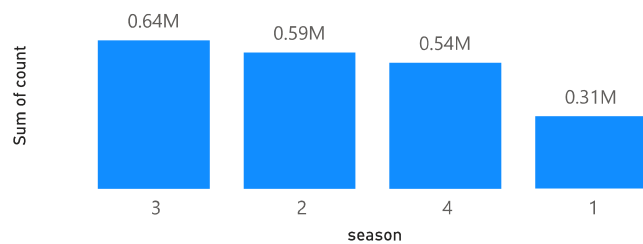
Trend : there is dip in the number of rides booked compared to last quarter. But trend line is positive



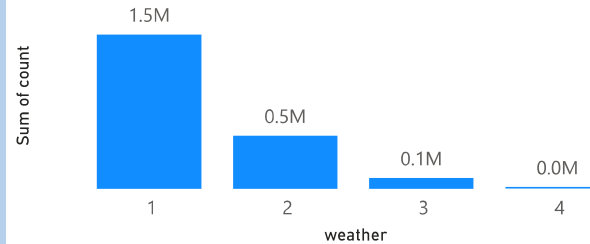
registered users have increased



season wise trend: There is difference in number of rides booked in different seasons



weather wise trend: weather has effect on number of rides booked



As humidity increases number of rides booked decreases there is a negative correlation

