


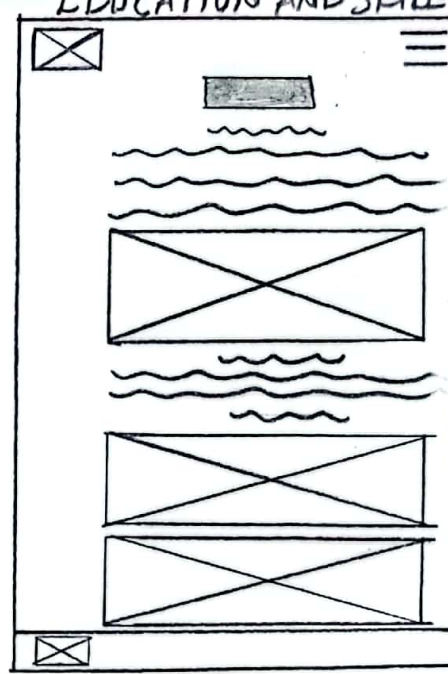


MOBILE
PORTRAIT



Education and Skill

A hand-drawn form for the 'Education and Skill' section. It features a header box with an 'X' icon. Below the header, there is a row of six small rectangular boxes. To the left of these boxes, there is a shaded rectangular box, followed by three wavy lines. Below the wavy lines, there is a large rectangular box with an 'X' icon. To the right of the large box, there are three wavy lines, followed by two more rectangular boxes with 'X' icons. At the bottom left, there is a small box with an 'X' icon.

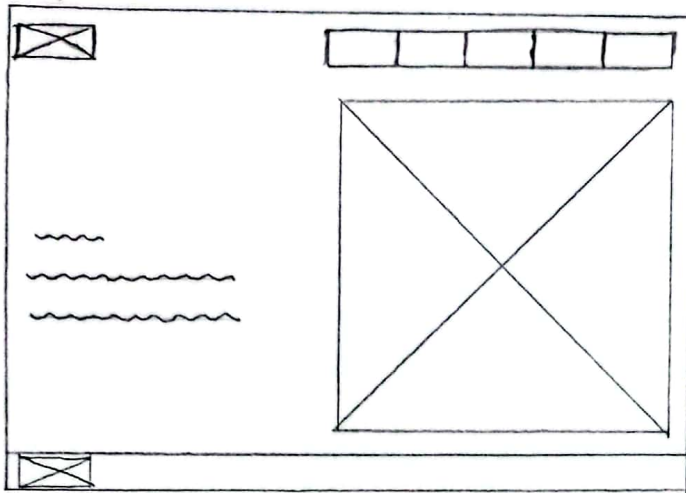
FOR MOBILE
LANDSCAPE

Contact ME

A hand-drawn form for the 'Contact ME' section. It features a header box with an 'X' icon. Below the header, there is a row of six small rectangular boxes. To the left of these boxes, there is a shaded rectangular box, followed by a wavy line. Below the wavy line, there are three small rectangular boxes with 'X' icons. Below these, there is a rectangular box containing the letter 'B'. To the right of the 'B' box, there are three horizontal rectangular boxes, followed by a large rectangular box. At the bottom left, there is a small box with an 'X' icon.

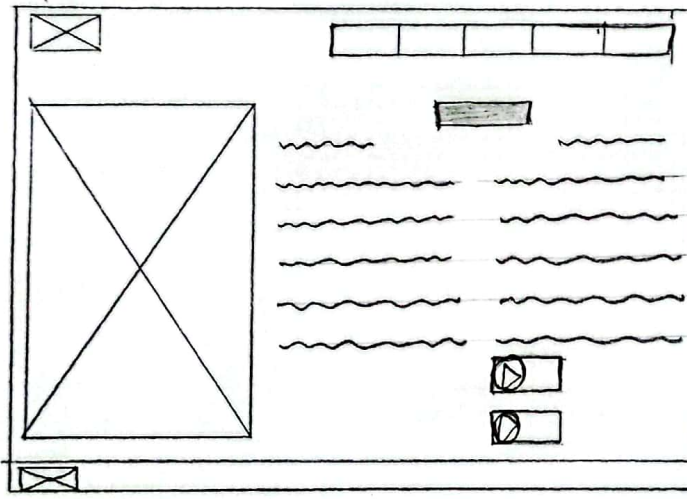
Education and Skill

HOME

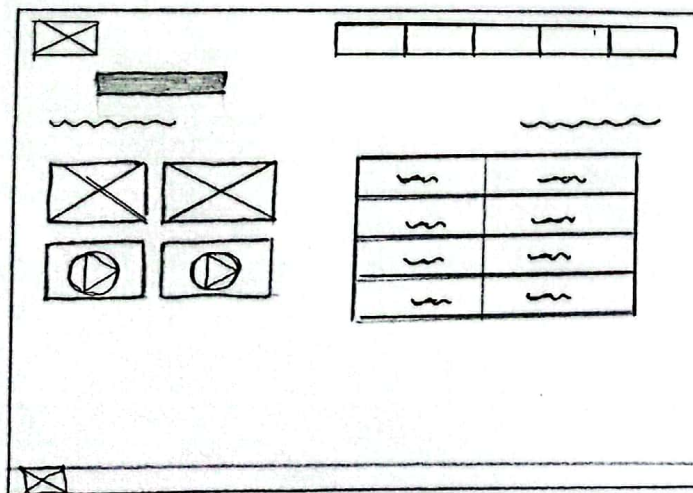


FOR MOBILE
LANDSCAPE

ABOUT ME



Experience



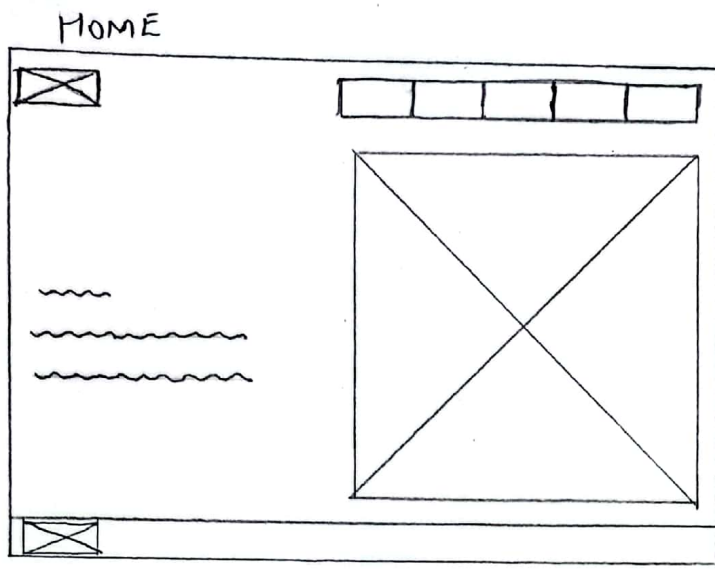
Education and Skill

FOR TABLET

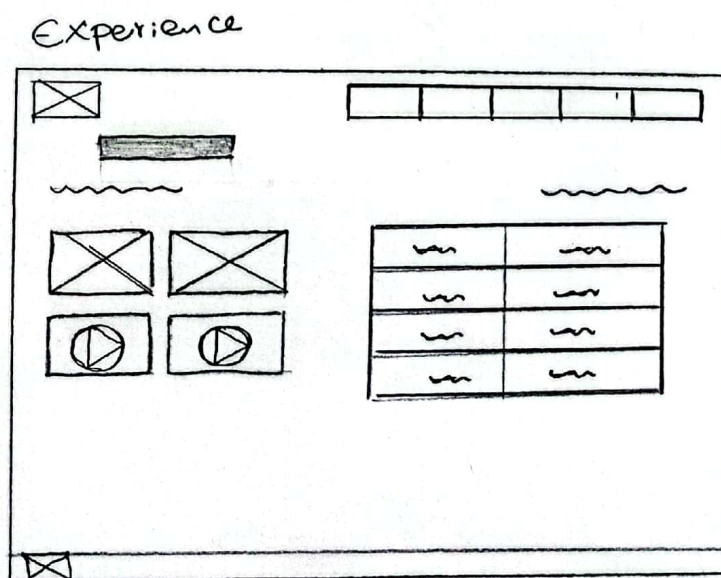

<input type="checkbox"/>	<table border="1"><tr><td></td><td></td><td></td><td></td><td></td><td></td></tr></table>						
<div></div>							
~~~~~	~~~~~						
~~~~~	~~~~~						
~~~~~	<input type="checkbox"/>						
<input type="checkbox"/>	<input type="checkbox"/>						
<input type="checkbox"/>							

## Contact Me

<input type="checkbox"/>	<table border="1"><tr><td></td><td></td><td></td><td></td><td></td><td></td></tr></table>						
<div></div>							
<input type="checkbox"/> ~~~~~	<table border="1"><tr><td></td></tr></table>						
<input type="checkbox"/>	<table border="1"><tr><td></td></tr></table>						
<input type="checkbox"/> <input type="checkbox"/> <input type="checkbox"/>	<table border="1"><tr><td></td></tr></table>						
<table border="1"><tr><td>B</td></tr></table>	B						
B							
<input type="checkbox"/>							



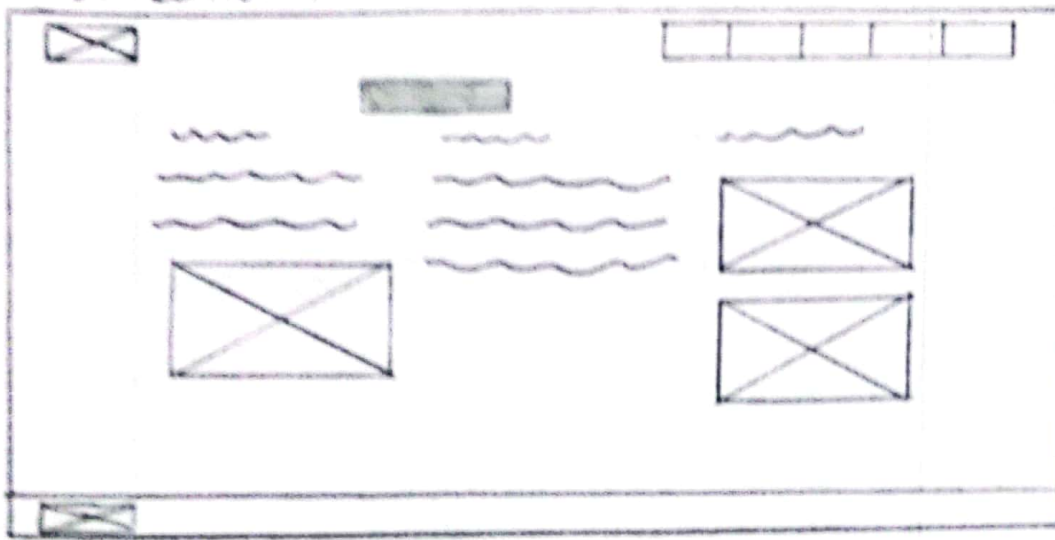
FOR TABLET



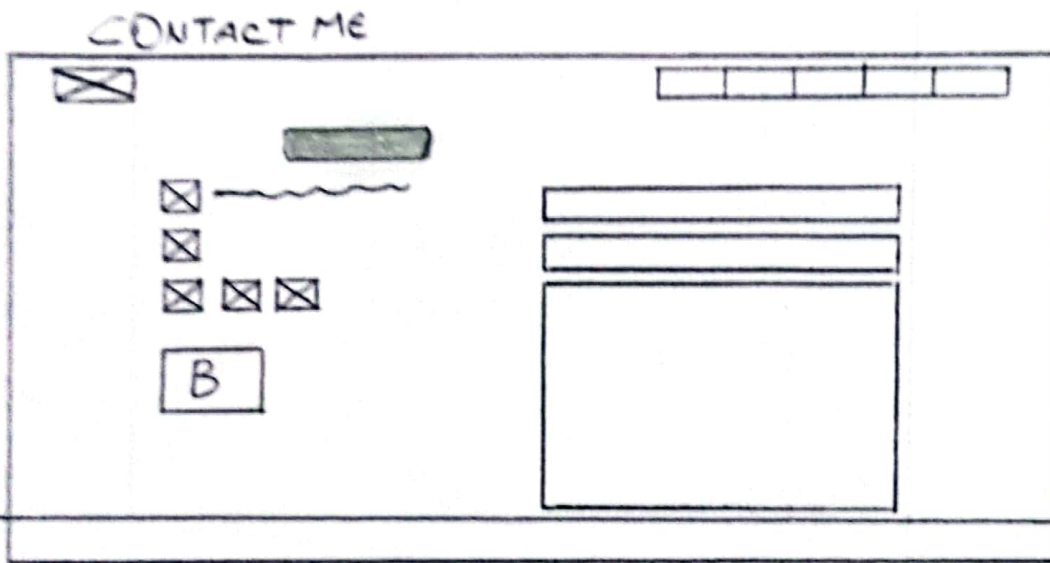


Hand-drawn diagram of a room layout. The room is rectangular with a door on the left wall. The left wall has a door and a window. The right wall has a window. The top wall has a window. The bottom wall has a window. The room is divided into two main areas by a vertical line. The left area contains a door, a window, and a small table. The right area contains a large rectangular area, possibly a bed or a large table, and a small table. The diagram is labeled with 'B' in a box on the left wall.

DESKTOP



DESKTOP



# SITE DIAGRAM

